



NATIONAL QUALITY **ASSURANCE STANDARDS**

FOR Public Health Facilities 2018



Government of India





NATIONAL QUALITY ASSURANCE STANDARDS

FOR Public Health Facilities

2018



Ministry of Health and Family Welfare
Government of India



Accredited by International Society for Quality in Healthcare (ISQua)

© 2018, National Health Mission, Ministry of Health & family Welfare, Government of India

Reproduction of any excerpts from this document does not require permission from the publisher so long as it is verbatim, is meant for free distribution and the source is acknowledged



ISBN 978-93-82655-01-5

Ministry of Health & Family Welfare Government of India Nirman Bhavan, New Delhi, India

Designed by: Macro Graphics Pvt. Ltd.

2 Dr. Rakesh Kumar 3 Mr Manoj Jhalani 4 Dr. Himanshu Bhushan 5 DC (MH), MoHFW 5 Dr. Manisha Malhotra 6 Dr. Dinesh Baswal 6 Dr. Olinesh Baswal 7 Dr. S.K. Sikdar 7 Dr. S.K. Sikdar 8 Dr. (MH), MoHFW 9 Dr. Poonam Varma Shivkumar 9 Dr. R. Rajendran 10 Dr. R. Rajendran 11 Dr. Arvind Mathur 12 Dr. Dinesh Agarwal 13 Dr. Pavitra Mohan 14 Dr. Arvind Mathur 15 Dr. Somesh Kumar 16 Dr. Neerja Bhatla 17 Dr. Somesh Kumar 18 Dr. Somesh Kumar 19 Dr. Somesh Kumar 19 Dr. Somesh Kumar 19 Dr. Somesh Kumar 10 Dr. Neerja Bhatla 10 Dr. Neerja Bhatla 11 Dr. Arvind Mathur 12 Dr. Dinesh Agarwal 13 Dr. Pavitra Mohan 14 Dr. Somesh Kumar 15 Dr. Somesh Kumar 16 Dr. Somesh Kumar 17 Dr. Somesh Kumar 18 Dr. Somesh Kumar 19 Dr. Somesh Kumar 19 Dr. Somesh Kumar 19 Dr. Sridhar R.P. 10 Dr. Rayanal 11 Dr. Arvindar Mishra 12 Dr. Rayanal 13 Dr. Rayanal 14 Dr. Arvindar Mishra 15 Dr. Rayanal 16 Dr. Somesh Kumar 17 Dr. Ritu Agrawal 18 Dr. Rayanal 19 Dr. Sridhar R.P. 20 Dr. Pushkar Kumar 21 Mr. Nikhil Herur 22 Dr. Rajeev Agarwal 23 Dr. Rayinder Kaur 24 Dr. Rayinder Kaur 25 Dr. Rayinder Kaur 26 Sonultant MH, MoHFW 27 Dr. Renu Srivastava 28 Dr. Rayinder Kaur 29 Dr. Rayinder Kaur 29 Dr. Renu Srivastava 20 Dr. Rayinder Kaur 20 Dr. Renu Srivastava 21 Mr. Jori Verma 22 Dr. Rayinder Kaur 24 Dr. Renu Srivastava 25 Dr. Anil Kashyap 26 Consultant NRHM, MoHFW 27 Dr. Renu Srivastava 27 Ms. Jyoti Verma 28 Dr. Rayinder Kaur 29 Ms. Priyanka Mukherjee 20 Dr. N Srivastava 30 Dr. Rayinder Kaur 30 Dr. Rayinder Kaur 40 Dr. Senior Consultant NRHM, MoHFW 41 Dr. T Sundararaman 41 Dr. T Sundararaman 42 Dr. N Srivastava 40 Advisor (PHA Div.), NHSRC 50 Dr. Nikhil Prakash 50 Dr. Deepika Sharma 60 Dr. Deepika Sharma 60 Dr. Consultant NHSRC (QI Div)	1	Ms. Anuradha Gupta	AS&MD (NRHM), MoHFW
4 Dr. Himanshu Bhushan DC (I/c MH), MoHFW 5 Dr. Manisha Malhotra DC (MH), MoHFW 6 Dr. Dinesh Baswal DC (MH), MoHFW 7 Dr. S.K. Sikdar DC (I/c FP), MoHFW 8 Dr. P.K. Prabhakar DC (LI/c FP), MoHFW 9 Dr. Poonam Varma Shivkumar Prof. of OBGY, MGIMS, Wardha 10 Dr. R. Rajendran State Nodal Officer, Anaesthesia, Tamil Nadu 11 Dr. Arvind Mathur WHO, SEARO 12 Dr. Dinesh Agarwal UNFPA 13 Dr. Pavitra Mohan UNICEF 14 Dr. Neerja Bhatla Prof of OBGY, AIIMS, New Delhi 15 Dr. Somesh Kumar Jhpiego 16 Dr. Archana Mishra DD (MH), GoMP 17 Dr. Ritu Agrawal UNICEF 18 Dr. Aparajita Gogoi CEDPA, India 19 Dr. Sridhar R.P. State Health Consultant (MCH), Gujarat 20 Dr. Pushkar Kumar Lead Consultant, MH, MoHFW 21 Mr. Nikhil Herur Consultant MH, MoHFW 22 Dr. Rajeev Agarwal Sr. Mg. Consultant, MH, MoHFW 23 Dr. Ravinder Kaur Senior Consultant, MH, MoHFW 24 Dr. Renu Srivastava SNCU Co-ordinator, CH, MoHFW 25 Dr. Anil Kashyap Consultant NRHM, MoHFW 26 S. Chandrashekhar JD(QA & IEC, KHSDRP, Karnataka 27 Ms. Jyoti Verma DD & Nodal Officer, QA, Govt. of Bihar 28 Ms. Laura Barnitz CEDPA, India 29 Ms. Priyanka Mukherjee CEDPA, India 20 Dr. P Srivastava Advisor – QI, NHSRC 20 Dr. J N Srivastava Advisor – QI, NHSRC 21 Dr. J N Srivastava Advisor – QI, NHSRC 22 Dr. J N Srivastava Advisor – QI, NHSRC 23 Dr. P. Padmanaban Advisor (PHA Div.), NHSRC 3 Dr. P. Padmanaban Advisor (PHA Div.), NHSRC 4 Mr. Prasanth K.S. Sr. Consultant NHSRC (QI Div)	2	Dr. Rakesh Kumar	JS, RCH, MoHFW
5 Dr. Manisha Malhotra DC (MH), MoHFW 6 Dr. Dinesh Baswal DC (MH), MoHFW 7 Dr. S.K. Sikdar DC (1/c FP), MoHFW 8 Dr. P.K. Prabhakar DC (CH), MoHFW 9 Dr. Poonam Varma Shivkumar Prof. of OBGY, MGIMS, Wardha 10 Dr. R. Rajendran State Nodal Officer, Anaesthesia, Tamil Nadu 11 Dr. Arvind Mathur WHO, SEARO 12 Dr. Dinesh Agarwal UNFPA 13 Dr. Pavitra Mohan UNICEF 14 Dr. Neerja Bhatla Prof of OBGY, AIIMS, New Delhi 15 Dr. Somesh Kumar Jhpiego 16 Dr. Archana Mishra DD (MH), GoMP 17 Dr. Ritu Agrawal UNICEF 18 Dr. Aparajita Gogoi CEDPA, India 19 Dr. Sridhar R.P. State Health Consultant (MCH), Gujarat 20 Dr. Pushkar Kumar Lead Consultant, MH, MoHFW 21 Dr. Rajeev Agarwal Sr. Mgt. Consultant, MH, MoHFW 22 Dr. Rajeev Agarwal Sr. Mgt. Consultant, MH, MoHFW 23 Dr. Ravinder Kaur Senior Consultant, MH, MoHFW 24 Dr. Renu Srivastava SNCU Co-ordinator, CH, MoHFW 25 Dr. Anil Kashyap Consultant NRIM, MoHFW 26 S. Chandrashekhar JD(QA & IEC, KHSDRP, Karnataka 27 Ms. Jyoti Verma DD & Nodal Officer, QA, Govt. of Bihar 28 Ms. Laura Barnitz CEDPA, India 29 Ms. Priyanka Mukherjee CEDPA, India 3 Dr. P. Padmanaban Advisor – QI, NHSRC 4 Mr. Prasanth K.S. Sr. Consultant NHSRC (QI Div)	3	Mr Manoj Jhalani	JS, Policy, MoHFW
6 Dr. Dinesh Baswal DC (MH), MoHFW 7 Dr. S.K. Sikdar DC (1/c FP), MoHFW 8 Dr. P.K. Prabhakar DC (CH), MoHFW 9 Dr. Poonam Varma Shivkumar Prof. of OBGY, MGIMS, Wardha 10 Dr. R. Rajendran State Nodal Officer, Anaesthesia, Tamil Nadu 11 Dr. Arvind Mathur WHO, SEARO 12 Dr. Dinesh Agarwal UNFPA 13 Dr. Pavitra Mohan UNICEF 14 Dr. Neerja Bhatla Prof of OBGY, AllMS, New Delhi 15 Dr. Somesh Kumar Jhpiego 16 Dr. Archana Mishra DD (MH), GoMP 17 Dr. Ritu Agrawal UNICEF 18 Dr. Aparajita Gogoi CEDPA, India 19 Dr. Sridhar R.P. State Health Consultant (MCH), Gujarat 20 Dr. Pushkar Kumar Lead Consultant, MH, MoHFW 21 Mr. Nikhil Herur Consultant MH, MoHFW 22 Dr. Rajeev Agarwal Sr. Mgt. Consultant, MH, MoHFW 23 Dr. Ravinder Kaur Senior Consultant, MH, MoHFW 24 Dr. Renu Srivastava SNCU Co-ordinator, CH, MoHFW 25 Dr. Anil Kashyap Consultant NRHM, MoHFW 26 S. Chandrashekhar JD(QA & IEC, KHSDRP, Karnataka 27 Ms. Jyoti Verma DD & Nodal Officer, QA, Govt. of Bihar 28 Ms. Laura Barnitz CEDPA, India 29 Ms. Priyanka Mukherjee CEDPA, India 3 Dr. P. Padmanaban Advisor – QI, NHSRC 4 Mr. Prasanth K.S. Sr. Consultant NHSRC (QI Div)	4	Dr. Himanshu Bhushan	DC (I/c MH), MoHFW
7 Dr. S.K. Sikdar DC (I/c FP), MoHFW 8 Dr. P.K. Prabhakar DC (CH), MoHFW 9 Dr. Poonam Varma Shivkumar Prof. of OBGY, MGIMS, Wardha 10 Dr. R. Rajendran State Nodal Officer, Anaesthesia, Tamil Nadu 11 Dr. Arvind Mathur WHO, SEARO 12 Dr. Dinesh Agarwal UNFPA 13 Dr. Pavitra Mohan UNICEF 14 Dr. Neerja Bhatla Prof of OBGY, AllMS, New Delhi 15 Dr. Somesh Kumar Jhpiego 16 Dr. Archana Mishra DD (MH), GoMP 17 Dr. Ritu Agrawal UNICEF 18 Dr. Aparajita Gogoi CEDPA, India 19 Dr. Sridhar R.P. State Health Consultant (MCH), Gujarat 20 Dr. Pushkar Kumar Lead Consultant, MH, MoHFW 21 Mr. Nikhil Herur Consultant MH, MoHFW 22 Dr. Rajeev Agarwal Sr. Mgt. Consultant, MH, MoHFW 23 Dr. Ravinder Kaur Senior Consultant, MH, MoHFW 24 Dr. Renu Srivastava SNCU Co-ordinator, CH, MoHFW 25 Dr. Anil Kashyap Consultant NRHM, MoHFW 26 S. Chandrashekhar JD(QA & IEC, KHSDP, Karnataka 27 Ms. Jyoti Verma DD & Nodal Officer, QA, Govt. of Bihar 28 Ms. Laura Barnitz CEDPA, India 29 Ms. Priyanka Mukherjee CEDPA, India 20 Dr. J N Srivastava Advisor – QI, NHSRC 3 Dr. P. Padmanaban Advisor (PHA Div.), NHSRC 4 Mr. Prasanth K.S. Sr. Consultant (PHA Div.), NHSRC 5 Dr. Nikhil Prakash Consultant NHSRC (QI Div)	5	Dr. Manisha Malhotra	DC (MH), MoHFW
8 Dr. P.K. Prabhakar DC (CH), MoHFW 9 Dr. Poonam Varma Shivkumar Prof. of OBGY, MGIMS, Wardha 10 Dr. R. Rajendran State Nodal Officer, Anaesthesia, Tamil Nadu 11 Dr. Arvind Mathur WHO, SEARO 12 Dr. Dinesh Agarwal UNFPA 13 Dr. Pavitra Mohan UNICEF 14 Dr. Neerja Bhatla Prof of OBGY, AllMS, New Delhi 15 Dr. Somesh Kumar Jhpiego 16 Dr. Archana Mishra DD (MH), GoMP 17 Dr. Ritu Agrawal UNICEF 18 Dr. Aparajita Gogoi CEDPA, India 19 Dr. Sridhar R.P. State Health Consultant (MCH), Gujarat 20 Dr. Pushkar Kumar Lead Consultant, MH, MoHFW 21 Mr. Nikhil Herur Consultant MH, MoHFW 22 Dr. Rajeev Agarwal Sr. Mgt. Consultant, MH, MoHFW 23 Dr. Ravinder Kaur Senior Consultant, MH, MoHFW 24 Dr. Renu Srivastava SNCU Co-ordinator, CH, MoHFW 25 Dr. Anil Kashyap Consultant NRHM, MoHFW 26 S. Chandrashekhar JD(QA & IEC, KHSDRP, Karnataka 27 Ms. Jyoti Verma DD & Nodal Officer, QA, Govt. of Bihar 28 Ms. Laura Barnitz CEDPA, India 29 Ms. Priyanka Mukherjee CEDPA, India 20 Dr. J N Srivastava Advisor – QI, NHSRC 3 Dr. P. Padmanaban Advisor (PHA Div.), NHSRC 4 Mr. Prasanth K.S. Sr. Consultant (PHA Div.), NHSRC 5 Dr. Nikhil Prakash Consultant NHSRC (QI Div)	6	Dr. Dinesh Baswal	DC (MH), MoHFW
9 Dr. Poonam Varma Shivkumar Prof. of OBGY, MGIMS, Wardha 10 Dr. R. Rajendran State Nodal Officer, Anaesthesia, Tamil Nadu 11 Dr. Arvind Mathur WHO, SEARO 12 Dr. Dinesh Agarwal UNFPA 13 Dr. Pavitra Mohan UNICEF 14 Dr. Neerja Bhatla Prof of OBGY, AIIMS, New Delhi 15 Dr. Somesh Kumar Jhpiego 16 Dr. Archana Mishra DD (MH), GoMP 17 Dr. Ritu Agrawal UNICEF 18 Dr. Aparajita Gogoi CEDPA, India 19 Dr. Sridhar R.P. State Health Consultant (MCH), Gujarat 20 Dr. Pushkar Kumar Lead Consultant, MH, MoHFW 21 Mr. Nikhil Herur Consultant MH, MoHFW 22 Dr. Rajeev Agarwal Sr. Mgt. Consultant, MH, MoHFW 23 Dr. Ravinder Kaur Senior Consultant, MH, MoHFW 24 Dr. Renu Srivastava SNCU Co-ordinator, CH, MoHFW 25 Dr. Anil Kashyap Consultant NRHM, MoHFW 26 S. Chandrashekhar JD(QA & IEC, KHSDRP, Karnataka 27 Ms. Jyoti Verma DD & Nodal Officer, QA, Govt. of Bihar 28 Ms. Laura Barnitz CEDPA, India 29 Ms. Priyanka Mukherjee CEDPA, India 20 Dr. J N Srivastava Advisor – QI, NHSRC 21 Dr. J N Srivastava Advisor – QI, NHSRC 22 Dr. P. Padmanaban Advisor (PHA Div.), NHSRC 23 Dr. Nikhil Prakash Consultant NHSRC (QI Div)	7	Dr. S.K. Sikdar	DC (I/c FP), MoHFW
10 Dr. R. Rajendran State Nodal Officer, Anaesthesia, Tamil Nadu 11 Dr. Arvind Mathur WHO, SEARO 12 Dr. Dinesh Agarwal UNFPA 13 Dr. Pavitra Mohan UNICEF 14 Dr. Neerja Bhatla Prof of OBGY, AIIMS, New Delhi 15 Dr. Somesh Kumar Jhpiego 16 Dr. Archana Mishra DD (MH), GoMP 17 Dr. Ritu Agrawal UNICEF 18 Dr. Aparajita Gogoi CEDPA, India 19 Dr. Sridhar R.P. State Health Consultant (MCH), Gujarat 20 Dr. Pushkar Kumar Lead Consultant, MH, MoHFW 21 Mr. Nikhil Herur Consultant MH, MoHFW 22 Dr. Rajeev Agarwal Sr. Mgt. Consultant, MH, MoHFW 23 Dr. Ravinder Kaur Senior Consultant, MH, MoHFW 24 Dr. Renu Srivastava SNCU Co-ordinator, CH, MoHFW 25 Dr. Anil Kashyap Consultant NHM, MoHFW 26 S. Chandrashekhar JD(QA & IEC, KHSDRP, Karnataka 27 Ms. Jyoti Verma DD & Nodal Officer, QA, Govt. of Bihar 28 Ms. Laura Barnitz CEDPA, India 29 Ms. Priyanka Mukherjee CEDPA, India 20 Dr. J N Srivastava Advisor - QI, NHSRC 3 Dr. P. Padmanaban Advisor (PHA Div.), NHSRC 4 Mr. Prasanth K.S. Sr. Consultant NHSRC (QI Div)	8	Dr. P.K. Prabhakar	DC (CH), MoHFW
11 Dr. Arvind Mathur WHO, SEARO 12 Dr. Dinesh Agarwal UNFPA 13 Dr. Pavitra Mohan UNICEF 14 Dr. Neerja Bhatla Prof of OBGY, AllMS, New Delhi 15 Dr. Somesh Kumar Jhpiego 16 Dr. Archana Mishra DD (MH), GoMP 17 Dr. Ritu Agrawal UNICEF 18 Dr. Aparajita Gogoi CEDPA, India 19 Dr. Sridhar R.P. State Health Consultant (MCH), Gujarat 20 Dr. Pushkar Kumar Lead Consultant, MH, MoHFW 21 Mr. Nikhil Herur Consultant MH, MoHFW 22 Dr. Rajeev Agarwal Sr. Mgt. Consultant, MH, MoHFW 23 Dr. Ravinder Kaur Senior Consultant, MH, MoHFW 24 Dr. Renu Srivastava SNCU Co-ordinator, CH, MoHFW 25 Dr. Anil Kashyap Consultant NRHM, MoHFW 26 S. Chandrashekhar JD(QA & IEC, KHSDRP, Karnataka 27 Ms. Jyoti Verma DD & Nodal Officer, QA, Govt. of Bihar 28 Ms. Laura Barnitz CEDPA, India 29 Ms. Priyanka Mukherjee CEDPA, India 20 Dr. J N Srivastava Advisor – QI, NHSRC 21 Dr. J N Srivastava Advisor – QI, NHSRC 22 Dr. Padmanaban Advisor (PHA Div.), NHSRC 23 Dr. Nikhil Prakash Consultant NHSRC (QI Div)	9	Dr. Poonam Varma Shivkumar	Prof. of OBGY, MGIMS, Wardha
12 Dr. Dinesh Agarwal 13 Dr. Pavitra Mohan 14 Dr. Neerja Bhatla 15 Dr. Somesh Kumar 16 Dr. Archana Mishra 17 Dr. Ritu Agrawal 18 Dr. Archana Mishra 19 Dr. Sridhar R.P. 20 Dr. Pushkar Kumar 21 Mr. Nikhil Herur 22 Dr. Rajeev Agarwal 23 Dr. Ravinder Kaur 24 Dr. Renu Srivastava 25 Dr. Anil Kashyap 26 S. Chandrashekhar 27 Ms. Jyoti Verma 28 Ms. Laura Barnitz 29 Ms. Priyanka Mukherjee 29 Ms. Priyanka Mukherjee 20 Dr. Aviskar Kumar 21 Mr. Nikhil Herur 22 Dr. Rajeev Agarwal 23 Dr. Ravinder Kaur 24 Dr. Renu Srivastava 25 Dr. Anil Kashyap 26 S. Chandrashekhar 27 Ms. Jyoti Verma 28 Dr. State Health Consultant, MH, MoHFW 29 Ms. Laura Barnitz 20 Dr. Anil Kashyap 21 Ms. Priyanka Mukherjee 22 Dr. T Sundararaman 23 Dr. T Sundararaman 24 Dr. T Sundararaman 25 Dr. J N Srivastava 26 Dr. J N Srivastava 27 Advisor – QI, NHSRC 28 Dr. J N Srivastava 3 Dr. P. Padmanaban 4 Advisor (PHA Div.), NHSRC 4 Mr. Prasanth K.S. 5 Dr. Nikhil Prakash Consultant NHSRC (QI Div)	10	Dr. R. Rajendran	State Nodal Officer, Anaesthesia, Tamil Nadu
13 Dr. Pavitra Mohan 14 Dr. Neerja Bhatla 15 Dr. Somesh Kumar 16 Dr. Archana Mishra 17 Dr. Ritu Agrawal 18 Dr. Aparajita Gogoi 19 Dr. Sridhar R.P. 20 Dr. Pushkar Kumar 21 Mr. Nikhil Herur 22 Dr. Rajeev Agarwal 23 Dr. Ravinder Kaur 24 Dr. Renu Srivastava 25 Dr. Anil Kashyap 26 S. Chandrashekhar 27 Ms. Jyoti Verma 28 Ms. Laura Barnitz 29 Ms. Priyanka Mukherjee EDP, Almiske ED, NHSRC Dr. J N Srivastava Dr. Padmanaban Advisor (PHA Div.), NHSRC Archana Mishra DD. NHSRC Dr. Nikhil Prakash Onsultant Ornosultant, MH, MoHFW Dr. Renu Srivastava DD. & Nodal Officer, QA, Govt. of Bihar CEDPA, India CEDPA, India CEDPA, India Dr. P. Padmanaban Advisor (PHA Div.), NHSRC Afv. Prasanth K.S. Sr. Consultant (PHA Div.), NHSRC Consultant NHSRC (QI Div)	11	Dr. Arvind Mathur	WHO, SEARO
14 Dr. Neerja Bhatla Prof of OBGY, AllMS, New Delhi 15 Dr. Somesh Kumar Jhpiego 16 Dr. Archana Mishra DD (MH), GoMP 17 Dr. Ritu Agrawal UNICEF 18 Dr. Aparajita Gogoi CEDPA, India 19 Dr. Sridhar R.P. State Health Consultant (MCH), Gujarat 20 Dr. Pushkar Kumar Lead Consultant, MH, MoHFW 21 Mr. Nikhil Herur Consultant MH, MoHFW 22 Dr. Rajeev Agarwal Sr. Mgt. Consultant, MH, MoHFW 23 Dr. Ravinder Kaur Senior Consultant, MH, MoHFW 24 Dr. Renu Srivastava SNCU Co-ordinator, CH, MoHFW 25 Dr. Anil Kashyap Consultant NRHM, MoHFW 26 S. Chandrashekhar JD(QA & IEC, KHSDRP, Karnataka 27 Ms. Jyoti Verma DD & Nodal Officer, QA, Govt. of Bihar 28 Ms. Laura Barnitz CEDPA, India 29 Ms. Priyanka Mukherjee CEDPA, India 29 Ms. Priyanka Mukherjee CEDPA, India 20 Dr. J N Srivastava Advisor – QI, NHSRC 3 Dr. P. Padmanaban Advisor (PHA Div.), NHSRC 4 Mr. Prasanth K.S. Sr. Consultant NHSRC (QI Div)	12	Dr. Dinesh Agarwal	UNFPA
15 Dr. Somesh Kumar 16 Dr. Archana Mishra 17 Dr. Ritu Agrawal 18 Dr. Aparajita Gogoi 19 Dr. Sridhar R.P. 20 Dr. Pushkar Kumar 21 Mr. Nikhil Herur 22 Dr. Rajeev Agarwal 23 Dr. Ravinder Kaur 24 Dr. Renu Srivastava 25 Dr. Anil Kashyap 26 S. Chandrashekhar 27 Ms. Jyoti Verma 28 Ms. Laura Barnitz 29 Ms. Priyanka Mukherjee 29 Dr. J N Srivastava 3 Dr. T Sundararaman 4 Advisor – QI, NHSRC 5 Dr. J N Srivastava 5 NCU Consultant, MH, MoHFW CEDPA, India C	13	Dr. Pavitra Mohan	UNICEF
DD (MH), GoMP Dr. Archana Mishra DD (MH), GoMP UNICEF Dr. Ritu Agrawal UNICEF Dr. Aparajita Gogoi CEDPA, India Dr. Sridhar R.P. State Health Consultant (MCH), Gujarat Dr. Pushkar Kumar Lead Consultant, MH, MoHFW Tr. Nikhil Herur Consultant MH, MoHFW Dr. Rajeev Agarwal Sr. Mgt. Consultant, MH, MoHFW Dr. Ravinder Kaur Senior Consultant, MH, MoHFW Dr. Renu Srivastava SNCU Co-ordinator, CH, MoHFW Dr. Anil Kashyap Consultant NRHM, MoHFW S. Chandrashekhar DD & Nodal Officer, QA, Govt. of Bihar Ms. Jyoti Verma DD & Nodal Officer, QA, Govt. of Bihar Ms. Priyanka Mukherjee CEDPA, India Dr. T Sundararaman ED, NHSRC Dr. J N Srivastava Advisor - QI, NHSRC Dr. P. Padmanaban Advisor (PHA Div.), NHSRC Tr. Nikhil Prakash Consultant NHSRC (QI Div)	14	Dr. Neerja Bhatla	Prof of OBGY, AIIMS, New Delhi
17 Dr. Ritu Agrawal 18 Dr. Aparajita Gogoi 19 Dr. Sridhar R.P. 20 Dr. Pushkar Kumar 21 Mr. Nikhil Herur 22 Dr. Rajeev Agarwal 23 Dr. Ravinder Kaur 24 Dr. Renu Srivastava 25 Dr. Anil Kashyap 26 S. Chandrashekhar 27 Ms. Jyoti Verma 28 Ms. Laura Barnitz 29 Ms. Priyanka Mukherjee 29 Dr. T Sundararaman 20 Dr. T Sundararaman 20 Dr. Narivastava 21 Dr. Renu Srivastava 22 Dr. Renu Srivastava 23 Dr. Renu Srivastava 24 Dr. Renu Srivastava 25 Dr. Anil Kashyap 26 S. Chandrashekhar 27 Dr. Anil Kashyap 28 Nodal Officer, QA, Govt. of Bihar 29 Dr. Priyanka Mukherjee 20 Dr. J N Srivastava 30 Dr. P. Padmanaban 31 Dr. T Sundararaman 42 Advisor – QI, NHSRC 33 Dr. P. Padmanaban 43 Advisor (PHA Div.), NHSRC 44 Mr. Prasanth K.S. 55 Consultant NHSRC (QI Div)	15	Dr. Somesh Kumar	Jhpiego
18 Dr. Aparajita Gogoi CEDPA, India 19 Dr. Sridhar R.P. State Health Consultant (MCH), Gujarat 20 Dr. Pushkar Kumar Lead Consultant, MH, MoHFW 21 Mr. Nikhil Herur Consultant MH, MoHFW 22 Dr. Rajeev Agarwal Sr. Mgt. Consultant, MH, MoHFW 23 Dr. Ravinder Kaur Senior Consultant, MH, MoHFW 24 Dr. Renu Srivastava SNCU Co-ordinator, CH, MoHFW 25 Dr. Anil Kashyap Consultant NRHM, MoHFW 26 S. Chandrashekhar JD(QA & IEC, KHSDRP, Karnataka 27 Ms. Jyoti Verma DD & Nodal Officer, QA, Govt. of Bihar 28 Ms. Laura Barnitz CEDPA, India 29 Ms. Priyanka Mukherjee CEDPA, India 1 Dr. T Sundararaman ED, NHSRC 2 Dr. J N Srivastava Advisor – QI, NHSRC 3 Dr. P. Padmanaban Advisor (PHA Div.), NHSRC 4 Mr. Prasanth K.S. Sr. Consultant (PHA Div.), NHSRC 5 Dr. Nikhil Prakash Consultant NHSRC (QI Div)	16	Dr. Archana Mishra	DD (MH), GoMP
19 Dr. Sridhar R.P. State Health Consultant (MCH), Gujarat 20 Dr. Pushkar Kumar Lead Consultant, MH, MoHFW 21 Mr. Nikhil Herur Consultant MH, MoHFW 22 Dr. Rajeev Agarwal Sr. Mgt. Consultant, MH, MoHFW 23 Dr. Ravinder Kaur Senior Consultant, MH, MoHFW 24 Dr. Renu Srivastava SNCU Co-ordinator, CH, MoHFW 25 Dr. Anil Kashyap Consultant NRHM, MoHFW 26 S. Chandrashekhar JD(QA & IEC, KHSDRP, Karnataka 27 Ms. Jyoti Verma DD & Nodal Officer, QA, Govt. of Bihar 28 Ms. Laura Barnitz CEDPA, India 29 Ms. Priyanka Mukherjee CEDPA, India 20 Dr. T Sundararaman ED, NHSRC 21 Dr. J N Srivastava Advisor – QI, NHSRC 22 Dr. J N Srivastava Advisor – QI, NHSRC 23 Dr. P. Padmanaban Advisor (PHA Div.), NHSRC 24 Mr. Prasanth K.S. Sr. Consultant (PHA Div.), NHSRC 25 Dr. Nikhil Prakash Consultant NHSRC (QI Div)	17	Dr. Ritu Agrawal	UNICEF
20 Dr. Pushkar Kumar Lead Consultant, MH, MoHFW 21 Mr. Nikhil Herur Consultant MH, MoHFW 22 Dr. Rajeev Agarwal Sr. Mgt. Consultant, MH, MoHFW 23 Dr. Ravinder Kaur Senior Consultant, MH, MoHFW 24 Dr. Renu Srivastava SNCU Co-ordinator, CH, MoHFW 25 Dr. Anil Kashyap Consultant NRHM, MoHFW 26 S. Chandrashekhar JD(QA & IEC, KHSDRP, Karnataka 27 Ms. Jyoti Verma DD & Nodal Officer, QA, Govt. of Bihar 28 Ms. Laura Barnitz CEDPA, India 29 Ms. Priyanka Mukherjee CEDPA, India TDr. T Sundararaman ED, NHSRC Dr. J N Srivastava Advisor – QI, NHSRC Dr. P. Padmanaban Advisor (PHA Div.), NHSRC Mr. Prasanth K.S. Sr. Consultant NHSRC (QI Div)	18	Dr. Aparajita Gogoi	CEDPA, India
21 Mr. Nikhil Herur Consultant MH, MoHFW 22 Dr. Rajeev Agarwal Sr. Mgt. Consultant, MH, MoHFW 23 Dr. Ravinder Kaur Senior Consultant, MH, MoHFW 24 Dr. Renu Srivastava SNCU Co-ordinator, CH, MoHFW 25 Dr. Anil Kashyap Consultant NRHM, MoHFW 26 S. Chandrashekhar JD(QA & IEC, KHSDRP, Karnataka 27 Ms. Jyoti Verma DD & Nodal Officer, QA, Govt. of Bihar 28 Ms. Laura Barnitz CEDPA, India 29 Ms. Priyanka Mukherjee CEDPA, India NHSRC Team 1 Dr. T Sundararaman ED, NHSRC 2 Dr. J N Srivastava Advisor – QI, NHSRC 3 Dr. P. Padmanaban Advisor (PHA Div.), NHSRC 4 Mr. Prasanth K.S. Sr. Consultant (PHA Div.), NHSRC 5 Dr. Nikhil Prakash Consultant NHSRC (QI Div)	19	Dr. Sridhar R.P.	State Health Consultant (MCH), Gujarat
22Dr. Rajeev AgarwalSr. Mgt. Consultant, MH, MoHFW23Dr. Ravinder KaurSenior Consultant, MH, MoHFW24Dr. Renu SrivastavaSNCU Co-ordinator, CH, MoHFW25Dr. Anil KashyapConsultant NRHM, MoHFW26S. ChandrashekharJD(QA & IEC, KHSDRP, Karnataka27Ms. Jyoti VermaDD & Nodal Officer, QA, Govt. of Bihar28Ms. Laura BarnitzCEDPA, India29Ms. Priyanka MukherjeeCEDPA, India1Dr. T SundararamanED, NHSRC2Dr. J N SrivastavaAdvisor – QI, NHSRC3Dr. P. PadmanabanAdvisor (PHA Div.), NHSRC4Mr. Prasanth K.S.Sr. Consultant (PHA Div.), NHSRC5Dr. Nikhil PrakashConsultant NHSRC (QI Div)	20	Dr. Pushkar Kumar	Lead Consultant, MH, MoHFW
Dr. Ravinder Kaur Senior Consultant, MH, MoHFW Pr. Renu Srivastava SNCU Co-ordinator, CH, MoHFW Consultant NRHM, MoHFW S. Chandrashekhar Dr. Anil Kashyap Consultant NRHM, MoHFW S. Chandrashekhar Dr. Joyoti Verma Dr. And Mukherjee CEDPA, India CEDPA, India Dr. T Sundararaman ED, NHSRC Dr. J N Srivastava Advisor – QI, NHSRC Dr. P. Padmanaban Advisor (PHA Div.), NHSRC Mr. Prasanth K.S. Dr. Nikhil Prakash Consultant NHSRC (QI Div)	21	Mr. Nikhil Herur	Consultant MH, MoHFW
24 Dr. Renu Srivastava SNCU Co-ordinator, CH, MoHFW 25 Dr. Anil Kashyap Consultant NRHM, MoHFW 26 S. Chandrashekhar JD(QA & IEC, KHSDRP, Karnataka 27 Ms. Jyoti Verma DD & Nodal Officer, QA, Govt. of Bihar 28 Ms. Laura Barnitz CEDPA, India 29 Ms. Priyanka Mukherjee CEDPA, India NHSRC Team 1 Dr. T Sundararaman ED, NHSRC 2 Dr. J N Srivastava Advisor – QI, NHSRC 3 Dr. P. Padmanaban Advisor (PHA Div.), NHSRC 4 Mr. Prasanth K.S. Sr. Consultant (PHA Div.), NHSRC 5 Dr. Nikhil Prakash Consultant NHSRC (QI Div)	22	Dr. Rajeev Agarwal	Sr. Mgt. Consultant, MH, MoHFW
25 Dr. Anil Kashyap Consultant NRHM, MoHFW 26 S. Chandrashekhar JD(QA & IEC, KHSDRP, Karnataka 27 Ms. Jyoti Verma DD & Nodal Officer, QA, Govt. of Bihar 28 Ms. Laura Barnitz CEDPA, India 29 Ms. Priyanka Mukherjee CEDPA, India NHSRC Team 1 Dr. T Sundararaman ED, NHSRC 2 Dr. J N Srivastava Advisor – QI, NHSRC 3 Dr. P. Padmanaban Advisor (PHA Div.), NHSRC 4 Mr. Prasanth K.S. Sr. Consultant (PHA Div.), NHSRC 5 Dr. Nikhil Prakash Consultant NHSRC (QI Div)	23	Dr. Ravinder Kaur	Senior Consultant, MH, MoHFW
26 S. Chandrashekhar JD(QA & IEC, KHSDRP, Karnataka 27 Ms. Jyoti Verma DD & Nodal Officer, QA, Govt. of Bihar 28 Ms. Laura Barnitz CEDPA, India 29 Ms. Priyanka Mukherjee CEDPA, India NHSRC Team 1 Dr. T Sundararaman ED, NHSRC 2 Dr. J N Srivastava Advisor – QI, NHSRC 3 Dr. P. Padmanaban Advisor (PHA Div.), NHSRC 4 Mr. Prasanth K.S. Sr. Consultant (PHA Div.), NHSRC 5 Dr. Nikhil Prakash Consultant NHSRC (QI Div)	24	Dr. Renu Srivastava	SNCU Co-ordinator, CH, MoHFW
27 Ms. Jyoti Verma DD & Nodal Officer, QA, Govt. of Bihar 28 Ms. Laura Barnitz CEDPA, India 29 Ms. Priyanka Mukherjee CEDPA, India NHSRC Team 1 Dr. T Sundararaman ED, NHSRC Dr. J N Srivastava Advisor – QI, NHSRC 3 Dr. P. Padmanaban Advisor (PHA Div.), NHSRC 4 Mr. Prasanth K.S. Sr. Consultant (PHA Div.), NHSRC 5 Dr. Nikhil Prakash Consultant NHSRC (QI Div)	25	Dr. Anil Kashyap	Consultant NRHM, MoHFW
28 Ms. Laura Barnitz CEDPA, India 29 Ms. Priyanka Mukherjee CEDPA, India NHSRC Team 1 Dr. T Sundararaman ED, NHSRC 2 Dr. J N Srivastava Advisor – QI, NHSRC 3 Dr. P. Padmanaban Advisor (PHA Div.), NHSRC 4 Mr. Prasanth K.S. Sr. Consultant (PHA Div.), NHSRC 5 Dr. Nikhil Prakash Consultant NHSRC (QI Div)	26	S. Chandrashekhar	JD(QA & IEC, KHSDRP, Karnataka
29 Ms. Priyanka Mukherjee CEDPA, India NHSRC Team 1 Dr. T Sundararaman ED, NHSRC 2 Dr. J N Srivastava Advisor – QI, NHSRC 3 Dr. P. Padmanaban Advisor (PHA Div.), NHSRC 4 Mr. Prasanth K.S. Sr. Consultant (PHA Div.), NHSRC 5 Dr. Nikhil Prakash Consultant NHSRC (QI Div)	27	Ms. Jyoti Verma	DD & Nodal Officer, QA, Govt. of Bihar
NHSRC Team 1 Dr. T Sundararaman ED, NHSRC 2 Dr. J N Srivastava Advisor – QI, NHSRC 3 Dr. P. Padmanaban Advisor (PHA Div.), NHSRC 4 Mr. Prasanth K.S. Sr. Consultant (PHA Div.), NHSRC 5 Dr. Nikhil Prakash Consultant NHSRC (QI Div)	28	Ms. Laura Barnitz	CEDPA, India
1 Dr. T Sundararaman ED, NHSRC 2 Dr. J N Srivastava Advisor – QI, NHSRC 3 Dr. P. Padmanaban Advisor (PHA Div.), NHSRC 4 Mr. Prasanth K.S. Sr. Consultant (PHA Div.), NHSRC 5 Dr. Nikhil Prakash Consultant NHSRC (QI Div)	29	Ms. Priyanka Mukherjee	CEDPA, India
 Dr. J N Srivastava Advisor – QI, NHSRC Dr. P. Padmanaban Advisor (PHA Div.), NHSRC Mr. Prasanth K.S. Sr. Consultant (PHA Div.), NHSRC Dr. Nikhil Prakash Consultant NHSRC (QI Div) 			NHSRC Team
3 Dr. P. Padmanaban Advisor (PHA Div.), NHSRC 4 Mr. Prasanth K.S. Sr. Consultant (PHA Div.), NHSRC 5 Dr. Nikhil Prakash Consultant NHSRC (QI Div)	1	Dr. T Sundararaman	ED, NHSRC
 4 Mr. Prasanth K.S. 5 Dr. Nikhil Prakash 6 Consultant (PHA Div.), NHSRC 7 Consultant NHSRC (QI Div) 	2	Dr. J N Srivastava	Advisor – QI, NHSRC
5 Dr. Nikhil Prakash Consultant NHSRC (QI Div)	3	Dr. P. Padmanaban	Advisor (PHA Div.), NHSRC
	4	Mr. Prasanth K.S.	Sr. Consultant (PHA Div.), NHSRC
6 Dr. Deepika Sharma Consultant NHSRC (QI Div)	5	Dr. Nikhil Prakash	Consultant NHSRC (QI Div)
	6	Dr. Deepika Sharma	Consultant NHSRC (QI Div)

1 Shri Vikas Kharage Ex MD, NRHM, Govt. of Maharashtra 2 Dr. Satish Pawar Director, Health Services, Govt. of Maharashtra 3 Dr. M. S. Diggikar Ex Principal, Public Health Institute, Nagpur, Maharashtra 4 Mr. Shridhar Pandit PO, NRHM, Govt. of Maharashtra 5 Standard Review Committee - 2016 1 Dr. J.N. Srivastava Advisor Quality Improvement, NHSRC-Chairperson 2 Prof. Sangeeta Sharma Prof. & Head, Neruropsychopharmacology, IHBAS, New Delhi 3 Prof. M. Mariappan Prof. & Chairperson, Centre for Hospital Management, TISS, Mumbai 4 Prof. A. Minariappan Prof. & Chairperson, Centre for Hospital Management, TISS, Mumbai 5 Prof. Urmila Thatte Prof. & Head, Dept. of Pharmacology, Seth GS Medical College, Mumbai 6 Dr. Munindra Srivastava President, AHA, Noida 7 Dr. Sandip Sanyal Deputy Director of Health Services, Hospital Administration Branch, Kolkata 8 Dr. Parminder Gautam Senior Consultant, Quality Improvement, NHSRC 9 Dr. Nikhil Prakash Senior Consultant, Quality Improvement, NHSRC 10 Dr. Deepika Sharma Consultant, Quality Improvement, NHSRC 10 Dr. Dinesh Baswal DC (Maternal Health Components 1 Dr. Dinesh Baswal DC (Maternal Health - I/C), MoHFW 2 Dr. J.N. Srivastav NHSRC 3 Dr. Paul Francis/ Dr. Amrita Kansal WHO 4 Dr. AsheberGaym UNICEF 5 Dr. NeeleshKapoor IPE Global 6 Dr. Vilkas Yadav/ Deepti Singh Jhpiego 7 Nikhil Prakash NHSRC 8 Dr. Anil Kandukuri NHSRC 8 Dr. Anil Kandukuri NHSRC 9 Dr. Salima Bhatia, Sr. Consultant MoHFW 10 Dr. Tarun Singh Sodha, Consultant MoHFW 11 Dr. JoyolBaghel, JrConsultant MoHFW 12 Additional Experts (as nominated by MH Division) Group II - Focus on Child Health Components 1 Dr. Ajay Khera DC (Child Health- I/C), MoHFW 1 Dr. JoyiBaghel, JrConsultant MoHFW 1 Dr. JoyiBaghel, JrConsultant NHSRC 9 Dr. Salima Bhatia, Sr. Consultant MoHFW 1 Dr. JoyiBaghel, JrConsultant NHSRC 9 Dr. Faul Francis/ Dr. Amrita Kansal WHO 9 Dr. Faul Francis/		Maharashtra Team				
3 Dr. M. S. Diggikar Ex Principal, Public Health Institute, Nagpur, Maharashtra 4 Mr. Shridhar Pandit PO, NRHM, Govt. of Maharashtra 5 Standard Review Committee - 2016 1 Dr. J.N. Srivastava Advisor Quality Improvement, NHSRC-Chairperson 2 Prof. Sangeeta Sharma Prof. & Head, Neruropsychopharmacology, IHBAS, New Delhi 3 Prof. M. Mariappan Prof. & Chairperson, Centre for Hospital Management, TiSS, Mumbai 4 Prof. Avinash Supe Dean, KEN Medical College Hospitals, Mumbai 5 Prof. Urmila Thatte Prof. & Head, Dept. of Pharmacology, Seth GS Medical College, Mumbai 6 Dr. Munindra Srivastava President, AHA, Noida 7 Dr. Sandip Sanyal Deputy Director of Health Services, Hospital Administration Branch, Kolkata 8 Dr. Parminder Gautam Senior Consultant, Quality Improvement, NHSRC 9 Dr. Nikhil Prakash Senior Consultant, Quality Improvement, NHSRC 10 Dr. Deepika Sharma Consultant, Quality Improvement, NHSRC Expert Consultation Committee-2017 Group I – Focus on Maternal Health Components 1 Dr. Dinesh Baswal DC (Maternal Health - I/C), MoHFW 2 Dr. J.N. Srivastav NHSRC 3 Dr. Paul Francis/ Dr. Amrita Kansal WHO 4 Dr. AsheberGaym UNICEF 5 Dr. NeeleshKapoor IPE Global 6 Dr. Vikas'Adav/ Deepti Singh Jhpiego 7 Nikhil Prakash NHSRC 8 Dr. Anil Kandukuri NHSRC 9 Dr. Salima Bhatia, Sr. Consultant MoHFW 10 Dr. Tarun Singh Sodha, Consultant MoHFW 11 Dr. JyotiBaghel, Jr. Consultant MoHFW 12 Additional Experts (as nominated by MH Division) Group II – Focus on Child Health Components 1 Dr. Ajay Khera DC (Child Health- I/C), MoHFW 2 Dr. J.N. Srivastav NHSRC 3 Dr. Prabhakar DC (Child Health), MoHFW 4 Dr. Ragan Gupta UNICEF 5 Dr. RenuSrivastav IPE Global 6 Dr. Harish Kumar IPE Global 7 Dr. RenuSrivastav IPE Global 8 Dr. RenuSrivastav IPE Global 9 Dr. Vikas'Adav/ Deepti Singh Jhpiego	1	Shri Vikas Kharage	Ex MD, NRHM, Govt. of Maharashtra			
Standard Review Committee - 2016 Dr. J.N. Srivastava Advisor Quality Improvement, NHSRC-Chairperson Prof. Sangeeta Sharma Prof. & Head, Neruropsychopharmacology, IHBAS, New Delhi Prof. M. Mariappan Prof. & Chairperson, Centre for Hospital Management, TISS, Mumbai Prof. Avinash Supe Dean, KEN Medical College Hospitals, Mumbai Prof. Avinash Supe Dean, KEN Medical College Hospitals, Mumbai Prof. Winindra Srivastava President, AHA, Noida Dr. Sandip Sanyal Deputy Director of Health Services, Hospital Administration Branch, Kolkata Dr. Parminder Gautam Senior Consultant, Quality Improvement, NHSRC Prof. Dr. Deepika Sharma Consultant, Quality Improvement, NHSRC Consultant, Quality Improvement, NHSRC Dr. Dr. Deepika Sharma Consultant, Quality Improvement, NHSRC Dr. Dinesh Baswal DC (Maternal Health- I/C), MoHFW Dr. J.N. Srivastav NHSRC Dr. J.N. Srivastav NHSRC Dr. AsheberGaym UNICEF Dr. NeeleshKapoor IPE Global Dr. VikasYadav/ Deepti Singh Jhpiego Dr. Salima Bhatia, Sr. Consultant MoHFW Dr. Tarun Singh Sodha, Consultant MoHFW Dr. JayutiBaghel, InConsultant MoHFW Dr. JayutiBaghel, InConsultant MoHFW Dr. JyutiBaghel, InConsultant MoHFW Dr. JyutiBaghel, InConsultant MoHFW Dr. Jyn. Srivastav NHSRC Dr. Jin. Srivastav NHSRC Dr. Jin. Srivastav NHSRC Dr. Jin. Srivastav NHSRC Dr. Jin. Srivastav NHSRC Dr. JyutiBaghel, InConsultant MoHFW Dr. Jin. Srivastav NHSRC Dr. Ali Francis/ Dr. Amrita Kansal WHO Dr. Paul Francis/ Dr. Amrita Kansal WHO Dr. RenuSrivastav IPE Global Dr. VikasYadav/ Deepti Sing	2	Dr. Satish Pawar	Director, Health Services, Govt. of Maharashtra			
Standard Review Committee - 2016 Dr. J.N. Srivastava	3	Dr. M. S. Diggikar	Ex Principal, Public Health Institute, Nagpur, Maharashtra			
1 Dr. J.N. Srivastava Advisor Quality Improvement, NHSRC-Chairperson 2 Prof. Sangeeta Sharma Prof. & Head, Neruropsychopharmacology, IHBAS, New Delhi 3 Prof. M. Mariappan Prof. & Chairperson, Centre for Hospital Management, TISS, Mumbai 4 Prof. Avinash Supe Dean, KEN Medical College Hospitals, Mumbai 5 Prof. Urmila Thatte Prof. & Head, Dept. of Pharmacology, Seth GS Medical College, Mumbai 6 Dr. Munindra Srivastava President, AHA, Noida 7 Dr. Sandip Sanyal Deputy Director of Health Services, Hospital Administration Branch, Kolkata 8 Dr. Parminder Gautam Senior Consultant, Quality Improvement, NHSRC 9 Dr. Nikhil Prakash Senior Consultant, Quality Improvement, NHSRC 10 Dr. Deepika Sharma Consultant, Quality Improvement, NHSRC Expert Consultant, Quality Improvement, NHSRC 1 Dr. Dinesh Baswal DC (Maternal Health- I/C), MoHFW 1 Dr. J.N. Srivastav NHSRC 3 Dr. Paul Francis/ Dr. Amrita Kansal WHO 4 Dr. AsheberGaym UNICEF 5 Dr. NeeleshKapoor IPE Global 6 Dr.Vikas'Yadav/ Deepti Singh Jhpiego 7 Nikhil Prakash NHSRC 8 Dr. Anil Kandukuri NHSRC 9 Dr. Salima Bhatia, Sr. Consultant MoHFW 10 Dr. Tarun Singh Sodha, Consultant MoHFW 11 Dr. JyotiBaghel, IrConsultant MoHFW 12 Additional Experts (as nominated by MH Division) Group II – Focus on Child Health Components 1 Dr. Ajay Khera DC (Child Health- I/C), MoHFW 2 Dr. J.N. Srivastav NHSRC 3 Dr. Paul Francis/ Dr. Amrita Kansal WHO 4 Dr. Paul Francis Dr. Amrita Kansal WHO 5 Dr. Gagan Gupta UNICEF 6 Dr. Harish Kumar IPE Global 7 Dr. RenuSrivastav IPE Global 8 Dr. Vikas'Yadav/ Deepti Singh Jhpiego	4	Mr. Shridhar Pandit	PO, NRHM, Govt. of Maharashtra			
Prof. Sangeeta Sharma Prof. & Head, Neruropsychopharmacology, IHBAS, New Delhi Prof. M. Mariappan Prof. & Chairperson, Centre for Hospital Management, TISS, Mumbai Prof. Avinash Supe Dean, KEN Medical College Hospitals, Mumbai Prof. Urmila Thatte Prof. & Head, Dept. of Pharmacology, Seth GS Medical College, Mumbai Prof. Urmila Thatte Prof. & Head, Dept. of Pharmacology, Seth GS Medical College, Mumbai Prof. Urmila Thatte Prof. & Head, Dept. of Pharmacology, Seth GS Medical College, Mumbai Prof. Varinana President, AHA, Noida Dr. Nandip Sanyal Deputy Director of Head Services, Hospital Administration Branch, Kolkata Senior Consultant, Quality Improvement, NHSRC Dr. Parminder Gautam Senior Consultant, Quality Improvement, NHSRC Expert Consultant, Quality Improvement, NHSRC Dr. Dinesh Baswal DC (Maternal Health-I/C), MoHFW Dr. Jin. Srivastav NHSRC Dr. Jin. Srivastav NHSRC UNICEF Dr. Paul Francis/ Dr. Amrita Kansal WHO Dr. NeeleshKapoor IPE Global Dr. VikasYadav/ Deepti Singh Jhpiego NHSRC Dr. Aril Kandukuri NHSRC Dr. Salima Bhatia, Sr. Consultant MoHFW Additional Experts (as nominated by MH Division) Group II – Focus on Child Health Components Dr. Ajay Khera DC (Child Health-I/C), MoHFW Dr. Jin. Srivastav NHSRC Dr. Prabhakar DC (Child Health), MoHFW Dr. Paul Francis/ Dr. Amrita Kansal WHO Dr. Paul Francis/ Dr. Amrita Kansal WHO Dr. Paul Francis/ Dr. Amrita Kansal UNICEF Dr. RenuSrivastav IPE Global Dr. VikasYadav/ Deepti Singh Jhpiego			Standard Review Committee - 2016			
Prof. M. Mariappan Prof. & Chairperson, Centre for Hospital Management, TISS, Mumbai Prof. Avinash Supe Dean, KEN Medical College Hospitals, Mumbai Prof. Avinash Supe Dean, KEN Medical College Hospitals, Mumbai Prof. Avinash Supe Prof. Urmila Thatte Prof. & Head, Dept. of Pharmacology, Seth GS Medical College, Mumbai Dr. Munindra Srivastava President, AHA, Noida Dr. Sandip Sanyal Deputy Director of Health Services, Hospital Administration Branch, Kolkata Dr. Parminder Gautam Senior Consultant, Quality Improvement, NHSRC Dr. Nikhil Prakash Senior Consultant, Quality Improvement, NHSRC Consultant, Quality Improvement, NHSRC Dr. Deepika Sharma Consultant, Quality Improvement, NHSRC Expert Consultation Committee-2017 Group I – Focus on Maternal Health Components DC (Maternal Health-I/C), MoHFW NHSRC Dr. J.N. Srivastav NHSRC Dr. Anrita Kansal WHO UNICEF Dr. NeeleshKapoor IPE Global Dr. NeeleshKapoor IPE Global Dr. Nikhil Prakash NHSRC Dr. Anil Kandukuri NHSRC Dr. Anil Kandukuri NHSRC Dr. Tarun Singh Sodha, Consultant MoHFW MOHFW Dr. Tarun Singh Sodha, Consultant MoHFW Dr. JyotiBaghel, IrConsultant MoHFW Dr. Ajay Khera DC (Child Health Components Dr. Ajay Khera DC (Child Health, MoHFW Dr. Prabhakar DC (Child Health, MoHFW Dr. Gagan Gupta UNICEF Dr. Gagan Gupta UNICEF Dr. RenuSrivastav IPE Global Dr. Vikas'Yadav/ Deepti Singh Jhpiego	1	Dr. J.N. Srivastava	Advisor Quality Improvement, NHSRC-Chairperson			
4 Prof. Avinash Supe Dean, KEN Medical College Hospitals, Mumbai 5 Prof. Urmila Thatte Prof. & Head, Dept. of Pharmacology, Seth GS Medical College, Mumbai 6 Dr. Munindra Srivastava President, AHA, Noida 7 Dr. Sandip Sanyal Deputy Director of Health Services, Hospital Administration Branch, Kolkata 8 Dr. Parminder Gautam Senior Consultant, Quality Improvement, NHSRC 9 Dr. Nikhil Prakash Senior Consultant, Quality Improvement, NHSRC 10 Dr. Deepika Sharma Consultant, Quality Improvement, NHSRC Expert Consultation Committee-2017 Group I - Focus on Maternal Health Components 1 Dr. Dinesh Baswal DC (Maternal Health-I/C), MoHFW 2 Dr. J.N. Srivastav NHSRC 3 Dr. Paul Francis/ Dr. Amrita Kansal WHO 4 Dr. AsheberGaym UNICEF 5 Dr. NeeleshKapoor IPE Global 6 Dr.VikasYadav/ Deepti Singh Jhpiego 7 Nikhil Prakash NHSRC 8 Dr. Anil Kandukuri NHSRC 9 Dr. Salima Bhatia, Sr. Consultant MoHFW 10 Dr. Tarun Singh Sodha, Consultant MoHFW 11 Dr. JyotiBaghel, JrConsultant MoHFW 12 Additional Experts (as nominated by MH Division) Group II - Focus on Child Health Components 1 Dr. Ajay Khera DC (Child Health-I/C), MoHFW 2 Dr. J. J. Srivastav NHSRC 3 Dr. Prabhakar DC (Child Health), MoHFW 4 Dr. Praul Francis/ Dr. Amrita Kansal WHO 5 Dr. Gagan Gupta UNICEF 6 Dr. Harish Kumar IPE Global 7 Dr. RenuSrivastav IPE Global 8 Dr. VikasYadav/ Deepti Singh Jhpiego	2	Prof. Sangeeta Sharma	Prof. & Head, Neruropsychopharmacology, IHBAS, New Delhi			
5 Prof. Urmila Thatte Prof. & Head, Dept. of Pharmacology, Seth GS Medical College, Mumbai 6 Dr. Munindra Srivastava President, AHA, Noida 7 Dr. Sandip Sanyal Deputy Director of Health Services, Hospital Administration Branch, Kolkata 8 Dr. Parminder Gautam Senior Consultant, Quality Improvement, NHSRC 9 Dr. Nikhil Prakash Senior Consultant, Quality Improvement, NHSRC 10 Dr. Deepika Sharma Consultant, Quality Improvement, NHSRC Expert Consultant, Quality Improvement, NHSRC Expert Consultation Committee-2017 Group I – Focus on Maternal Health Components 1 Dr. Dinesh Baswal DC (Maternal Health-I/C), MoHFW 1 Dr. J.N. Srivastav NHSRC 3 Dr. Paul Francis/ Dr. Amrita Kansal WHO 4 Dr. AsheberGaym UNICEF 5 Dr. NeeleshKapoor IPE Global 6 Dr.VikasYadav/ Deepti Singh Jhpiego 7 Nikhil Prakash NHSRC 8 Dr. Anil Kandukuri NHSRC 9 Dr. Salima Bhatia, Sr. Consultant MoHFW 10 Dr. Tarun Singh Sodha, Consultant MoHFW 11 Dr. JyotiBaghel, JrConsultant MoHFW 12 Additional Experts (as nominated by MH Division) Group II – Focus on Child Health Components 1 Dr. Ajay Khera DC (Child Health-I/C), MoHFW 1 Dr. J.N. Srivastav NHSRC 3 Dr. Prabhakar DC (Child Health), MoHFW 1 Dr. Paul Francis/ Dr. Amrita Kansal WHO 5 Dr. Gagan Gupta UNICEF 6 Dr. Harish Kumar IPE Global 7 Dr. RenuSrivastav IPE Global 8 Dr. VikasYadav/ Deepti Singh Jhpiego	3	Prof. M. Mariappan	Prof. & Chairperson, Centre for Hospital Management, TISS, Mumbai			
6 Dr. Munindra Srivastava President, AHA, Noida 7 Dr. Sandip Sanyal Deputy Director of Health Services, Hospital Administration Branch, Kolkata 8 Dr. Parminder Gautam Senior Consultant, Quality Improvement, NHSRC 9 Dr. Nikhil Prakash Senior Consultant, Quality Improvement, NHSRC 10 Dr. Deepika Sharma Consultant, Quality Improvement, NHSRC Expert Consultant, Quality Improvement, NHSRC Expert Consultant, Quality Improvement, NHSRC Expert Consultant Committee-2017	4	Prof. Avinash Supe	Dean, KEN Medical College Hospitals, Mumbai			
7 Dr. Sandip Sanyal Deputy Director of Health Services, Hospital Administration Branch, Kolkata 8 Dr. Parminder Gautam Senior Consultant, Quality Improvement, NHSRC 9 Dr. Nikhil Prakash Senior Consultant, Quality Improvement, NHSRC Expert Consultant, Quality Improvement, NHSRC Expert Consultation Committee-2017 Group I – Focus on Maternal Health Components 1 Dr. Dinesh Baswal DC (Maternal Health-I/C), MoHFW 2 Dr. J.N. Srivastav NHSRC 3 Dr. Paul Francis/ Dr. Amrita Kansal WHO 4 Dr. AsheberGaym UNICEF 5 Dr. NeleshKapoor IPE Global 6 Dr.VikasYadav/ Deepti Singh Jhpiego 7 Nikhil Prakash NHSRC 8 Dr. Anil Kandukuri NHSRC 9 Dr. Salima Bhatia, Sr. Consultant MoHFW 10 Dr. Tarun Singh Sodha, Consultant MoHFW 11 Dr. JyotiBaghel, JrConsultant MoHFW 12 Additional Experts (as nominated by MH Division) Group II – Focus on Child Health Components <td>5</td> <td>Prof. Urmila Thatte</td> <td>Prof. & Head, Dept. of Pharmacology, Seth GS Medical College, Mumbai</td>	5	Prof. Urmila Thatte	Prof. & Head, Dept. of Pharmacology, Seth GS Medical College, Mumbai			
8 Dr. Parminder Gautam Senior Consultant, Quality Improvement, NHSRC 9 Dr. Nikhil Prakash Senior Consultant, Quality Improvement, NHSRC 10 Dr. Deepika Sharma Consultant, Quality Improvement, NHSRC Expert Consultation Committee-2017 Group I – Focus on Maternal Health Components 1 Dr. Dinesh Baswal DC (Maternal Health- I/C), MoHFW 2 Dr. J.N. Srivastav NHSRC 3 Dr. Paul Francis/ Dr. Amrita Kansal WHO 4 Dr. AsheberGaym UNICEF 5 Dr. NeeleshKapoor IPE Global 6 Dr.VikasYadav/ Deepti Singh Jhpiego 7 Nikhil Prakash NHSRC 8 Dr. Anil Kandukuri NHSRC 9 Dr. Salima Bhatia, Sr. Consultant MoHFW 10 Dr. Tarun Singh Sodha, Consultant MoHFW 11 Dr. JyotiBaghel, JrConsultant MoHFW 12 Additional Experts (as nominated by MH Division) Group II – Focus on Child Health Components 1 Dr. Ajay Khera DC (Child Health- I/C), MoHFW 2 Dr. J.N. Srivastav NHSRC 3 Dr. Prabhakar DC (Child Health), MoHFW 4 Dr. Paul Francis/ Dr. Amrita Kansal WHO 5 Dr. Gagan Gupta UNICEF 6 Dr. Harish Kumar IPE Global 7 Dr. RenuSrivastav IPE Global 8 Dr. VikasYadav/ Deepti Singh Jhpiego	6	Dr. Munindra Srivastava	President, AHA, Noida			
9 Dr. Nikhil Prakash Senior Consultant, Quality Improvement, NHSRC Expert Consultant, Quality Improvement, NHSRC Expert Consultation Committee-2017 Group I – Focus on Maternal Health Components 1 Dr. Dinesh Baswal DC (Maternal Health- I/C), MoHFW 2 Dr. J.N. Srivastav NHSRC 3 Dr. Paul Francis/ Dr. Amrita Kansal WHO 4 Dr. AsheberGaym UNICEF 5 Dr. NeeleshKapoor IPE Global 6 Dr.VikasYadav/ Deepti Singh Jhpiego 7 Nikhil Prakash NHSRC 8 Dr. Anil Kandukuri NHSRC 9 Dr. Salima Bhatia, Sr. Consultant MoHFW 10 Dr. Tarun Singh Sodha, Consultant MoHFW 11 Dr. JyotiBaghel, JrConsultant MoHFW 12 Additional Experts (as nominated by MH Division) Group II – Focus on Child Health Components 1 Dr. Ajay Khera DC (Child Health- I/C), MoHFW 4 Dr. Pabhakar DC (Child Health), MoHFW 5 Dr. Gagan Gupta UNICEF 6 Dr. Harish Kumar IPE Global 8 Dr. VikasYadav/ Deepti Singh Jhpiego	7	Dr. Sandip Sanyal	Deputy Director of Health Services, Hospital Administration Branch, Kolkata			
Consultant, Quality Improvement, NHSRC Expert Consultation Committee-2017 Group I – Focus on Maternal Health Components 1 Dr. Dinesh Baswal DC (Maternal Health-I/C), MoHFW 2 Dr. J.N. Srivastav NHSRC 3 Dr. Paul Francis/ Dr. Amrita Kansal WHO 4 Dr. AsheberGaym UNICEF 5 Dr. NeeleshKapoor IPE Global 6 Dr.VikasYadav/ Deepti Singh Jhpiego 7 Nikhil Prakash NHSRC 8 Dr. Anil Kandukuri NHSRC 9 Dr. Salima Bhatia, Sr. Consultant MoHFW 10 Dr. Tarun Singh Sodha, Consultant MOHFW 11 Dr. JyotiBaghel, JrConsultant MOHFW 12 Additional Experts (as nominated by MH Division) Group II – Focus on Child Health Components 1 Dr. Ajay Khera DC (Child Health-I/C), MoHFW 2 Dr. J.N. Srivastav NHSRC 3 Dr. Prabhakar DC (Child Health), MoHFW 4 Dr. Paul Francis/ Dr. Amrita Kansal WHO 5 Dr. Gagan Gupta UNICEF 6 Dr. Harish Kumar IPE Global 7 Dr. RenuSrivastav IPE Global 8 Dr. VikasYadav/ Deepti Singh Jhpiego	8	Dr. Parminder Gautam	Senior Consultant, Quality Improvement, NHSRC			
Expert Consultation Committee-2017 Group I – Focus on Maternal Health Components 1 Dr. Dinesh Baswal DC (Maternal Health-I/C), MoHFW 2 Dr. J.N. Srivastav NHSRC 3 Dr. Paul Francis/ Dr. Amrita Kansal WHO 4 Dr. AsheberGaym UNICEF 5 Dr. NeeleshKapoor IPE Global 6 Dr.VikasYadav/ Deepti Singh Jhpiego 7 Nikhil Prakash NHSRC 8 Dr. Anil Kandukuri NHSRC 9 Dr. Salima Bhatia, Sr. Consultant MoHFW 10 Dr. Tarun Singh Sodha, Consultant MoHFW 11 Dr. JyotiBaghel, JrConsultant MoHFW 12 Additional Experts (as nominated by MH Division) Group II – Focus on Child Health Components 1 Dr. Ajay Khera DC (Child Health-I/C), MoHFW 2 Dr. J.N. Srivastav NHSRC 3 Dr. Prabhakar DC (Child Health), MoHFW 4 Dr. Paul Francis/ Dr. Amrita Kansal WHO 5 Dr. Gagan Gupta UNICEF 6 Dr. Harish Kumar IPE Global 7 Dr. RenuSrivastav IPE Global 8 Dr. VikasYadav/ Deepti Singh Jhpiego	9	Dr. Nikhil Prakash	Senior Consultant, Quality Improvement, NHSRC			
Group I – Focus on Maternal Health Components 1 Dr. Dinesh Baswal DC (Maternal Health-I/C), MoHFW 2 Dr. J.N. Srivastav NHSRC 3 Dr. Paul Francis/ Dr. Amrita Kansal WHO 4 Dr. AsheberGaym UNICEF 5 Dr. NeeleshKapoor IPE Global 6 Dr.VikasYadav/ Deepti Singh Jhpiego 7 Nikhil Prakash NHSRC 8 Dr. Anil Kandukuri NHSRC 9 Dr. Salima Bhatia, Sr. Consultant MoHFW 10 Dr. Tarun Singh Sodha, Consultant MoHFW 11 Dr. JyotiBaghel, JrConsultant MoHFW 12 Additional Experts (as nominated by MH Division) Group II – Focus on Child Health Components 1 Dr. Ajay Khera DC (Child Health-I/C), MoHFW 2 Dr. J.N. Srivastav NHSRC 3 Dr. Prabhakar DC (Child Health), MoHFW 4 Dr. Paul Francis/ Dr. Amrita Kansal WHO 5 Dr. Gagan Gupta UNICEF 6 Dr. Harish Kumar IPE Global 7 Dr. RenuSrivastav IPE Global 8 Dr. VikasYadav/ Deepti Singh Jhpiego	10	Dr. Deepika Sharma	Consultant, Quality Improvement, NHSRC			
1Dr. Dinesh BaswalDC (Maternal Health- I/C), MoHFW2Dr. J.N. SrivastavNHSRC3Dr. Paul Francis/ Dr. Amrita KansalWHO4Dr. AsheberGaymUNICEF5Dr. NeeleshKapoorIPE Global6Dr.VikasYadav/ Deepti SinghJhpiego7Nikhil PrakashNHSRC8Dr. Anil KandukuriNHSRC9Dr. Salima Bhatia, Sr. ConsultantMoHFW10Dr. Tarun Singh Sodha, ConsultantMoHFW11Dr. JyotiBaghel, JrConsultantMoHFW12Additional Experts (as nominated by MH Division)Group II – Focus on Child Health Components1Dr. Ajay KheraDC (Child Health- I/C), MoHFW2Dr. J.N. SrivastavNHSRC3Dr. PrabhakarDC (Child Health), MoHFW4Dr. Paul Francis/ Dr. Amrita KansalWHO5Dr. Gagan GuptaUNICEF6Dr. Harish KumarIPE Global7Dr. RenuSrivastavIPE Global8Dr. VikasYadav/ Deepti SinghJhpiego		E	xpert Consultation Committee-2017			
2 Dr. J.N. Srivastav NHSRC 3 Dr. Paul Francis/ Dr. Amrita Kansal WHO 4 Dr. AsheberGaym UNICEF 5 Dr. NeeleshKapoor IPE Global 6 Dr.VikasYadav/ Deepti Singh Jhpiego 7 Nikhil Prakash NHSRC 8 Dr. Anil Kandukuri NHSRC 9 Dr. Salima Bhatia, Sr. Consultant MoHFW 10 Dr. Tarun Singh Sodha, Consultant MoHFW 11 Dr. JyotiBaghel, JrConsultant MoHFW 12 Additional Experts (as nominated by MH Division) Group II – Focus on Child Health Components 1 Dr. Ajay Khera DC (Child Health- I/C), MoHFW 2 Dr. J.N. Srivastav NHSRC 3 Dr. Prabhakar DC (Child Health), MoHFW 4 Dr. Paul Francis/ Dr. Amrita Kansal WHO 5 Dr. Gagan Gupta UNICEF 6 Dr. Harish Kumar IPE Global 7 Dr. RenuSrivastav IPE Global 8 Dr. VikasYadav/ Deepti Singh Jhpiego	Gro	oup I – Focus on Maternal Health C	omponents			
3Dr. Paul Francis/ Dr. Amrita KansalWHO4Dr. AsheberGaymUNICEF5Dr. NeeleshKapoorIPE Global6Dr.VikasYadav/ Deepti SinghJhpiego7Nikhil PrakashNHSRC8Dr. Anil KandukuriNHSRC9Dr. Salima Bhatia, Sr. ConsultantMoHFW10Dr. Tarun Singh Sodha, ConsultantMoHFW11Dr. JyotiBaghel, JrConsultantMoHFW12Additional Experts (as nominated by MH Division)Group II – Focus on Child Health Components1Dr. Ajay KheraDC (Child Health- I/C), MoHFW2Dr. J.N. SrivastavNHSRC3Dr. PrabhakarDC (Child Health), MoHFW4Dr. Paul Francis/ Dr. Amrita KansalWHO5Dr. Gagan GuptaUNICEF6Dr. Harish KumarIPE Global7Dr. RenuSrivastavIPE Global8Dr. VikasYadav/ Deepti SinghJhpiego	1	Dr. Dinesh Baswal	DC (Maternal Health- I/C), MoHFW			
4 Dr. AsheberGaym UNICEF 5 Dr. NeeleshKapoor IPE Global 6 Dr.VikasYadav/ Deepti Singh Jhpiego 7 Nikhil Prakash NHSRC 8 Dr. Anil Kandukuri NHSRC 9 Dr. Salima Bhatia, Sr. Consultant MoHFW 10 Dr. Tarun Singh Sodha, Consultant MoHFW 11 Dr. JyotiBaghel, JrConsultant MoHFW 12 Additional Experts (as nominated by MH Division) Group II – Focus on Child Health Components 1 Dr. Ajay Khera DC (Child Health- I/C), MoHFW 2 Dr. J.N. Srivastav NHSRC 3 Dr. Prabhakar DC (Child Health), MoHFW 4 Dr. Paul Francis/ Dr. Amrita Kansal WHO 5 Dr. Gagan Gupta UNICEF 6 Dr. Harish Kumar IPE Global 7 Dr. RenuSrivastav IPE Global 8 Dr. VikasYadav/ Deepti Singh Jhpiego	2	Dr. J.N. Srivastav	NHSRC			
5 Dr. NeeleshKapoor IPE Global 6 Dr.VikasYadav/ Deepti Singh Jhpiego 7 Nikhil Prakash NHSRC 8 Dr. Anil Kandukuri NHSRC 9 Dr. Salima Bhatia, Sr. Consultant MoHFW 10 Dr. Tarun Singh Sodha, Consultant MoHFW 11 Dr. JyotiBaghel, JrConsultant MoHFW 12 Additional Experts (as nominated by MH Division) Group II – Focus on Child Health Components 1 Dr. Ajay Khera DC (Child Health- I/C), MoHFW 2 Dr. J.N. Srivastav NHSRC 3 Dr. Prabhakar DC (Child Health), MoHFW 4 Dr. Paul Francis/ Dr. Amrita Kansal WHO 5 Dr. Gagan Gupta UNICEF 6 Dr. Harish Kumar IPE Global 7 Dr. RenuSrivastav IPE Global 8 Dr. VikasYadav/ Deepti Singh Jhpiego	3	Dr. Paul Francis/ Dr. Amrita Kansal	WHO			
6 Dr.VikasYadav/ Deepti Singh Jhpiego 7 Nikhil Prakash NHSRC 8 Dr. Anil Kandukuri NHSRC 9 Dr. Salima Bhatia, Sr. Consultant MoHFW 10 Dr. Tarun Singh Sodha, Consultant MoHFW 11 Dr. JyotiBaghel, JrConsultant MoHFW 12 Additional Experts (as nominated by MH Division) Group II – Focus on Child Health Components 1 Dr. Ajay Khera DC (Child Health- I/C), MoHFW 2 Dr. J.N. Srivastav NHSRC 3 Dr. Prabhakar DC (Child Health), MoHFW 4 Dr. Paul Francis/ Dr. Amrita Kansal WHO 5 Dr. Gagan Gupta UNICEF 6 Dr. Harish Kumar IPE Global 7 Dr. RenuSrivastav IPE Global 8 Dr. VikasYadav/ Deepti Singh Jhpiego	4	Dr. AsheberGaym	UNICEF			
7 Nikhil Prakash NHSRC 8 Dr. Anil Kandukuri NHSRC 9 Dr. Salima Bhatia, Sr. Consultant MoHFW 10 Dr. Tarun Singh Sodha, Consultant MoHFW 11 Dr. JyotiBaghel, JrConsultant MoHFW 12 Additional Experts (as nominated by MH Division) Group II – Focus on Child Health Components 1 Dr. Ajay Khera DC (Child Health- I/C), MoHFW 2 Dr. J.N. Srivastav NHSRC 3 Dr. Prabhakar DC (Child Health), MoHFW 4 Dr. Paul Francis/ Dr. Amrita Kansal WHO 5 Dr. Gagan Gupta UNICEF 6 Dr. Harish Kumar IPE Global 7 Dr. RenuSrivastav IPE Global 8 Dr. VikasYadav/ Deepti Singh Jhpiego	5	Dr. NeeleshKapoor	IPE Global			
8 Dr. Anil Kandukuri NHSRC 9 Dr. Salima Bhatia, Sr. Consultant MoHFW 10 Dr. Tarun Singh Sodha, Consultant MoHFW 11 Dr. JyotiBaghel, JrConsultant MoHFW 12 Additional Experts (as nominated by MH Division) Group II – Focus on Child Health Components 1 Dr. Ajay Khera DC (Child Health- I/C), MoHFW 2 Dr. J.N. Srivastav NHSRC 3 Dr. Prabhakar DC (Child Health), MoHFW 4 Dr. Paul Francis/ Dr. Amrita Kansal WHO 5 Dr. Gagan Gupta UNICEF 6 Dr. Harish Kumar IPE Global 7 Dr. RenuSrivastav IPE Global 8 Dr. VikasYadav/ Deepti Singh Jhpiego	6	Dr.VikasYadav/ Deepti Singh	Jhpiego			
9 Dr. Salima Bhatia, Sr. Consultant MoHFW 10 Dr. Tarun Singh Sodha, Consultant MoHFW 11 Dr. JyotiBaghel, JrConsultant MoHFW 12 Additional Experts (as nominated by MH Division) Group II – Focus on Child Health Components 1 Dr. Ajay Khera DC (Child Health- I/C), MoHFW 2 Dr. J.N. Srivastav NHSRC 3 Dr. Prabhakar DC (Child Health), MoHFW 4 Dr. Paul Francis/ Dr. Amrita Kansal WHO 5 Dr. Gagan Gupta UNICEF 6 Dr. Harish Kumar IPE Global 7 Dr. RenuSrivastav IPE Global 8 Dr. VikasYadav/ Deepti Singh Jhpiego	7	Nikhil Prakash	NHSRC			
10 Dr. Tarun Singh Sodha, Consultant MoHFW 11 Dr. JyotiBaghel, JrConsultant MoHFW 12 Additional Experts (as nominated by MH Division) Group II – Focus on Child Health Components 1 Dr. Ajay Khera DC (Child Health-I/C), MoHFW 2 Dr. J.N. Srivastav NHSRC 3 Dr. Prabhakar DC (Child Health), MoHFW 4 Dr. Paul Francis/ Dr. Amrita Kansal WHO 5 Dr. Gagan Gupta UNICEF 6 Dr. Harish Kumar IPE Global 7 Dr. RenuSrivastav IPE Global 8 Dr. VikasYadav/ Deepti Singh Jhpiego	8	Dr. Anil Kandukuri	NHSRC			
11 Dr. JyotiBaghel, JrConsultant MoHFW 12 Additional Experts (as nominated by MH Division) Group II – Focus on Child Health Components 1 Dr. Ajay Khera DC (Child Health- I/C), MoHFW 2 Dr. J.N. Srivastav NHSRC 3 Dr. Prabhakar DC (Child Health), MoHFW 4 Dr. Paul Francis/ Dr. Amrita Kansal WHO 5 Dr. Gagan Gupta UNICEF 6 Dr. Harish Kumar IPE Global 7 Dr. RenuSrivastav IPE Global 8 Dr. VikasYadav/ Deepti Singh Jhpiego	9	Dr. Salima Bhatia, Sr. Consultant	MoHFW			
12 Additional Experts (as nominated by MH Division) Group II – Focus on Child Health Components 1 Dr. Ajay Khera DC (Child Health- I/C), MoHFW 2 Dr. J.N. Srivastav NHSRC 3 Dr. Prabhakar DC (Child Health), MoHFW 4 Dr. Paul Francis/ Dr. Amrita Kansal WHO 5 Dr. Gagan Gupta UNICEF 6 Dr. Harish Kumar IPE Global 7 Dr. RenuSrivastav IPE Global 8 Dr. VikasYadav/ Deepti Singh Jhpiego	10	Dr. Tarun Singh Sodha, Consultant	MoHFW			
Group II – Focus on Child Health Components 1 Dr. Ajay Khera DC (Child Health- I/C), MoHFW 2 Dr. J.N. Srivastav NHSRC 3 Dr. Prabhakar DC (Child Health), MoHFW 4 Dr. Paul Francis/ Dr. Amrita Kansal WHO 5 Dr. Gagan Gupta UNICEF 6 Dr. Harish Kumar IPE Global 7 Dr. RenuSrivastav IPE Global 8 Dr. VikasYadav/ Deepti Singh Jhpiego	11	Dr. JyotiBaghel, JrConsultant	MoHFW			
1 Dr. Ajay Khera DC (Child Health- I/C), MoHFW 2 Dr. J.N. Srivastav NHSRC 3 Dr. Prabhakar DC (Child Health), MoHFW 4 Dr. Paul Francis/ Dr. Amrita Kansal WHO 5 Dr. Gagan Gupta UNICEF 6 Dr. Harish Kumar IPE Global 7 Dr. RenuSrivastav IPE Global 8 Dr. VikasYadav/ Deepti Singh Jhpiego	12	Additional Experts (as nominated by	MH Division)			
2 Dr. J.N. Srivastav NHSRC 3 Dr. Prabhakar DC (Child Health), MoHFW 4 Dr. Paul Francis/ Dr. Amrita Kansal WHO 5 Dr. Gagan Gupta UNICEF 6 Dr. Harish Kumar IPE Global 7 Dr. RenuSrivastav IPE Global 8 Dr. VikasYadav/ Deepti Singh Jhpiego	Gro	oup II – Focus on Child Health Com	ponents			
 Dr. Prabhakar DC (Child Health), MoHFW Dr. Paul Francis/ Dr. Amrita Kansal WHO Dr. Gagan Gupta UNICEF Dr. Harish Kumar IPE Global Dr. RenuSrivastav IPE Global Dr. VikasYadav/ Deepti Singh Jhpiego 	1	Dr. Ajay Khera	DC (Child Health- I/C), MoHFW			
4 Dr. Paul Francis/ Dr. Amrita Kansal WHO 5 Dr. Gagan Gupta UNICEF 6 Dr. Harish Kumar IPE Global 7 Dr. RenuSrivastav IPE Global 8 Dr. VikasYadav/ Deepti Singh Jhpiego	2	Dr. J.N. Srivastav	NHSRC			
 Dr. Gagan Gupta UNICEF Dr. Harish Kumar IPE Global Dr. RenuSrivastav Dr. VikasYadav/ Deepti Singh Jhpiego 	3	Dr. Prabhakar	DC (Child Health), MoHFW			
6 Dr. Harish Kumar IPE Global 7 Dr. RenuSrivastav IPE Global 8 Dr. VikasYadav/ Deepti Singh Jhpiego	4	Dr. Paul Francis/ Dr. Amrita Kansal	WHO			
7 Dr. RenuSrivastav IPE Global 8 Dr. VikasYadav/ Deepti Singh Jhpiego	5	Dr. Gagan Gupta	UNICEF			
8 Dr. VikasYadav/ Deepti Singh Jhpiego	6	Dr. Harish Kumar	IPE Global			
	7	Dr. RenuSrivastav	IPE Global			
9 Nikhil Prakash NHSRC	8	Dr. VikasYadav/ Deepti Singh	Jhpiego			
	9	Nikhil Prakash	NHSRC			

National Quality Assurance Standards for District Hospital	1
Introduction to National Quality Assurance Standards	3
National Quality Assurance Standards for district hospital	5
Components of Quality Measurement System and their Intent	9
Assessment Protocol	11
Intent of Standards & Measurable Elements	17
Intent of standards and Measurable elements for District Hospital	19
Bibliography	51
Index	57



NATIONAL QUALITY ASSURANCE STANDARDS FOR DISTRICT HOSPITAL

Often, measuring the quality in health facilities has never been easy, more so, in Public Health Facilities. We have had quality frame-work and Quality Standards & linked measurement system, globally and as well as in India. The proposed system has incorporated best practices from the contemporary systems, and contextualized them for meeting the needs of Public Health System in the country.

The system draws considerably from the guidelines (more than one hundred fifty in number), Standards and Texts on the Quality in Healthcare and Public health system, which ranges from ISO 9001 based system to healthcare specific standards such as JCI, IPHS, etc. Operational Guidelines for National Health Programmes and schemes have also been consulted.

We do realise that there would always be some kind of 'trade-off', when measuring the quality. One may have short and simple tools, but that may not capture all micro details. Alternatively one may devise all-inclusive detailed tools, encompassing the micro-details, but the system may become highly complex and difficult to apply across Public Health Facilities in the country.

Another issue needed to be addressed is having some kind of universal applicability of the quality measurement tools, which are relevant and practical across the states. Therefore, proposed system has flexibility to cater for differential baselines and priorities of the states.

Following are salient features of the proposed quality system:

- Comprehensiveness The proposed system is all inclusive and captures all aspects of quality of care
 within the eight areas of concern. The departmental check-lists transposed within Quality Standards, and
 commensurate measurable elements provide an exhaustive matrix to capture all aspects of quality of care
 at the Public Health Facilities.
- 2. Contextual The proposed system has been developed primarily for meeting the requirements of the Public Health Facilities; since Public Hospitals have their own processes, responsibilities and peculiarities, which are very different from 'for-profit' sector. For instance, there are standards for providing free drugs, ensuring availability of clean linen, etc. which may not be relevant for other hospitals.
- **3. Contemporary** Contemporary Quality standards such as NABH, ISO and JCI, and Quality improvement tools such as Six Sigma, Lean and CQI have been consulted and their relevant practices have been incorporated.
- 4. User Friendly The Public Health System requires a credible Quality system. It has been endeavour of the team to avoid complex language and jargon. So that the system remains user-friendly to enable easy understanding and implementation by the service providers. Checklists have been designed to be user-friendly with guidance for each checkpoint. Scoring system has been made simple with uniform scoring rules and weightage. Additionally, a formula fitted excel sheet tool has been provided for the convenience, and also to avoid calculation errors.
- 5. Evidence based The Standards have been developed after consulting vast knowledge resource available on the quality. All respective operational and technical guidelines related to RMNCH+A and National Health Programmes have been factored in.

- 6. Objectivity Ensuring objectivity in measurement of the Quality has always been a challenge. Therefore in the proposed quality system, each Standard is accompanied with measurable elements & Checkpoints to measure compliance to the standards. Checklists have been developed for various departments, which also captures inter-departmental variability for the standards. At the end of assessment, there would be numeric scores, bringing out the quality of care in a snap-shot, which can be used for monitoring, as well as for inter-hospital/ inter-state(s) comparison.
- 7. Flexibility The proposed system has been designed in such a way that states and Health Facilities can adapt the system according to their priorities and requirements. State or facilities may pick some of the departments or group of services in the initial phase for Quality improvement. As baseline differs from state to state, checkpoints may either be made essential or desirable, as per availability of resources. Desirable checkpoints will be counted in arriving at the score, but this may not withhold its certification, if compliance is still not there. In this way the proposed system provides flexibility, as well as 'road-map'.
- **8. Balanced** All three components of Quality Structure, process & outcome, have been given due weightage.
- **9. Transparency** All efforts have been made to ensure that the measurement system remains transparent, so that assessee and assessors have similar interpretation of each checkpoint.
- **10. Enabler** Though standards and checklists are primarily meant for the assessment, it can also be used as a 'road-map' for improvement.

	Area of Concern - A: Service Provision
Standard A1	The facility provides curative services
Standard A2	The facility provides RMNCHA services
Standard A3	The facility provides diagnostic services
Standard A4	The facility provides services as mandated in National Health Programmes/State Scheme.
Standard A5	The facility provides support services
Standard A6	Health services provided at the facility are appropriate to community needs.
	Area of Concern - B: Patient Rights
Standard B1	The facility provides information to care seekers, attendants & community about the available services and their modalities.
Standard B2	Services are delivered in a manner that is sensitive to gender, religious and cultural needs, and there are no barriers on account of physical economic, cultural or social reasons.
Standard B3	The facility maintains privacy, confidentiality & dignity of patient, and has a system for guarding patient related information.
Standard B4	The facility has defined and established procedures for informing patients about the medical condition, and involving them in treatment planning, and facilitates informed decision making.
Standard B5	The facility ensures that there are no financial barriers to access, and that there is financial protection given from the cost of hospital services.
Standard B6	The facility has defined framework for ethical management including dilemmas confronted during delivery of services at public health facilities.
	Area of Concern - C: Inputs
Standard C1	The facility has infrastructure for delivery of assured services, and available infrastructure meets the prevalent norms.
Standard C2	The facility ensures the physical safety of the infrastructure.
Standard C3	The facility has established Programme for fire safety and other disaster.
Standard C4	The facility has adequate qualified and trained staff, required for providing the assured services to the current case load.
Standard C5	The facility provides drugs and consumables required for assured list of services.
Standard C6	The facility has equipment & instruments required for assured list of services.
Standard C7	The facility has a defined and established procedure for effective utilization, evaluation and augmentation of competence and performance of staff

	Area of Concern - D: Support Services
Standard D1	The facility has established Programme for inspection, testing and maintenance and calibration of Equipment.
Standard D2	The facility has defined procedures for storage, inventory management and dispensing of drugs in pharmacy and patient care areas.
Standard D3	The facility provides safe, secure and comfortable environment to staff, patients and visitors.
Standard D4	The facility has established Programme for maintenance and upkeep of the facility.
Standard D5	The facility ensures 24 X 7 water and power backup as per requirement of service delivery, and support services norms.
Standard D6	Dietary services are available as per service provision and nutritional requirement of the patients.
Standard D7	The facility ensures clean linen to the patients.
Standard D8	The facility has defined and established procedures for promoting public participation in management of hospital transparency and accountability.
Standard D9	Hospital has defined and established procedures for Financial Management.
Standard D10	The facility is compliant with all statutory and regulatory requirement imposed by local, state or central government.
Standard D11	Roles $\&$ Responsibilities of administrative and clinical staff are determined as per govt. regulations and standards operating procedures.
Standard D12	The facility has established procedure for monitoring the quality of outsourced services and adheres to contractual obligations.
	Area of Concern - E: Clinical Services
Standard E1	The facility has defined procedures for registration, consultation and admission of patients.
Standard E2	The facility has defined and established procedures for clinical assessment and reassessment of the patients.
Standard E3	The facility has defined and established procedures for continuity of care of patient and referral.
Standard E4	The facility has defined and established procedures for nursing care.
Standard E5	The facility has a procedure to identify high risk and vulnerable patients.
Standard E6	The facility follows standard treatment guidelines defined by state/Central government for prescribing the generic drugs & their rational use.
Standard E7	The facility has defined procedures for safe drug administration.
Standard E8	The facility has defined and established procedures for maintaining, updating of patients' clinical records and their storage.
Ctandard EO	
Standard E9	The facility has defined and established procedures for discharge of patient.
Standard E10	The facility has defined and established procedures for discharge of patient. The facility has defined and established procedures for intensive care.
Standard E10	The facility has defined and established procedures for intensive care. The facility has defined and established procedures for Emergency Services and Disaster

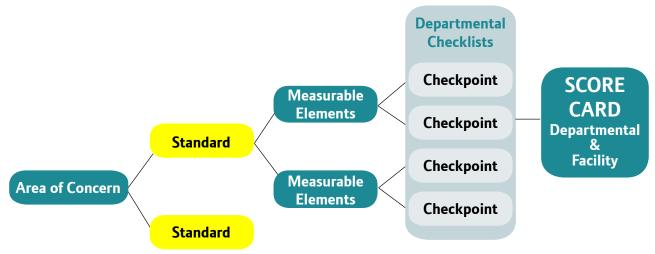
Standard E14	The facility has established procedures for Anaesthetic Services.
Standard E15	The facility has defined and established procedures of Operation theatre services.
Standard E16	The facility has defined and established procedures for end of life care and death.
Maternal & Child	l Health Services
Standard E17	The facility has established procedures for Antenatal care as per guidelines.
Standard E18	The facility has established procedures for Intranatal care as per guidelines .
Standard E19	The facility has established procedures for postnatal care as per guidelines .
Standard E20	The facility has established procedures for care of new born, infant and child as per guidelines.
Standard E21	The facility has established procedures for abortion and family planning as per government guidelines and law.
Standard E22	The facility provides Adolescent Reproductive and Sexual Health services as per guidelines.
National Health	Programmes
Standard E23	The facility provides National health Programme as per operational/Clinical Guidelines.
	Area of Concern - F: Infection Control
Standard F1	The facility has infection control Programme and procedures in place for prevention and measurement of hospital associated infection.
Standard F2	The facility has defined and Implemented procedures for ensuring hand hygiene practices and antisepsis.
Standard F3	The facility ensures standard practices and materials for Personal protection.
Standard F4	The facility has standard procedures for processing of equipment and instruments.
Standard F5	Physical layout and environmental control of the patient care areas ensures infection prevention.
Standard F6	The facility has defined and established procedures for segregation, collection, treatment and disposal of Bio Medical and hazardous Waste.
	Area of Concern - G: Quality Management
Standard G1	The facility has established organizational framework for quality improvement.
Standard G2	The facility has established system for patient and employee satisfaction.
Standard G3	The facility has established internal and external quality assurance Programmes wherever it is critical to quality.
Standard G4	The facility has established, documented implemented and maintained Standard Operating Procedures for all key processes and support services.
Standard G5	The facility maps its key processes and seeks to make them more efficient by reducing non value adding activities and wastages
Standard G6	The facility has established system of periodic review as internal assessment, medical & death audit and prescription audit.
Standard G7	The facility has defined Mission, Values, Quality policy and Objectives, and prepares a strategic plan to achieve them.

Standard G8	The facility seeks continually improvement by practicing Quality methods and tools.		
Standard G9	The facility has defined, approved and communicated Risk Management framework for existing and potential risks.		
Standard G10	The facility has established procedures for assessing, reporting, evaluating and managing risk as per Risk Management Plan		
Area of Concern - H : Outcome Indicator			
	Area of concern 11. Outcome maleator		
Standard H1	The facility measures Productivity Indicators and ensures compliance with State/National benchmarks.		
Standard H1 Standard H2			
	The facility measures Productivity Indicators and ensures compliance with State/National benchmarks.		

The main pillars of Quality Measurement Systems are Quality Standards. These standards have been defined for various level of facilities. The Standards have been grouped within the eight **Areas of Concern**. Each Standard further has specific **Measurable Elements**. These standards and measurable elements are checked in each department of a health facility through department specific **Checkpoints**. All Checkpoints for a department are collated, and together they form assessment tool called **'Checklist'**. Scored/ filled-in Checklists would generate scorecards.

Functional relationship between quality standards, measurable elements, check-points and check-list is shown in Figure 1.

Figure 1: Functional Relationship between Components of Quality Measurement System



Following are the area of concern in a health facility:

- 1. Service Provision
- 2. Patient Rights
- 3. Inputs
- 4. Support Services
- 5. Clinical Services
- 6. Infection Control
- 7. Quality Management
- 8. Outcome





A. General Principles

Assessment of the Quality at Public Health Facilities is based on general principles of integrity, confidentiality, objectivity and Replicability -

- 1. Integrity Assessors and persons managing assessment programmes should
 - Perform their work with honesty, diligence and responsibility
 - Demonstrate their competence while performing assessment
 - Performance assessment in an impartial manner
 - Remain fair and unbiased in their findings
- **2. Fair Presentation** Assessment findings should represent the assessment activities truthfully and accurately. Any unresolved diverging opinion should between assessors and assesses should be reported.
- **3. Confidentiality-** Assessors should ensure that information acquired by them during the course of assessment is not shared with any authorised person including media. The information should not be used for personal gain.
- **4. Independence-** Assessors should be independent to the activity that they are assessing and should act in a manner that is free from bias and conflict of interest. For internal assessment, the assessor should not assess his or her own department and process. After the assessment, assessor should handhold to guide the service providers for closing the gap and improving the services.
- **5. Evidence based approach** Conclusions should be arrived based on evidences, which are objective, verifiable and reproducible.

B. Planning Assessment Activities

Following assessment activities are undertaken at different level -

- 1. Internal Assessment at the facility level— A continuous process of assessment within the facility by internal assessors.
- 2. Assessment by District and State Quality Assurance Units
- 3. Accreditation assessment Assessment by national assessors for the purpose for certification/ accreditation.

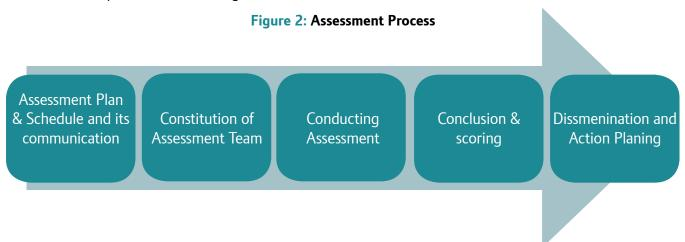
Internal Assessment- Internal assessment is a continuous process and integral part of facility based Quality assurance program. Assessing all departments in a health facility every month may not be possible. The hospital should prepare a quarterly assessment schedule. It needs to be ensured that every department would be assessed and scored at least once in a quarter. This plan should be prepared in consultation with respective departments. Quality team at the facility can also prioritize certain departments, where quality of services has been a cause of concern.

For internal assessment, the Hospital Quality Team should appoint a coordinator, preferably the hospital manager or quality manger, whose main responsibilities are given below -

- 1. Preparing assessment plan and schedule
- 2. Constitute an assessment team for internal assessment
- 3. Arrange stationary (forms & formats) for internal assessment
- 4. Maintenance of assessment records
- 5. Communicating and coordinating with departments

- 6. Monitor & review the internal assessment programme
- 7. Disseminate the findings of internal assessment
- 8. Preparation of action plan in coordination with quality team and respective departments.

Assessment by DQAU/SQAU – DQAU and SQAU are also responsible for undertaking an independent quality assessment of a health facility. Facilities having poor quality indicators would have priority in the assessment programme. Visit for the assessment should also be utilised for building facility level capacity of quality assurance and handholding. Efforts should be made to ensure that all departments of the hospital have been assessed during one visit. Assessment process is shown in Figure 2.



C. Constituting assessment team

Assessment team should be constituted according to the scope of assessment i.e. departments to be assessed. Team assessing clinical department should have at least one person form clinical domain preferably a doctor, assessing patient care departments. Indoor departments should also have one nursing staff in the team. It would be preferable to have a multidisciplinary team having at least one doctor and one nurse during the external assessment. As DQAU/SQAU may not have their own capacity for arranging all team members internally, a person form another hospital may be nominated to be part of the assessment team. However, it needs to be ensured that person should not assess his/her own department and there is no conflict of interest. For external assessment, the team members should have undergone the assessors' training.

D. Preparing assessment schedule

Assessment schedule is micro-plan for conducting assessment. It constitutes of details regarding departments, date, timing, etc. Assessment schedule should be prepared beforehand and shared with respective departments.

E. Performing Assessment –

- i. Pre-assessment preparation Team leader of the assessment team should ensure that assessment schedule has been communicated to respective departments. Team leader should assign the area of responsibility to each team member, according to the schedule and competency of the members.
- ii. Opening meeting A short opening meeting with the assessee's department or hospital should be conducted for introduction, aims & objective of the assessment and role clarity.
- iii. Reviewing documents The available records and documents such as SOPs, BHT, Registers, etc should be reviewed.

F. Communication during assessment

Behaviours and communication of the assessors should be polite and empathetic. Assessment should be fact finding exercise and not a fault finding exercise. Conflicts should be avoided.

G. Using checklists

Checklists are the main tools for the assessment. Hence, familiarity with the tools would be important -

Figure 3: Sample checklist*.						
	Checklist for Accident & Emergency					
Reference No.	Measurement Element	Checkpoint	Compli- ance	Assess- ment Method	Means of Verification	
b	AR	EA OF CONCERN - A SERV	ICE PROV	ISION	T	
Standard A1	The facility provides Co	rative Services			u	
ME A1.1.	The facility provides General Medicine services	Availability of Emergency Medical Procedures	, g	SI/OB h	Poisoning, Snake Bite, CVA, Acute MI, ARF, Hypovolumic Shock, Dysnea, Unconsious Patients	
ME A1.2.	The facility provides General Surgery services	Availability of Emergency Surgical Procedures		SI/OB	Appendicitis, Rupture spleen, Intestinal Obstruction, Assault Injuries, perforation, Burns	
ME A1.3.	the facility provides Obstetrics & Gynaecology Services	Availability of Emergency Obstertics & Gynaecology Procedures		SI/OB	APH, PPH, Eclampsia, Obstructed labour, Septic abortion, Emergency Contraceptives	
ME A1.4.		Availability of emergency Pediatric procedures		SI/OB	ARI, Diarrheal diseases, Hypothermia, PEM, reucitation	

^{* -} ME denotes measurable elements of a standard, for which details have been provided in the Annexure 'A'.

- a) Header of the checklist denotes the name of department for which checklist is intended.
- b) The horizontal bar in grey colour contains the name of the Area of concern for which the underlying standards belong.
- c) Extreme left column of checklist in blue colour contain the reference no. of Standard and Measurable Elements, which can used for the identification and traceability of the standard. When reporting or quoting, reference no of the standard and measurable element should also be mentioned.
- d) Yellow horizontal bar contains the statement of standard which is being measured. There are a total of seventy standards, but all standards may not be applicable to every department, so only relevant standards are given in yellow bars in the checklists.
- e) Second column contains text of the measurable element for the respective standard. Only applicable measurable elements of a standard are shown in the checklists. Therefore, all measurable elements under a standard are not there in the departmental check-lists. They have been excluded because they are not relevant to that department.
- f) Next right to measurable elements are given the check points to measure the compliance to respective measurable element and the standard. It is the basic unit of measurement, against which compliance is checked and the score is awarded.
- g) Right next to Checkpoint is a blank column for noting the findings of assessment, in term of Compliance Full, Partial or and Non Compliance.
- h) Next to compliance column is the assessment method column. This denotes the 'HOW' to gather the information. Generally, there are four primary methods for assessment SI means staff interview, OB means observation, RR means record review & PI Patient Interview.
- i) Column next to assessment method contains means of verification. It denotes what to see at a Checkpoint. It may be list of equipment or procedures to be observed, or question you have to ask or some benchmark, which could be used for comparison, or reference to some other guideline or legal document. It has been left blank, as the check point is self-explanatory.

Assessor should gather information and evidences to assess compliance to the requirement of measurable element and checkpoints at Health Facility being assessed. Information can be gathered by following four methods

- Observation Compliance to many of the measurable elements can be assessed by directly observing the articles, processes
 and surrounding environment. Few examples are given below
 - a) Enumeration of articles like equipment, drugs, etc
 - b) Displays of signages, work instructions, important information
 - c) Facilities patient amenities, ramps, complaint-box, etc.
 - d) Environment cleanliness, loose-wires, seepage, overcrowding, temperature control, drains, etc
 - e) Procedures like measuring BP, counselling, segregation of biomedical waste,


- ii. Record Review It may not be possible to observe all clinical procedures. Records also generate objective evidences, which need to be triangulated with finding of the observation. For example on the day of assessment, drug tray in the labour room may have adequate quantity of Oxytocin, but if review of the drug expenditure register reveals poor consumption pattern of Oxytocin, then more enquiries would be required to ascertain on the adherence to protocols in the labour room. Examples of the record review are given below
 - a) Review of clinical records delivery note, anaesthesia note, maintenance of treatment chart, operation notes, etc.
 - b) Review of department registers like admission registers, handover registers, expenditure registers, etc.
 - c) Review of licenses, formats for legal compliances like Blood bank license and Form 'F' for PNDT
 - d) Review of SOPs for adequacy and process
 - e) Review of monitoring records TPR chart, Input/output chart, culture surveillance report, calibration records, etc
 - f) Review of department data and indicators
- iii. Staff interview –Interaction with the staff helps in assessing the knowledge and skill level, required for performing job functions.

Examples -

- a) Competency testing Quizzing the staff on knowledge related to their job
- b) Demonstration Asking staff to demonstrate certain activities like hand-washing technique, new born resuscitation, etc.
- c) Awareness Asking staff about awareness off patients' right, quality policy, handling of high alerts drugs, etc.
- d) Attitude about patient's dignity and gender issues.
- e) Feedback about adequacy of supplies, problems in performing work, safety issues, etc.
- iv. Patient / Client Interview— Interaction with patients/clients may be useful in getting information about quality of services and their experience in the hospital. It gives us users' perspective. It should include
 - a) Feedback on quality of services staff behaviour, food quality, waiting times, etc.
 - b) Out of pocket expenditure incurred during the hospitalisation
 - c) Effective of communication like counselling services and self drug administration

Assessor may use one these method to asses certain measurable element. Suggestive methods have been given in the Assessment method column against each checkpoint Means of verification has been given against each checkpoint. Normal flow of gathering information assessment would be as given in Figure 4 -

Figure 4: Flow of Information



H. Assessment conclusion

After gathering information and evidence for measurable elements, assessors should arrive at a conclusion for extent of compliance - full, partial or non-compliance for each of the checkpoints. If the information and evidence collected gives an impression of not fully meeting the requirements, it could be given 'Partial compliance', provided there some evidences pointing towards the complaince. Non-compliance should be given of none or very few of the requirements are being met.

After arriving on conclusion, assessor should mark 'C' for compliance, 'P' for partial compliance and 'N' for non-compliance in Compliance column.



INTENT OF STANDARDS & MEASURABLE ELEMENTS

AREA OF CONCERN - A: SERVICE PROVISION

Overview

Apart from the curative services that district hospitals provides, Public hospitals are also mandated to provide preventive and promotive services. Reproductive and Child Health services are now grouped as RMNCH+A, which are major chunk of the services. These services are also priority for the government, so as to have direct impact on the key indicators such as MMR and IMR.

This area of concern measures availability of services. "Availability" of functional services means service is available to end-users because mere availability of infrastructure or human resources does not always ensure into availability of the services. For example, a facility may have functional OT, Blood Bank, and availability of Obstetrician and Anaesthetist, but it may not be providing CEmOC services on 24x7 basis. The facility may have functional Dental Clinic, but if there are hardly any procedures undertaken at the clinic, it may be assumed that the services are either not available or non-accessible to users. Compliance to these standards and measurable elements should be checked, preferably by observing delivery of the services, review of records and checking utilisation of the service.

Compliance to following standards ensures that the health facility is addressing this area of concern:

STANDARD A1 THE FACILITY PROVIDES CURATIVE SERVICES	The standard would include availability of OPD consultation, Indoor services and Surgical procedures, Intensive care and Emergency Care under different specialities e.g. Medicine, Surgery, Orthopaedics, Paediatrics etc. Each measurable element under this standard measures one speciality across the departments. For Example, ME A1.2 measures availability of emergency surgical procedures in Accident & Emergency department, availability of General surgery clinic at OPD, Availability of surgical procedures in Operation theatre and availability of indoors services for surgery patients in wards.
STANDARD A2 THE FACILITY PROVIDES RMNCHA SERVICES	This standard measures availability of Reproductive, Maternal, Newborn, Child and Adolescent services in different departments of the hospital. Each aspect of RMNCH+A services is covered by one measurable element of this standard.
STANDARD A3 THE FACILITY PROVIDES DIAGNOSTIC SERVICES	It covers availability of Laboratory, Radiology and other diagnostics services in the respective departments.
STANDARD A4 THE FACILITY PROVIDES SERVICES AS MANDATED IN NATIONAL HEALTH PROGRAMMES/ STATE SCHEME	This standard measures availability of the services at health facility under different National Health Programmes such as RNTCP, NVBDCP, etc. One Measurable element has been assigned to each National Health Programme.
STANDARD A5 THE FACILITY PROVIDES SUPPORT SERVICES	The standard measures availability of support services like dietary, laundry and housekeeping services at the facility.
STANDARD A6 HEALTH SERVICES PROVIDED AT THE FACILITY ARE APPROPRIATE TO COMMUNITY NEEDS	The standard mandates availability of the services according to specific local health needs. Different geographical area may have certain health problems, which are prevalent locally.

Measurable Elements

	Area of Concern - A: Measurable Elements Service Provision
Standard A1	The facility provides Curative Services
ME A1.1	The facility provides General Medicine services
ME A1.2	The facility provides General Surgery services
ME A1.3	The facility provides Obstetrics & Gynaecology Services
ME A1.4	The facility provides Paediatric Services
ME A1.5	The facility provides Ophthalmology Services
ME A1.6	The facility provides ENT Services
ME A1.7	The facility provides Orthopaedics Services
ME A1.8	The facility provides Skin & VD Services
ME A1.9	The facility provides Psychiatry Services
ME A1.10	The facility provides Dental Treatment Services
ME A1.11	The facility provides AYUSH Services
ME A1.12	The facility provides Physiotherapy Services
ME A1.13	The facility provides services for OPD procedures
ME A1.14	Services are available for the time period as mandated
ME A1.15	The facility provides services for Super specialties, as mandated
ME A1.16	The facility provides Accident & Emergency Services
ME A1.17	The facility provides Intensive care Services
ME A1.18	The facility provides Blood bank & transfusion services
Standard A2	The facility provides RMNCHA Services
ME A2.1	The facility provides Reproductive health Services
ME A2.2	The facility provides Maternal health Services
ME A2.3	The facility provides Newborn health Services
ME A2.4	The facility provides Child health Services
ME A2.5	The facility provides Adolescent health Services
Standard A3	The facility provides diagnostic Services
ME A3.1	The facility provides Radiology Services
ME A3.2	The facility provides Laboratory Services
ME A3.3	The facility provides other diagnostic services, as mandated
Standard A4	The facility provides services as mandated in National Health Programmes/State Scheme
ME A4.1	The facility provides services under National Vector Borne Disease Control Programme as per guidelines
ME A4.2	The facility provides services under Revised National TB Control Programme as per guidelines
ME A4.3	The facility provides services under National Leprosy Eradication Programme as per guidelines
ME A4.4	The facility provides services under National AIDS Control Programme as per guidelines

ME A4.5	The facility provides services under National Programme for control of Blindness as per guidelines
ME A4.6	The facility provides services under Mental Health Programme as per guidelines
ME A4.7	The facility provides services under National Programme for the health care of the elderly as per guidelines
ME A4.8	The facility provides services under National Programme for Prevention and control of Cancer, Diabetes, Cardiovascular diseases & Stroke (NPCDCS) as per guidelines
ME A4.9	The facility provides services under Integrated Disease Surveillance Programme as per Guidelines
ME A4.10	The facility provides services under National health Programme for deafness
ME A4.11	The facility provides services as per State specific health programmes
ME A4.12	The facility provides services as per Rashtriya Bal Swasthya Karykram
Standard A5	The facility provides support services
ME A5.1	The facility provides dietary services
ME A5.2	The facility provides laundry services
ME A5.3	The facility provides security services
ME A5.4	The facility provides housekeeping services
ME A5.5	The facility ensures maintenance services
ME A5.6	The facility provides pharmacy services
ME A5.7	The facility has services of medical record department
ME A5.8	The facility provides mortuary services
Standard A6	Health services provided at the facility are appropriate to community needs
ME A6.1	The facility provides curatives & preventive services for the health problems and diseases, prevalent locally.
ME A6.2	There is a process for consulting community/or their representatives when planning or revising scope of services of the facility.

AREA OF CONCERN - B : PATIENT RIGHTS

Overview

Mere availability of services does not serve the purpose until the services are accessible to the users, and are provided with dignity and confidentiality. Access includes Physical access as well as financial access. The Government has launched many schemes, such as JSSK, RBSK and RBSY, for ensuring that the service packages are available cashless to different targeted groups. There are evidences to suggest that patients' experience and outcome improves, when they are involved in the care. So availability of information is critical for access as well as enhancing patients' satisfaction. Patients' rights also include that health services give due consideration to patients' cultural and religious preferences.

Brief description of the standards under this area of concern are given below:

STANDARD B1

THE FACILITY PROVIDES THE INFORMATION TO CARE SEEKERS, ATTENDANTS & COMMUNITY ABOUT THE AVAILABLE SERVICES AND THEIR MODALITIES

Standard B1 measures availability of the information about services and their modalities to patients and visitors. Measurable elements under this standard check for availability of user-friendly signages, display of services available and user charges, citizen charter, enquiry desk and access to his/her clinical records.

STANDARD B2

SERVICES ARE DELIVERED IN A
MANNER THAT IS SENSITIVE TO
GENDER, RELIGIOUS AND CULTURAL
NEEDS, AND THERE ARE NO BARRIERS
ON ACCOUNT OF PHYSICAL ECONOMIC,
CULTURAL OR SOCIAL REASONS.

Standard B2 This standard ensure that the services are sensitive to gender, cultural and religious needs. This standard also measures the physical access, and disa ble-friendliness of the services, such as availability of ramps and disable friendly toilets. Last measurable element of this standard mandates for provision for affirmative action for vulnerable and marginalized patients like orphans, destitute, terminally ill patients, victims of rape and domestic violence so they can avail health care service with dignity and confidence at public hospitals.

STANDARD B3

THE FACILITY MAINTAINS PRIVACY, CONFIDENTIALITY & DIGNITY OF PATIENT, AND HAS A SYSTEM FOR GUARDING PATIENT RELATED INFORMATION Standard B3 This standard measures the patient friendliness of the services in terms of ensuring privacy, confidentiality and dignity. Measurable elements under this standard check for provisions of screens and curtains, confidentiality of patients' clinical information, behaviour of service providers, and also ensuring specific precautions to be taken, while providing care to patients with HIV infection, abortion, teenage pregnancy, etc.

STANDARD B4

THE FACILITY HAS DEFINED AND ESTABLISHED PROCEDURES FOR INFORMING PATIENTS ABOUT THE MEDICAL CONDITION, AND INVOLVING THEM IN TREATMENT PLANNING, AND FACILITATES INFORMED DECISION MAKING

Standard B4 This standard mandates that health facility has procedures of informing patients about their rights, and actively involves them in the decision-making about their treatment. Measurable elements in this standards look for practices such informed consent, dissemination of patient rights and how patients are communicated about their clinical conditions and options available. This standard also measures for procedure for grievance redressal. Compliance to these standards can be checked through review of records for consent, interviewing staff about their awareness of patients' rights, interviewing patients whether they had been informed of the treatment plan and available options.

STANDARD B5

THE FACILITY ENSURES THAT THERE IS NO FINANCIAL BARRIER TO ACCESS, AND THAT THERE IS FINANCIAL PROTECTION GIVEN FROM THE COST OF HOSPITAL SERVICES

Standard B5 This standard majorly checks that there are no financial barriers to the services. Measurable elements under this standard check for availability of drugs, diagnostics and transport free of cost under different schemes, and timely payment of the entitlements under JSY and Family planning incentives.

STANDARD B6

FACILITY HAS DEFINED FRAMEWORK FOR ETHICAL MANAGEMENT INCLUDING DILEMMAS CONFRONTED DURING DELIVERY OF SERVICES AT PUBLIC HEALTH FACILITIES Public Health faculties have been instituted for providing health care services for the larger good and welfare of community. Apart from providing health care services, the public health facilities have a statutory obligation to conduct medico-legal examinations, post-mortems, facilitate dispensation justice as required by the law, issuing medical certificates and implement government health policies. It is of utmost importance that public health facilities portray highest standards for ethical practices in clinical care and governance.

This standard requires the facility to adhere to Ethical norms, and a pre-defined code of conduct is followed by its staff. Preferably code of conducts should be communicated to the staff in form of written instructions. This may include do's and don't while performing their duties. These norms should broadly encompass provider's duty to sick, doing 'no-harm', keeping privacy, confidentiality and autonomy of patients, non-discrimination and equity. Ethical norms should be in consonance with Code of Medial Ethics and Code of Nursing ethics released by the Indian Medical Council and Indian Nursing Council respectively.

While providing the services, the providers may confront ethical dilemmas. These may arise from patient's refusal to receive treatment, withdrawal of life support, prescribing drugs that doctor found more effective but are not part of essential drug list, entertaining representatives of pharmaceuticals companies at workplace, sharing data with research purposes where consent has not been taken from patients, etc. to address these ethical dilemmas effectively and within the legal parameters, the health facility should develop and implement a framework to address ethical dilemmas.

Initially the facility should identify the situations, where ethical dilemma usually arise or have potential to arise. Second facility should appoint a person or group that will address such issues of ethical dilemma, and will endeavour to timely resolve it. The mechanism of referral of such issues to appointed person on group should be defined and effectively communicated to concerned staff. These standards are targeted for secondary and primary care public hospital; those are not usually not involved research activities. However, if any health care facility is involved in clinical or public health research activity, it should take formal approval for research ethics committee.

	Area of Concern - B: Measurable Elements Patient Rights		
Standard B1	The facility provides the information to care seekers, attendants & community about the available services and their modalities.		
ME B1.1	The facility has uniform and user-friendly signage system.		
ME B1.2	The facility displays the services and entitlements available in its departments.		
ME B1.3	The facility has established citizen charter, which is followed at all levels.		
ME B1.4	User charges are displayed and communicated to patients effectively.		
ME B1.5	Patients & visitors are sensitised and educated through appropriate IEC/BCC approaches.		
ME B1.6	Information is available in local language and easy to understand.		
ME B1.7	The facility provides information to patients and visitor through an exclusive set-up.		
ME B1.8	The facility ensures access to clinical records of patients to entitled personnel.		
Standard B2	Services are delivered in a manner that is sensitive to gender, religious and cultural needs, and there are no barriers on account of physical economic, cultural or social reasons.		
ME B2.1	Services are provided in manner that are sensitive to gender.		
ME B2.2	Religious and cultural preferences of patients and attendants are taken into consideration while delivering services.		
ME B2.3	Access to facility is provided without any physical barrier & friendly to people with disability.		
ME B2.4	There is no discrimination on basis of social & economic status of patients.		
ME B2.5	There is affirmative action to ensure that vulnerable sections can access services.		
Standard B3	The facility maintains privacy, confidentiality & dignity of patient, and has a system for guarding patient related information.		
ME B3.1	Adequate visual privacy is provided at every point of care.		
ME B3.2	Confidentiality of patients records and clinical information is maintained.		
ME B3.3	The facility ensures the behaviours of staff is dignified and respectful, while delivering the services.		
ME B3.4	The facility ensures privacy and confidentiality to every patient, especially of those conditions having social stigma, and also safeguards vulnerable groups.		
Standard B4	The facility has defined and established procedures for informing patients about the medical condition, and involving them in treatment planning, and facilitates informed decision making.		
ME B4.1	There is established procedures for taking informed consent before treatment and procedures.		
ME B4.2	Patient is informed about his/her rights and responsibilities.		
ME B4.3	Staff are aware of Patients rights responsibilities.		
ME B4.4	Information about the treatment is shared with patients or attendants, regularly.		
ME B4.5	The facility has defined and established grievance redressal system in place.		
Standard B5	The facility ensures that there is no financial barrier to access, and that there is financial protection given from the cost of hospital services.		
ME B5.1	The facility provides cashless services to pregnant women, mothers and neonates as per prevalent government schemes.		
ME B5.2	The facility ensures that drugs prescribed are available at Pharmacy and wards.		

ME B5.3	It is ensured that facilities for the prescribed investigations are available at the facility.
ME B5.4	The facility provide free of cost treatment to Below poverty line patients without administrative hassles.
ME B5.5	The facility ensures timely reimbursement of financial entitlements and reimbursement to the patients.
ME B5.6	The facility ensure implementation of health insurance schemes as per National /state scheme.
Standard B6	The facility has defined framework for ethical management including dilemmas confronted during delivery of services at public health facilities.
ME B6.1	Ethical norms and code of conduct for medical and paramedical staff have been established.
ME B6.2	The facility staff is aware of code of conduct established.
ME B6.3	The facility has an established procedure for entertaining representatives of drug companies and suppliers.
ME B6.4	The facility has an established procedure for medical examination and treatment of individual under judicial or police detention as per prevalent law and government directions.
ME B6.5	There is an established procedure for sharing of hospital/patient data with individuals and external agencies including non governmental organization.
ME B6.6	There is an established procedure for 'end-of-life' care.
ME B6.7	There is an established procedure for patients who wish to leave hospital against medical advice or refuse to receive specific treatment.
ME B6.8	There is an established procedure for obtaining informed consent from the patients in case facility is participating in any clinical or public health research.
ME B6.9	There is an established procedure to issue of medical certificates and other certificates.
ME B6.10	There is an established procedure to ensure medical services during strikes or any other mass protest leading to dysfunctional medical services.
ME B6.11	An updated copy of code of ethics under Indian Medical council act is available with the facility.

AREA OF CONCERN - C: INPUT

Overview

This area of concern predominantly covers the structural part of the facility. Indian Public Health Standards (IPHS) defines infrastructure, human resources, drugs and equipment requirements for different level of health facilities. Quality standards given in this area of concern take into cognizance of the IPHS requirement. However, focus of the standards has been in ensuring compliance to minimum level of inputs, which are required for ensuring delivery of committed level of the services. The words like 'adequate' and 'as per load' has been given in the requirements for many standards & measurable elements, as it would be hard to set structural norms for every level of the facility that commensurate with patient load. For example, a 100-bedded hospital having 40% bed occupancy may not have same requirements as the similar hospital having 100% occupancy. So structural requirement should be based more on the utilization, than fixing the criteria like beds available. Assessor should use his/her discretion to arrive at a decision, whether available structural component is adequate for committed service delivery or not.

Following are the standards under this area of concern:

STANDARD C1 THE FACILITY HAS INFRASTRUCTURE FOR DELIVERY OF ASSURED	Standard C1 measures adequacy of infrastructure in terms of space, patient amenities, layout, circulation area, communication facilities, service counters, etc. It also looks into the functional aspect of the structure, whether it commensurate with the process flow of the facility or not.
SERVICES, AND AVAILABLE INFRASTRUCTURE MEETS THE PREVALENT NORMS	Minimum requirement for space, layout and patient amenities are given in some of departments, but assessors should use his discretion to see whether space available is adequate for the given work load. Compliance to most of the measurable elements can be assessed by direct observation except for checking functional adequacy, where discussion with staff and hospital administration may be required to know the process flow between the departments, and also within a department.
STANDARD C2 THE FACILITY ENSURES THE PHYSICAL SAFETY OF THE INFRASTRUCTURE.	Standard C2 deals with Physical safety of the infrastructure. It includes seismic safety, safety of lifts, electrical safety, and general condition of hospital infrastructure.
STANDARD C3 THE FACILITY HAS ESTABLISHED PROGRAMME FOR FIRE SAFETY AND OTHER DISASTER	Standard C3 is concerned with fire safety of the facility. Measurable elements in this standard look for implementation of fire prevention, availability of adequate number of fire fighting equipment and preparedness of the facility for fire disaster in terms of mock drill and staff training.
STANDARD C4 THE FACILITY HAS ADEQUATE QUALIFIED AND TRAINED STAFF, REQUIRED FOR PROVIDING THE ASSURED SERVICES TO THE CURRENT CASE LOAD	Standard C4 measures the numerical adequacy and skill sets of the staff. It includes availability of doctors, nurses, paramedics and support staff. It also ensures that the staff have been trained as per their job description and responsibilities. There are two components while assessing the staff adequacy - first is the numeric adequacy, which can be checked by interaction with hospital administration and review of records. Second is to access human resources in term of their availability within the department. For instance, a hospital may have 20 security guards, but if none of them is posted at the labour room, then the intent of standard is not being complied with.
	Skill set may be assessed by reviewing training records and staff interview and demonstration to check whether staff have requisite skills to perform the procedures.
STANDARD C5 THE FACILITY PROVIDES DRUGS AND CONSUMABLES REQUIRED FOR ASSURED SERVICES	Standard C5 measures availability of drugs and consumables in user departments. Assessor may check availability of drugs under the broad group such as antibiotics, IV fluids, dressing material, and make an assessment that majority of normal patients and critically ill patients are getting treated at the health facility.

STANDARD C6

THE FACILITY HAS EQUIPMENT & INSTRUMENTS REQUIRED FOR ASSURED LIST OF SERVICES

Standard C6 is also concerned with availability of instruments in various departments and service delivery points. Equipment and instruments have been categorized into sub groups as per their use, and measurable elements have been assigned to each sub group, such as examination and monitoring, clinical procedures, diagnostic equipment, resuscitation equipment, storage equipment and equipment used for non clinical support services. Some representative equipment could be used as tracers and checked in each category.

STANDARD C7

FACILITY HAS A DEFINED AND ESTABLISHED PROCEDURE FOR EFFECTIVE UTILIZATION, EVALUATION AND AUGMENTATION OF COMPETENCE AND PERFORMANCE OF STAFF Human resources are the most critical asset of a healthcare organization. Public health facilities serve volumes of patients and sometime feel constrained by limited human resources. For being a facility providing quality and safe healthcare services, it is indispensable to ensure that the staff engaged in patient care and auxiliary activities have requisite knowledge and skills to accomplish their task in the expected manner. It is also very important to ensure that workforce is working at optimal level and their performance is evaluated periodically.

This standard and related measurable elements requirethat public health facility should have defined staff's competency and have a system for assessing it periodically at pre-defined interval, and takes actions for maintaining it. These criteria should be based on job description as defined in Standard D-10. These defined criteria can be converted into simple checklist that can work as tools for the competency assessment e. q. Checklist for competency assessment of Labour room nurse, Lab technician, Security guard, Hospital manager, etc. The Ministry of Health & Family Welfare, Government of India also has prepared checklist for competence assessment. In addition there are explicit requirement spelled by the professional bodies such as Medical Council of India, Nursing Council of India, Dental Council of India, etc. These can also be used after local customization. This standard also requires that performance evaluation criteria should also be defined for each cadre of staff. These criteria may have some indicators measuring productivity and efficiency of the staff as well. Based on these defined criteria the competence and performance of staff should be evaluated at least once in a year though it may be more frequent ongoing activity. Competence assessment program and performance evaluation program should include contractual staff, staff working in hospital premises through outsources agencies, empanelled doctors providing services for specific duration. Based on these assessment and evaluation, the training needs of each staff are identified and training plan is prepared. Staff should be trained according to the training plan. Facility should also ensure that skills gained through training are retained and utilized and feedback is given to individual staff on their competence and performance.

	Area of Concern - C: Measurable Elements Inputs
Standard C1	The facility has infrastructure for delivery of assured services, and available infrastructure meets the prevalent norms.
ME C1.1	Departments have adequate space as per patient or work load.
ME C1.2	Patient amenities are provide as per patient load.
ME C1.3	Departments have layout and demarcated areas as per functions.
ME C1.4	The facility has adequate circulation area and open spaces according to need and local law.
ME C1.5	The facility has infrastructure for intramural and extramural communication.
ME C1.6	Service counters are available as per patient load.
ME C1.7	The facility and departments are planned to ensure structure follows the function/processes (Structure commensurate with the function of the hospital).
Standard C2	The facility ensures the physical safety of the infrastructure.
ME C2.1	The facility ensures the seismic safety of the infrastructure.
ME C2.2	The facility ensures safety of lifts and lifts have required certificate from the designated bodies/board.
ME C2.3	The facility ensures safety of electrical establishment.
ME C2.4	Physical condition of buildings are safe for providing patient care.
Standard C3	The facility has established Programme for fire safety and other disaster.
ME C3.1	The facility has plan for prevention of fire.
ME C3.2	The facility has adequate fire fighting Equipment.
ME C3.3	The facility has a system of periodic training of staff and conducts mock drills regularly for fire and other disaster situation.
Standard C4	The facility has adequate qualified and trained staff, required for providing the assured services to the current case load.
ME C4.1	The facility has adequate specialist doctors as per service provision.
ME C4.2	The facility has adequate general duty doctors as per service provision and work load.
ME C4.3	The facility has adequate nursing staff as per service provision and work load.
ME C4.4	The facility has adequate technicians/paramedics as per requirement.
ME C4.5	The facility has adequate support/general staff.
Standard C5	The facility provides drugs and consumables required for assured services.
ME C5.1	The departments have availability of adequate drugs at point of use.
ME C5.2	The departments have adequate consumables at point of use.
ME C5.3	Emergency drug trays are maintained at every point of care, where ever it may be needed.
Standard C6	The facility has equipment & instruments required for assured list of services.
ME C6.1	Availability of equipment & instruments for examination & monitoring of patients.
ME C6.2	Availability of equipment & instruments for treatment procedures, being undertaken in the facility.
ME C6.3	Availability of equipment & instruments for diagnostic procedures being undertaken in the facility.
ME C6.4	Availability of equipment and instruments for resuscitation of patients and for providing intensive and critical care to patients.

ME C6.5	Availability of Equipment for Storage.
ME C6.6	Availability of functional equipment and instruments for support services.
ME C6.7	Departments have patient furniture and fixtures as per load and service provision.
Standard C7	The facility has a defined and established procedure for effective utilization, evaluation and augmentation of competence and performance of staff
ME C7.1	Criteria for Competence assessment are defined for clinical and Para clinical staff.
ME C7.2	Competence assessment of Clinical and Para clinical staff is done on predefined criteria at least once in a year.
ME C7.3	Criteria for performance evaluation clinical and para clinical staff are defined.
ME C7.4	Performance evaluation of clinical and para clinical staff is done on predefined criteria at least once in a year
ME C7.5	Criteria for performance evaluation of support and administrative staff are defined.
ME C7.6	Performance evaluation of support and administration staff is done on predefined criteria at least once in a year.
ME C7.7	Competence assessment and performance assessment includes contractual, empanelled, and outsourced staff.
ME C7.8	Training needs are identified based on competence assessment and performance evaluation and facility prepares the training plan.
ME C7.9	The Staff is provided training as per defined core competencies and training plan.
ME C7.10	There is established procedure for utilization of skills gained thought trainings by on -job supportive supervision.
ME C7.11	Feedback is provided to the staff on their competence assessment and performance evaluation.

AREA OF CONCERN - D : SUPPORT SERVICES

Overview

Support services are backbone of every health care facility. The expected clinical outcome cannot be envisaged in absence of sturdy support services. This area of concern includes equipment maintenance, calibration, drug storage and inventory management, security, facility management, water supply, power backup, dietary services and laundry. Administrative processes like RKS, Financial management, legal compliances, staff deputation and contract management have also been included in this area of concern.

Brief description of the standards under this area of concern are given below:

STANDARD D1 THE FACILITY HAS ESTABLISHED PROGRAMME FOR INSPECTION, TESTING AND MAINTENANCE AND CALIBRATION OF EQUIPMENT	Standard D1 is concerned with equipment maintenance processes, such as AMC, daily and breakdown maintenance processes, calibration and availability of operating instructions. Equipment records should be reviewed to ensure that valid AMC is available for critical equipment and preventive / corrective maintenance is done timely. Calibration records and label on the measuring equipment should be reviewed to confirm that the calibration has been done. Operating instructions should be displayed or should readily available with the user.
STANDARD D2 THE FACILITY HAS DEFINED PROCEDURES FOR STORAGE, INVENTORY MANAGEMENT AND DISPENSING OF DRUGS IN	Standard D2 is concerned with safe storage of drugs and scientific management of the inventory, so drugs and consumables are available in adequate quantity in patient care area. Measurable elements of this standard look into processes of indenting, procurement, storage, expired drugs management, inventory management, stock
AND DISPENSING OF DRUGS IN	management at nations care areas, including storage at entimum temperature

AND DISPENSING OF DRUGS IN PHARMACY AND PATIENT CARE **AREAS**

f t management at patient care areas, including storage at optimum temperature. While assessing drug management system, these practices should be looked into each clinical department, especially at the nursing stations and its complementary process at drug stores/Pharmacy.

STANDARD D3 THE FACILITY PROVIDES SAFE. SECURE AND COMFORTABLE **ENVIRONMENT TO STAFF.** PATIENTS AND VISITORS

Standard D3 This standard is concerned with providing safe, secure and comfortable environment to patients as well service providers. The measurable elements under this standard have two aspects, - firstly, provision of comfortable work environment in terms of illumination and temperature control in patient care areas and work stations, and secondly, arrangement for security of patients and staff. Availability of environment control arrangements should be looked into. Security arrangements at patient area should be observed for restriction of visitors and crowd management.

STANDARD D4 THE FACILITY HAS ESTABLISHED PROGRAMME FOR MAINTENANCE AND UPKEEP OF THE FACILITY

Standard D4 This standard is concerned with adequacy of facility management processes. This includes appearance of facility, cleaning processes, infrastructure maintenance, removal of junk and condemned items and control of stray animals and pest control at the facility.

STANDARD D5

THE FACILITY ENSURES 24X7 WATER AND POWER BACKUP AS PER REQUIREMENT OF SERVICE **DELIVERY, AND SUPPORT SERVICES NORMS**

Standard D5 covers processes to ensure water supply (quantity & quality), power back-up and medical gas supply. All departments should be assessed for availability of water and power back-up. Some critical area like OT and ICU may require two-tire power backup in terms of UPS. Availability of central oxygen and vacuum supply should especially be assessed in critical area like OT and ICU.

STANDARD D6

DIETARY SERVICES ARE AVAILABLE AS PER SERVICE PROVISION AND NUTRITIONAL REQUIREMENT OF THE **PATIENTS**

Standard D6 is concerned with processes ensuring timely and hygienic dietary services. This includes nutritional assessment of patients, availability of different types of diets and standard procedures for preparation and distribution of food, including hygiene & sanitation in the kitchen. Patients / staff may be interacted for knowing their perception about quality and quantity of the food.

STANDARD D7

THE FACILITY ENSURES CLEAN LINEN TO THE PATIENTS

Standard D7 is concerned with the laundry processes. It includes availability of adequate quantity of clean & usable linen, process of providing and changing bed sheets in patient care area and process of collection, washing and distributing the linen. Besides direct observation, staff interaction may help in knowing availability of adequate linen and work practices. An assessment of segregation and disinfection of soiled laundry should be undertaken. Observation should be recorded if laundry is being washed at some public water body like pond or river.

STANDARD D8

THE FACILITY HAS DEFINED AND ESTABLISHED PROCEDURES FOR PROMOTING PUBLIC PARTICIPATION IN MANAGEMENT OF HOSPITAL TRANSPARENCY AND ACCOUNTABILITY

Standard D8 measures processes related to functioning of Rogi Kalyan Samiti (RKS; equivalent to Hospital Management Society) and community participation in Hospital Management. RKS records should be reviewed to assess frequency of the meetings, and issues discussed there. Participation of non-official members like community/NGO representatives in such meetings should be checked.

STANDARD D9

HOSPITAL HAS DEFINED AND ESTABLISHED PROCEDURES FOR FINANCIAL MANAGEMENT

Standard D9 is concerned with the financial management of the funds/grants, received from different sources including NHM. Assessment of financial management processes by no means should be equated with financial or accounts audit. Hospital administration and accounts department can be interacted to know process of utilization of funds, timely payment of salaries, entitlements and incentives to different stakeholders and process of receiving funds and submitting utilization certificates. An assessment of resource utilisation and prioritisation should be undertaken.

STANDARD D10

THE FACILITY IS COMPLIANT WITH ALL STATUTORY AND REGULATORY REQUIREMENT IMPOSED BY LOCAL, STATE OR CENTRAL GOVERNMENT

Standard D10 is concerned with compliances to statuary and regulatory requirements. It includes availability of requisite licenses, updated copies of acts and rules, and adherence to the legal requirements as applicable to Public Health Facilities.

STANDARD D11

ROLES & RESPONSIBILITIES OF ADMINISTRATIVE AND CLINICAL STAFF ARE DETERMINED AS PER GOVT. REGULATIONS AND STANDARDS OPERATING PROCEDURES Standard D11 is concerned with processes regarding staff management and their deployment in the departments of a facility. This includes availability of Job descriptions for different cadre, processes regarding preparation of duty rosters and staff discipline. The staff can be interviewed to assess about their awareness of their own job description. It should be assessed by observation and review of the records. Adherence to dress-code should be observed during the assessment.

STANDARD D12

THE FACILITY HAS ESTABLISHED PROCEDURE FOR MONITORING THE QUALITY OF OUTSOURCED SERVICES AND ADHERES TO CONTRACTUAL OBLIGATIONS

Standard D12 This standard measures the processes related to outsourcing and contract management. This includes monitoring of outsourced services, adequacy of contact documents and tendering system, timely payment for the availed services and provision for action in case for inadequate/ poor quality of services. Assessor should review the contract records related to outsourced services, and interview hospital administration about the management of outsource services.

	Area of Concern - D: Measurable Elements Support Services
Standard D1	The facility has established Programme for inspection, testing and maintenance and calibration of Equipment.
ME D1.1	The facility has established system for maintenance of critical Equipment.
ME D1.2	The facility has established procedure for internal and external calibration of measuring Equipment.
ME D1.3	Operating and maintenance instructions are available with the users of equipment.
Standard D2	The facility has defined procedures for storage, inventory management and dispensing of drugs in pharmacy and patient care areas.
ME D2.1	There is established procedure for forecasting and indenting drugs and consumables.
ME D2.2	The facility has established procedure for procurement of drugs.
ME D2.3	The facility ensures proper storage of drugs and consumables.
ME D2.4	The facility ensures management of expiry and near expiry drugs.
ME D2.5	The facility has established procedure for inventory management techniques.
ME D2.6	There is a procedure for periodically replenishing the drugs in patient care areas.
ME D2.7	There is a process for storage of vaccines and other drugs, requiring controlled temperature.
ME D2.8	There is a procedure for secure storage of narcotic and psychotropic drugs.
Standard D3	The facility provides safe, secure and comfortable environment to staff, patients and visitors.
ME D3.1	The facility provides adequate illumination at patient care areas.
ME D3.2	The facility has provision of restriction of visitors in patient areas.
ME D3.3	The facility ensures safe and comfortable environment for patients and service providers.
ME D3.4	The facility has security system in place in patient care areas.
ME D3.5	The facility has established measure for safety and security of female staff.
Standard D4	The facility has established Programme for maintenance and upkeep of the facility.
ME D4.1	Exterior and interior of the facility building is maintained appropriately
ME D4.2	Patient care areas are clean and hygienic.
ME D4.3	Hospital infrastructure is adequately maintained.
ME D4.4	Hospital maintains open areas and landscaped of them.
ME D4.5	The facility has policy of removal of condemned junk material.
ME D4.6	The facility has established procedures for pest, rodent and animal control.
Standard D5	The facility ensures 24 \times 7 water and power backup as per requirement of service delivery, and support services norms.
ME D5.1	The facility has adequate arrangement storage and supply for potable water in all functional areas.
ME D5.2	The facility ensures adequate power backup in all patient care areas as per load.
ME D5.3	Critical areas of the facility ensures availability of oxygen, medical gases and vacuum supply.
Standard D6	Dietary services are available as per service provision and nutritional requirement of the patients.
ME D6.1	The facility has provision of nutritional assessment of the patients.
ME D6.2	The facility provides diets according to nutritional requirements of the patients.

ME D6.3	Hospital has standard procedures for preparation, handling, storage and distribution of diets, as per requirement of patients.	
Standard D7	The facility ensures clean linen to the patients.	
ME D7.1	The facility has adequate availability of linen for meeting its need.	
ME D7.2	The facility has established procedures for changing of linen in patient care areas	
ME D7.3	The facility has standard procedures for handling, collection, transportation and washing of linen.	
Standard D8	The facility has defined and established procedures for promoting public participation in management of hospital transparency and accountability.	
ME D8.1	The facility has established a procedure for management of activities of Rogi Kalyan Samiti.	
ME D8.2	The facility has established procedures for community based monitoring of its services.	
Standard D9	Hospital has defined and established procedures for Financial Management.	
ME D9.1	The facility ensures proper utilization of the fund provided to it.	
ME D9.2	The facility ensures proper planning and requisition of resources based on its need.	
Standard D10	The facility is compliant with all statutory and regulatory requirement imposed by local, state or central government.	
ME D10.1	The facility has requisite licences and certificates for operation of hospital and its different activities.	
ME D10.2	Updated copies of relevant laws, regulations and government orders are available at the facility.	
ME D10.3	The facility ensures relevant processes are in compliance with the statutory requirements.	
Standard D11	Roles & Responsibilities of administrative and clinical staff are determined as per govt. regulations and standards operating procedures.	
ME D11.1	The facility has established job description as per govt guidelines.	
ME D11.2	The facility has a established procedure for duty roster and deputation to different departments.	
ME D11.3	The facility ensures adherence to dress code as mandated by the administration.	
Standard D12	The facility has established procedure for monitoring the quality of outsourced services and adheres to contractual obligations.	
ME D12.1	There is established system of contract management for the out sourced services.	
ME D12.2	There is a system of periodic review of quality of out-sourced services.	

AREA OF CONCERN - E : CLINICAL CARE

Overview

The ultimate purpose of existence of a hospital is to provide clinical care. Therefore, clinical processes are the most critical and important in the hospitals. These are the processes that define directly the outcome of services and quality of care. The Standards under this area of concern could be grouped into three categories. First, nine standards are concerned with those clinical processes that ensure adequate care to the patients. It includes processes such as registration, admission, consultation, clinical assessment, continuity of care, nursing care, identification of high risk and vulnerable patients, prescription practices, safe drug administration, maintenance of clinical records and discharge from the hospital.

Second set of next seven standards are concerned with specific clinical and therapeutic processes including intensive care, emergency care, diagnostic services, transfusion services, anaesthesia, surgical services and end of life care.

The third set of seven standards are concerned with specific clinical processes for Maternal, Newborn, Child, Adolescent & Family Planning services and National Health Programmes. These standards are based on the technical guidelines published by the Government of India on respective programmes and processes.

It may be difficult to assess clinical processes, as direct observation of clinical procedure may not always be possible at time of assessment. Therefore, assessment of these standards would largely depend upon review of the clinical records as well. Interaction with the staff to know their skill level and how they practice clinical care (Competence testing) would also be helpful. Assessment of theses standard would require thorough domain knowledge.

Following is the brief description of standards under this area of concern:

STANDARD E1 THE FACILITY HAS DEFINED PROCEDURES FOR REGISTRATION, CONSULTATION AND ADMISSION OF PATIENTS	Standard E1 This standard is concerned with the registration and admission processes in hospitals. It also covers OPD consultation processes. The Assessor should review the records to verify that details of patients have been recorded, and patients have been given unique identification number. OPD consultation may be directly observed, followed by review of OPD tickets to ensure that patient history, examination details, etc. have been recorded on the OPD ticket. Staff should be interviewed to know, whether there is any fixed admission criteria especially in critical care department.
STANDARD E2 THE FACILITY HAS DEFINED AND ESTABLISHED PROCEDURES FOR CLINICAL ASSESSMENT AND REASSESSMENT OF THE PATIENTS	Standard E2 This standard pertains to clinical assessment of the patients. It includes initial assessment as well as reassessment of admitted patients.
STANDARD E3 THE FACILITY HAS DEFINED AND ESTABLISHED PROCEDURES FOR CONTINUITY OF CARE OF PATIENT AND REFERRAL	Standard E3 is concerned with continuity of care for the patient's ailment. It includes process of inter-departmental transfer, referral to another facility, deputation of staff for the care, and linkages with higher institutions. Staff should be interviewed to know the referral linkages, how they inform the referral hospital about the referred patients and arrangement for the vehicles and follow-up car. Records should be reviewed for confirming that referral slips have been provided to the patients.
STANDARD E4 THE FACILITY HAS DEFINED AND ESTABLISHED PROCEDURES FOR NURSING CARE	Standard E4 measures adequacy and quality of nursing care for the patients. It includes processes for identification of patients, timely and accurate implementation of treatment plan, nurses' handover processes, maintenance of nursing records and monitoring of the patients. Staff should be interviewed and patients' records should be reviewed for assessing how drugs distribution/ administration endorsement and other procedures like sample collection and dressing have been done on time as per treatment plan. Handing-over of patients is a critical process and should be assessed adequately. Review BHT for patient monitoring & nursing notes should be done.
STANDARD E5 THE FACILITY HAS A PROCEDURE TO IDENTIFY HIGH RISK AND VULNERABLE PATIENTS	Standard E5 is concerned with identification of vulnerable and High-risk patients. Review of records and staff interaction would be helpful in assessing how High-risk patients are given due attention and treatment.

STANDARD E6

THE FACILITY FOLLOWS STANDARD TREATMENT GUIDELINES DEFINED BY STATE/CENTRAL GOVERNMENT FOR PRESCRIBING THE GENERIC DRUGS & THEIR RATIONAL USE

Standard E6 is concerned with assessing that patients are prescribed drugs according standard treatment guidelines and protocols. Patient records are assessed to ascertain that prescriptions are written in generic name only.

STANDARD E7

THE FACILITY HAS DEFINED PROCEDURES FOR SAFE DRUG ADMINISTRATION

Standard E7 concerns with the safety of drug administration. It includes administration of high alert drugs, legibility of medical orders, process for checking drugs before administration and processes related to self-drug administration. Patient's records should be reviewed for legibility of the writing and recording of date and time of orders. Safe injection practices like use of separate needle for multi-dose vial should be observed.

STANDARD E8

THE FACILITY HAS DEFINED AND ESTABLISHED PROCEDURES FOR MAINTAINING, UPDATING OF PATIENTS' CLINICAL RECORDS AND THEIR STORAGE

Standard E8 is concerned with the processes of maintaining clinical records systematically and adequately. Compliance to this standard can be assessed by comprehensive review of the patients' record.

STANDARD E9

THE FACILITY HAS DEFINED AND ESTABLISHED PROCEDURES FOR DISCHARGE OF PATIENT.

Standard E9 measures adequacy of the discharge process. It includes pre-discharge assessment, adequacy of discharge summary, pre-discharge counselling and adherence to standard procedures, if a patient is leaving against medical advice (LAMA) or is found absconding. Patients' record should also be reviewed for adequacy of the discharge summary.

STANDARD E10

THE FACILITY HAS DEFINED AND ESTABLISHED PROCEDURES FOR INTENSIVE CARE.

Standard E10 is concerned with processes related to intensive care treatment of patients, availability and adherence to protocols related to pain management, sedation, intubation, etc.

STANDARD E11

THE FACILITY HAS DEFINED AND ESTABLISHED PROCEDURES FOR EMERGENCY SERVICES AND DISASTER MANAGEMENT

Standard E11 is concerned with emergency clinical processes and procedures. It includes triage, adherence to emergency clinical protocols, disaster management, processes related to ambulance services, handling of medico-legal cases, etc. Availability of the buffer stock for medicines and other supplies for disaster and mass casualty needs to be found out. Interaction with staff and hospital administration should be done to asses overall disaster preparedness of the health facility.

STANDARD E12

THE FACILITY HAS DEFINED AND ESTABLISHED PROCEDURES OF DIAGNOSTIC SERVICES

Standard E12 deals with the procedures related to diagnostic services. The standard is majorly applicable for laboratory and radiology services. It includes pre-testing, testing and post-testing procedures. It needs to be observed that samples in the laboratory are properly labelled, and instructions for handling sample are available. The process for storage and transportation of samples needs to be ensured. Availability of critical values and biological references should also be checked.

STANDARD E13

THE FACILITY HAS DEFINED AND ESTABLISHED PROCEDURES FOR BLOOD BANK/STORAGE MANAGEMENT AND TRANSFUSION

Standard E13 is concerned with functioning of blood bank and transfusion services. The measurable elements under this standard are processes for donor selection, collection of blood, testing procedures, preparation of blood components, labelling and storage of blood bags, compatibility testing, issuing, transfusion and monitoring of transfusion reaction. The assessor should observe the functioning, and interact with the staff to know regarding adherence to standard procedures for blood collection and testing, including preparation of blood components, storage practices, as per standard protocols. Record of temperature maintained in different storage units should be checked. The staff should also be interacted to know how they mange if certain blood is not available at the blood bank. Records should be reviewed for assessing processes of monitoring transfusion reactions.

STANDARD E14

THE FACILITY HAS ESTABLISHED PROCEDURES FOR ANAESTHETIC SERVICES

Standard E14 is concerned with the processes related with safe anaesthesia practices. It includes pre-anaesthesia, monitoring and post-anaesthesia processes. Records should be reviewed to assess how Pre-anaesthesia check-up is done and records are maintained. Interact with Anaesthetists and OT technician/Nurse for adherence to protocols in respect of anaesthesia safety, monitoring, recording & reporting of adverse events, maintenance of anaesthesia notes, etc.

STANDARD E15

THE FACILITY HAS DEFINED AND ESTABLISHED PROCEDURES OF OPERATION THEATRE SERVICES

Standard E15 is concerned with processes related with Operation Theatre. It includes processes for OT scheduling, pre-operative, Post-operative practices of surgical safety. Interaction with the surgeon(s) and OT staff should be done to assess processes preoperative medication, part preparation and evaluation of patient before surgery, identification of surgical site, etc. Review of records for usage of surgical safety checklist & protocol for instrument count, suture material, etc may be undertaken.

STANDARD E16

THE FACILITY HAS DEFINED AND ESTABLISHED PROCEDURES FOR END OF LIFE CARE AND DEATH

Standard E 16 concerned with end of life care and management of death. Records should be reviewed for knowing adequacy of the notes. Interact with the facility staff to know how news of death is communicated to relatives, and kind of support available to family members.

STANDARD E17

THE FACILITY HAS ESTABLISHED PROCEDURES FOR ANTENATAL CARE AS PER GUIDELINES

Standard E17 is concerned with processes ensuring that adequate and quality antenatal care is provided at the facility. It includes measurable elements for ANC registration, processes during check-up, identification of High Risk pregnancy, management of serve anaemia and counselling services. Staff at ANC clinic should be interviewed and records should be reviewed for maintenance of MCP cards and registration of pregnant women. For assessing quality and adequacy of ANC check-up, direct observation may be undertaken after obtaining requisite permission. ANC records can be reviewed to see findings of examination and diagnostic tests are recorded. Review the line listing of anaemia cases and how they are followed. Client and staff can be interacted for counselling on the nutrition, birth preparedness, family planning, etc.

STANDARD E18

THE FACILITY HAS ESTABLISHED PROCEDURES FOR INTRANATAL CARE AS PER GUIDELINES

Standard E18 measures the quality of intra-natal care. It includes clinical process for normal delivery as well management of complications and C-Section surgeries. Staff can be interviewed to know their skill and practices regarding management of different stages of labour, especially Active Management of Third stage of labour. Staff may be interacted for demonstration of resuscitation and essential newborn care. Competency of the staff for managing obstetric emergencies, interpretation of partograph, APGAR score should also be assessed.

STANDARD E19

THE FACILITY HAS ESTABLISHED PROCEDURES FOR POSTNATAL CARE AS PER GUIDELINES

Standard E19 is concerned with adherence to post-natal care of mother and newborn within the hospital. Observe that postnatal protocols of prevention of Hypothermia and breastfeeding are adhered to. Mother may be interviewed to know that proper counselling has been provided.

STANDARD E20

THE FACILITY HAS ESTABLISHED PROCEDURES FOR CARE OF NEW BORN, INFANT AND CHILD AS PER GUIDFLINES

Standards E20 is concerned with adherence to clinical protocols for newborn and child health. It covers immunization, emergency triage, management of newborn and childhood illnesses like neonatal asphyxia, low birth weight, neo-natal jaundice, sepsis, malnutrition and diarrhoea. Immunization services are majorly assessed at immunization clinic. Staff interview and observation should be done to assess availability of diluents, adherence to protocols of reconstitution of vaccine, storage of VVM labels and shake test. Adherence to clinical protocols for management of different illnesses in newborn and child should be done through interaction with the doctors and nursing staff.

STANDARD E21

THE FACILITY HAS ESTABLISHED PROCEDURES FOR ABORTION AND FAMILY PLANNING AS PER GOVERNMENT GUIDELINES AND LAW

Standard 21 is concerned with providing safe and quality family planning and abortion services. This includes standard practices and procedures for Family palling counselling, spacing methods, family planning surgeries and counselling and procedures for abortion. Quality and adequacy of counselling services can be assessed by exit interview with the clients. Staff at family planning clinic may be interacted to assess adherence to the protocols for IUD insertion, precaution & contraindication for oral pills, family planning surgery, etc.

STANDARD E22

THE FACILITY PROVIDES
ADOLESCENT REPRODUCTIVE AND
SEXUAL HEALTH SERVICES AS PER
GUIDELINE

Standard E22 is concerned with services related to adolescent Reproductive and Sexual health (ARSH) guidelines. It includes promotive, preventive, curative and referral services under the ARSH. Staff should be interviewed, and records should be reviewed.

STANDARD E23

THE FACILITY PROVIDES NATIONAL HEALTH PROGRAMME AS PER OPERATIONAL/CLINICAL GUIDELINES

Standard E23 pertains to adherence for clinical guidelines under the National Health Programmes. For each national health programme, availability of clinical services as per respective guidelines should be assessed

	Area of Concern - E: Measurable Elements Clinical Services
Standard E1	The facility has defined procedures for registration, consultation and admission of patients.
ME E1.1	The facility has established procedure for registration of patients.
ME E1.2	The facility has a established procedure for OPD consultation.
ME E1.3	There is established procedure for admission of patients.
ME E1.4	There is established procedure for managing patients, in case beds are not available at the facility.
Standard E2	The facility has defined and established procedures for clinical assessment and reassessment of the patients.
ME E2.1	There is established procedure for initial assessment of patients.
ME E2.2	There is established procedure for follow-up/ reassessment of Patients.
Standard E3	The facility has defined and established procedures for continuity of care of patient and referral.
ME E3.1	The facility has established procedure for continuity of care during interdepartmental transfer.
ME E3.2	The facility provides appropriate referral linkages to the patients/Services for transfer to other/higher facilities to assure the continuity of care.
ME E3.3	A person is identified for care during all steps of care.
ME E3.4	The facility is connected to medical colleges through telemedicine services.
Standard E4	The facility has defined and established procedures for nursing care.
ME E4.1	Procedure for identification of patients is established at the facility.
ME E4.2	Procedure for ensuring timely and accurate nursing care as per treatment plan is established at the facility.
ME E4.3	There is established procedure of patient hand over, whenever staff duty change happens.
ME E4.4	Nursing records are maintained.
ME E4.5	There is procedure for periodic monitoring of patients.
Standard E5	The facility has a procedure to identify high risk and vulnerable patients.
ME E5.1	The facility identifies vulnerable patients and ensure their safe care.
ME E5.2	The facility identifies high risk patients and ensure their care, as per their need.
Standard E6	The facility follows standard treatment guidelines defined by state/Central government for prescribing the generic drugs & their rational use.
ME E6.1	The facility ensured that drugs are prescribed in generic name only.
ME E6.2	There is procedure of rational use of drugs.
Standard E7	The facility has defined procedures for safe drug administration.
ME E7.1	There is process for identifying and cautious administration of high alert drugs (to check).
ME E7.2	Medication orders are written legibly and adequately.
ME E7.3	There is a procedure to check drug before administration/dispensing.
ME E7.4	There is a system to ensure right medicine is given to right patient.
ME E7.5	Patient is counselled for self drug administration.

Standard E8	The facility has defined and established procedures for maintaining, updating of patients' clinical records and their storage.
ME E8.1	All the assessments, re-assessment and investigations are recorded and updated.
ME E8.2	All treatment plan prescription/orders are recorded in the patient records.
ME E8.3	Care provided to each patient is recorded in the patient records.
ME E8.4	Procedures performed are written on patients records.
ME E8.5	Adequate form and formats are available at point of use.
ME E8.6	Register/records are maintained as per guidelines.
ME E8.7	The facility ensures safe and adequate storage and retrieval of medical records.
Standard E9	The facility has defined and established procedures for discharge of patient.
ME E9.1	Discharge is done after assessing patient readiness.
ME E9.2	Case summary and follow-up instructions are provided at the discharge.
ME E9.3	Counselling services are provided as during discharges wherever required.
Standard E10	The facility has defined and established procedures for intensive care.
ME E10.1	The facility has established procedure for shifting the patient to step-down/ward based on explicit assessment criteria.
ME E10.2	The facility has defined and established procedure for intensive care.
ME E10.3	The facility has explicit clinical criteria for providing intubation & extubation, and care of patients on ventilation and subsequently on its removal.
Standard E11	The facility has defined and established procedures for Emergency Services and Disaster Management.
ME E11.1	There is procedure for Receiving and triage of patients.
ME E11.2	Emergency protocols are defined and implemented.
ME E11.3	The facility has disaster management plan in place.
ME E11.4	The facility ensures adequate and timely availability of ambulances services and mobilisation of resources, as per requirement.
ME E11.5	There is procedure for handling medico legal cases.
Standard E12	The facility has defined and established procedures of diagnostic services.
ME E12.1	There are established procedures for Pre-testing Activities.
ME E12.2	There are established procedures for testing Activities.
ME E12.3	There are established procedures for Post-testing Activities.
Standard E13	The facility has defined and established procedures for Blood Bank/Storage Management and Transfusion.
ME E13.1	Blood bank has defined and implemented donor selection criteria.
ME E13.2	There is established procedure for the collection of blood.
ME E13.3	There is established procedure for the testing of blood.
ME E13.4	There is established procedure for preparation of blood component.
ME E13.5	There is establish procedure for labelling and identification of blood and its product.
ME E13.6	There is established procedure for storage of blood.

ME E13.7	There is established the compatibility testing.
ME E13.8	There is established procedure for issuing blood.
ME E13.9	There is established procedure for transfusion of blood.
ME E13.10	There is a established procedure for monitoring and reporting Transfusion complication.
Standard E14	The facility has established procedures for Anaesthetic Services.
ME E14.1	The facility has established procedures for Pre-anaesthetic Check up and maintenance of records.
ME E14.2	The facility has established procedures for monitoring during anaesthesia and maintenance of records.
ME E14.3	The facility has established procedures for Post-anaesthesia care.
Standard E15	The facility has defined and established procedures of Operation theatre services.
ME E15.1	The facility has established procedures OT Scheduling.
ME E15.2	The facility has established procedures for Preoperative care.
ME E15.3	The facility has established procedures for Surgical Safety.
ME E15.4	The facility has established procedures for Post operative care.
Standard E16	The facility has defined and established procedures for end of life care and death.
ME E16.1	Death of admitted patient is adequately recorded and communicated.
ME E16.2	The facility has standard procedures for handling the death in the hospital.
ME E16.3	The facility has standard procedures for conducting post-mortem, its recording and meeting its obligation under the law.
	obligation under the law.
	Maternal & Child Health Services
Standard E17	
Standard E17 ME E17.1	Maternal & Child Health Services
	Maternal & Child Health Services The facility has established procedures for Antenatal care as per guidelines.
ME E17.1	Maternal & Child Health Services The facility has established procedures for Antenatal care as per guidelines. There is an established procedure for Registration and follow up of pregnant women. There is an established procedure for History taking, Physical examination, and counselling of each
ME E17.1 ME E17.2	Maternal & Child Health Services The facility has established procedures for Antenatal care as per guidelines. There is an established procedure for Registration and follow up of pregnant women. There is an established procedure for History taking, Physical examination, and counselling of each antenatal woman, visiting the facility.
ME E17.1 ME E17.2 ME E17.3	Maternal & Child Health Services The facility has established procedures for Antenatal care as per guidelines. There is an established procedure for Registration and follow up of pregnant women. There is an established procedure for History taking, Physical examination, and counselling of each antenatal woman, visiting the facility. The facility ensures availability of diagnostic and drugs during antenatal care of pregnant women. There is an established procedure for identification of High risk pregnancy and appropriate
ME E17.1 ME E17.2 ME E17.3 ME E17.4	Maternal & Child Health Services The facility has established procedures for Antenatal care as per guidelines. There is an established procedure for Registration and follow up of pregnant women. There is an established procedure for History taking, Physical examination, and counselling of each antenatal woman, visiting the facility. The facility ensures availability of diagnostic and drugs during antenatal care of pregnant women. There is an established procedure for identification of High risk pregnancy and appropriate treatment/referral as per scope of services. There is an established procedure for identification and management of moderate and severe
ME E17.1 ME E17.2 ME E17.3 ME E17.4 ME E17.5	Maternal & Child Health Services The facility has established procedures for Antenatal care as per guidelines. There is an established procedure for Registration and follow up of pregnant women. There is an established procedure for History taking, Physical examination, and counselling of each antenatal woman, visiting the facility. The facility ensures availability of diagnostic and drugs during antenatal care of pregnant women. There is an established procedure for identification of High risk pregnancy and appropriate treatment/referral as per scope of services. There is an established procedure for identification and management of moderate and severe anaemia.
ME E17.1 ME E17.2 ME E17.3 ME E17.4 ME E17.5 ME E17.6	Maternal & Child Health Services The facility has established procedures for Antenatal care as per guidelines. There is an established procedure for Registration and follow up of pregnant women. There is an established procedure for History taking, Physical examination, and counselling of each antenatal woman, visiting the facility. The facility ensures availability of diagnostic and drugs during antenatal care of pregnant women. There is an established procedure for identification of High risk pregnancy and appropriate treatment/referral as per scope of services. There is an established procedure for identification and management of moderate and severe anaemia. Counselling of pregnant women is done as per standard protocol and gestational age.
ME E17.1 ME E17.2 ME E17.3 ME E17.4 ME E17.5 ME E17.6 Standard E18	Maternal & Child Health Services The facility has established procedures for Antenatal care as per guidelines. There is an established procedure for Registration and follow up of pregnant women. There is an established procedure for History taking, Physical examination, and counselling of each antenatal woman, visiting the facility. The facility ensures availability of diagnostic and drugs during antenatal care of pregnant women. There is an established procedure for identification of High risk pregnancy and appropriate treatment/referral as per scope of services. There is an established procedure for identification and management of moderate and severe anaemia. Counselling of pregnant women is done as per standard protocol and gestational age. The facility has established procedures for Intranatal care as per guidelines.
ME E17.1 ME E17.2 ME E17.3 ME E17.4 ME E17.5 ME E17.6 Standard E18 ME E18.1	The facility has established procedures for Antenatal care as per guidelines. There is an established procedure for Registration and follow up of pregnant women. There is an established procedure for History taking, Physical examination, and counselling of each antenatal woman, visiting the facility. The facility ensures availability of diagnostic and drugs during antenatal care of pregnant women. There is an established procedure for identification of High risk pregnancy and appropriate treatment/referral as per scope of services. There is an established procedure for identification and management of moderate and severe anaemia. Counselling of pregnant women is done as per standard protocol and gestational age. The facility has established procedures for Intranatal care as per guidelines. The facility staff adheres to standard procedures for management of second stage of labor.
ME E17.1 ME E17.2 ME E17.3 ME E17.4 ME E17.5 ME E17.6 Standard E18 ME E18.1 ME E18.2	Maternal & Child Health Services The facility has established procedures for Antenatal care as per guidelines. There is an established procedure for Registration and follow up of pregnant women. There is an established procedure for History taking, Physical examination, and counselling of each antenatal woman, visiting the facility. The facility ensures availability of diagnostic and drugs during antenatal care of pregnant women. There is an established procedure for identification of High risk pregnancy and appropriate treatment/referral as per scope of services. There is an established procedure for identification and management of moderate and severe anaemia. Counselling of pregnant women is done as per standard protocol and gestational age. The facility has established procedures for Intranatal care as per guidelines. The facility staff adheres to standard procedures for management of second stage of labor. The facility staff adheres to standard procedure for active management of third stage of labor
ME E17.1 ME E17.2 ME E17.3 ME E17.4 ME E17.5 ME E17.6 Standard E18 ME E18.1 ME E18.2 ME E18.3	The facility has established procedures for Antenatal care as per guidelines. There is an established procedure for Registration and follow up of pregnant women. There is an established procedure for History taking, Physical examination, and counselling of each antenatal woman, visiting the facility. The facility ensures availability of diagnostic and drugs during antenatal care of pregnant women. There is an established procedure for identification of High risk pregnancy and appropriate treatment/referral as per scope of services. There is an established procedure for identification and management of moderate and severe anaemia. Counselling of pregnant women is done as per standard protocol and gestational age. The facility has established procedures for Intranatal care as per guidelines. The facility staff adheres to standard procedures for management of second stage of labor. The facility staff adheres to standard procedure for active management of third stage of labor The facility staff adheres to standard procedures for routine care of newborn immediately after birth.
ME E17.1 ME E17.2 ME E17.3 ME E17.4 ME E17.5 ME E17.6 Standard E18 ME E18.1 ME E18.2 ME E18.3 ME E18.4	The facility has established procedures for Antenatal care as per guidelines. There is an established procedure for Registration and follow up of pregnant women. There is an established procedure for History taking, Physical examination, and counselling of each antenatal woman, visiting the facility. The facility ensures availability of diagnostic and drugs during antenatal care of pregnant women. There is an established procedure for identification of High risk pregnancy and appropriate treatment/referral as per scope of services. There is an established procedure for identification and management of moderate and severe anaemia. Counselling of pregnant women is done as per standard protocol and gestational age. The facility has established procedures for Intranatal care as per guidelines. The facility staff adheres to standard procedures for management of second stage of labor. The facility staff adheres to standard procedure for active management of third stage of labor The facility staff adheres to standard procedures for routine care of newborn immediately after birth. There is an established procedure for assisted and C-section deliveries per scope of services. The facility staff adheres to standard protocols for identification and management of Pre

ME E18.8	The facility staff adheres to standard protocol for identification and management of preterm delivery.
ME E18.9	Staff identifies and manages infection in pregnant woman
ME E18.10	There is Established protocol for newborn resuscitation is followed at the facility.
ME E18.11	The facility ensures Physical and emotional support to the pregnant women means of birth companion of her choice
Standard E19	The facility has established procedures for postnatal care as per guidelines
ME E19.1	The facility staff adheres to protocol for assessments of condition of mother and baby and providing adequate postpartum care
ME E19.2	The facility staff adheres to protocol for counseling on danger signs, post-partum family planning and exclusive breast feeding
ME E19.3	The facility staff adheres to protocol for ensuring care of newborns with small size at birth
ME E19.4	The facility has established procedures for stabilization/treatment/referral of post natal complications
ME E19.5	The facility ensures adequate stay of mother and newborn in a safe environment as per standard Protocols
ME E19.6	There is established procedure for discharge and follow up of mother and newborn
Standard E20	The facility has established procedures for care of new born, infant and child as per guidelines
ME E20.1	The facility provides immunization services as per guidelines
ME E20.2	Triage, Assessment & Management of newborns, infant & children having emergency signs are done as per guidelines
ME E20.3	Management of Low birth weight newborns is done as per guidelines
ME E20.4	Management of neonatal asphyxia is done as per guidelines
ME E20.5	Management of neonatal sepsis is done as per guidelines
ME E20.6	Management of children with Jaundice is done as per guidelines.
ME E20.7	Management of children presenting with fever, cough/ breathlessness is done as per guidelines
ME E20.8	Management of children with severe acute Malnutrition is done as per guidelines
ME E20.9	Management of children presenting diarrhoea is done per guidelines
ME E20.10	The facility ensures optimal breast feeding practices for new born & infants as per guidelines
Standard E21	The facility has established procedures for abortion and family planning as per government guidelines and law.
ME E21.1	Family planning counselling services provided as per guidelines.
ME E21.2	The facility provides spacing method of family planning as per guideline.
ME E21.3	The facility provides limiting method of family planning as per guideline.
ME E21.4	The facility provide counselling services for abortion as per guideline.
ME E21.5	The facility provide abortion services for 1st trimester as per guideline.
ME E21.6	The facility provide abortion services for 2nd trimester as per guideline.
Standard E22	The facility provides Adolescent Reproductive and Sexual Health services as per guidelines.
ME E22.1	The facility provides Promotive ARSH Services.

ME E22.2	The facility provides Preventive ARSH Services.
ME E22.3	The facility provides Curative ARSH Services.
ME E22.4	The facility provides Referral Services for ARSH.
	National Health Programmes
Standard E23	The facility provides National health Programme as per operational/Clinical Guidelines.
ME E23.1	The facility provides services under National Vector Borne Disease Control Programme as per guidelines.
ME E23.2	The facility provides services under Revised National TB Control Programme as per guidelines .
ME E23.3	The facility provides services under National Leprosy Eradication Programme as per guidelines.
ME E23.4	The facility provides services under National AIDS Control Programme as per guidelines.
ME E23.5	The facility provides services under National Programme for control of Blindness as per guidelines .
ME E23.6	The facility provides services under Mental Health Programme as per guidelines .
ME E23.7	The facility provides services under National Programme for the health care of the elderly as per guidelines .
ME E23.8	The facility provides service under National Programme for Prevention and Control of cancer, diabetes, cardiovascular diseases & stroke (NPCDCS) as per guidelines .
ME E23.9	The facility provide service for Integrated disease surveillance Programme.
ME E23.10	The facility provide services under National Programme for prevention and control of deafness.

AREA OF CONCERN - F: INFECTION CONTROL

Overview

The first principle of health care is "to do no harm". As Public Hospitals usually have high occupancy, the Infection control practices become more critical to avoid cross-infection and its spread. This area of concern covers Infection control practices, hand-hygiene, antisepsis, Personal Protection, processing of equipment, environment control, and Biomedical Waste Management.

Following is the brief description of the Standards within this area of concern:

3	
STANDARD F1 THE FACILITY HAS INFECTION CONTROL PROGRAMME AND PROCEDURES IN PLACE FOR PREVENTION AND MEASUREMENT OF HOSPITAL ASSOCIATED INFECTION	Standard F1 is concerned with the implementation of Infection control programme at the facility. It is includes existence of functional infection control committee, microbiological surveillance, measurement of hospital acquired infection rates, periodic medical check-up and immunization of staff and monitoring of Infection control Practices. Hospital administration should be interacted to assess the functioning of infection control committee. Records should be reviewed for confirming the culture surveillance practices, monitoring of Hospital acquired infection, status of staff immunization, etc. Implementation of antibiotic policy can be assessed though staff interview, perusal of patient record and usage pattern of antibiotic.
STANDARD F2 THE FACILITY HAS DEFINED AND IMPLEMENTED PROCEDURES FOR ENSURING HAND HYGIENE PRACTICES AND ANTISEPSIS	Standard F2 is concerned with practices of hand-washing and antisepsis. Availability of Hand washing facilities with soap and running water should be observed at the point of use. Technique of hand-washing for assessing the practices, and effectiveness of training may be observed.
STANDARD F3 THE FACILITY ENSURES STANDARD PRACTICES AND MATERIALS FOR PERSONAL PROTECTION	Standard F3 is concerned with usage of Personal Protection Equipment (PPE) such as gloves, mask, apron, etc. Interaction with staff may reveal the adequacy of supply of PPE.
STANDARD F4 THE FACILITY HAS STANDARD PROCEDURES FOR PROCESSING OF EQUIPMENT AND INSTRUMENTS	Standard F4 is concerned with standard procedures, related to processing of equipment and instruments. It includes adequate decontamination, cleaning, disinfection and sterilization of equipment and instruments. These practices should be observed and staff should be interviewed for compliance to certain standard procedures.
STANDARD F5 PHYSICAL LAYOUT AND ENVIRONMENTAL CONTROL OF THE PATIENT CARE AREAS ENSURES INFECTION PREVENTION	Standard F5 pertains to environment cleaning. It assesses whether lay out and arrangement of processes are conducive for the infection control or not. Environment cleaning processes like mopping, especially in critical areas like OT and ICU should be observed for the adequacy and technique.
STANDARD F6 THE FACILITY HAS DEFINED AND ESTABLISHED PROCEDURES FOR SEGREGATION, COLLECTION, TREATMENT AND DISPOSAL OF BIO MEDICAL AND HAZARDOUS WASTE	Standard F6 is concerned with Management of Biomedical waste management including its segregation, transportation, disposal and management of sharps. Availability of equipment and practices of segregation can be directly observed. Staff should be interviewed about the procedure for management of the needle stick injuries. Storage and transportation of waste should be observed and records are verified.

	Area of Concern - F: Measurable Elements Infection Control
Standard F1	The facility has infection control Programme and procedures in place for prevention and measurement of hospital associated infection.
ME F1.1	The facility has functional infection control committee.
ME F1.2	The facility has provision for Passive and active culture surveillance of critical & high risk areas.
ME F1.3	The facility measures hospital associated infection rates.
ME F1.4	There is Provision of Periodic Medical Check-up and immunization of staff.
ME F1.5	The facility has established procedures for regular monitoring of infection control practices.
ME F1.6	The facility has defined and established antibiotic policy.
Standard F2	The facility has defined and Implemented procedures for ensuring hand hygiene practices and antisepsis.
ME F2.1	Hand washing facilities are provided at point of use.
ME F2.2	The facility staff is trained in hand washing practices and they adhere to standard hand washing practices.
ME F2.3	The facility ensures standard practices and materials for antisepsis.
Standard F3	The facility ensures standard practices and materials for Personal protection.
ME F3.1	The facility ensures adequate personal protection Equipment as per requirements.
ME F3.2	The facility staff adheres to standard personal protection practices.
Standard F4	The facility has standard procedures for processing of equipment and instruments.
ME F4.1	The facility ensures standard practices and materials for decontamination and cleaning of instruments and procedures areas.
ME F4.2	The facility ensures standard practices and materials for disinfection and sterilization of instruments and equipment.
Standard F5	Physical layout and environmental control of the patient care areas ensures infection prevention.
ME F5.1	Functional area of the department are arranged to ensure infection control practices
ME F5.2	The facility ensures availability of standard materials for cleaning and disinfection of patient care areas.
ME F5.3	The facility ensures standard practices are followed for the cleaning and disinfection of patient care areas.
ME F5.4	The facility ensures segregation infectious patients.
ME F5.5	The facility ensures air quality of high risk area.
Standard F6	The facility has defined and established procedures for segregation, collection, treatment and disposal of Bio Medical and hazardous Waste.
ME F6.1	The facility Ensures segregation of Bio Medical Waste as per guidelines and 'on-site' management of waste is carried out as per guidelines.
ME F6.2	The facility ensures management of sharps as per guidelines.
ME F6.3	The facility ensures transportation and disposal of waste as per guidelines.

AREA OF CONCERN - G: QUALITY MANAGEMENT

Overview

Quality management requires a set of interrelated activities that assure quality of services according to set standards and strive to improve upon it through a systematic planning, implementation, checking and acting upon the compliances. The standards in this area concern are the opportunities for improvement to enhance quality of services and patient satisfaction. These standards are in synchronization with facility based quality assurance programme given in 'Operational Guidelines'.

Following are the Standards under this area of Concern:

3	
STANDARD G1 THE FACILITY HAS ESTABLISHED ORGANIZATIONAL FRAMEWORK FOR QUALITY IMPROVEMENT	Standard G1 is concerned with creating a Quality Team at the facility and making it functional. Assessor may review the document and interact with Quality Team members to know how frequently they meet and responsibilities have been delegated to them. Quality team meeting records may be reviewed.
STANDARD G2 THE FACILITY HAS ESTABLISHED SYSTEM FOR PATIENT AND EMPLOYEE SATISFACTION	Standard G2 is concerned with having a system of measurement of patient and employee satisfaction. This includes periodic patients' satisfaction survey, analysis of the feedback and preparing action plan. Assessors should review the records pertaining to patient satisfaction and employee satisfaction survey to ascertain that Patient feedback is taken at prescribed intervals and adequate sample size is adequate.
STANDARD G3 THE FACILITY HAS ESTABLISHED INTERNAL AND EXTERNAL QUALITY ASSURANCE PROGRAMMES WHEREVER IT IS CRITICAL TO QUALITY	Standard G3 is concerned with implementation of internal quality assurance programmes within departments such as EQAS of diagnostic services, daily round and use of departmental check-lists, EQUAS records at laboratory, etc. Interview with Matron, Hospital Mangers etc may give information about how they conduct daily round of departments and usage of checklists.
STANDARD G4 THE FACILITY HAS ESTABLISHED, DOCUMENTED IMPLEMENTED AND MAINTAINED STANDARD OPERATING PROCEDURES FOR ALL KEY PROCESSES AND SUPPORT SERVICES.	Standard G4 is concerned with availability and adequacy of Standard operating procedures and work instructions with the respective process owners. Display of work instructions and clinical protocols should be observed during the assessment.
STANDARD G5 THE FACILITY MAPS ITS KEY PROCESSES AND SEEKS TO MAKE THEM MORE EFFICIENT BY REDUCING NON VALUE ADDING ACTIVITIES AND WASTAGES	Standard G5 concerns the efforts' made for the mapping and improving processes. Records should be checked to ensure that the critical processes have been mapped, wastes have been identified and efforts are made to remove them to make processes more efficient.
STANDARD G6 THE FACILITY HAS ESTABLISHED SYSTEM OF PERIODIC REVIEW AS INTERNAL ASSESSMENT, MEDICAL & DEATH AUDIT AND PRESCRIPTION AUDIT	Standard G6 pertains to the processes of internal assessment, medical and death audit at a defined periodicity. Review of Internal assessment and clinical audit records may revel their adequacy and periodicity.
STANDARD G7 FACILITY HAS DEFINED MISSION, VALUES, QUALITY POLICY AND OBJECTIVES, AND PREPARES A STRATEGIC PLAN TO ACHIEVE THEM	Every organization has a purpose for its existence and what it wants to be achieve in future. Public health facilities have been created not only to provide curative services, but also support health promotion in their target community and disease prevention. Therefore public hospitals not only cater needs of sick and those in need of medical care, but also provide holistic care, which includes preventive & promotive care.
	With this positioning it is very important that health facilities should clearly articulate their mission statement in consultation with internal and external stakeholders and disseminate it effectively amongst staff, visitors& community. The Mission statement may incorporate 'what is the purpose of existence', 'who are our users' and 'what do we intend to do by operating this facility'. Mission

statement should be pragmatic and simple so it can be easily understood by target audiences and they can relate it with their work. As the public health facility is part of larger public health system governed by State Health Department, it is recommended the facility's mission statement should be in congruence with mission of the State's Health department. Mission statement should be approved and endorsed by administration of facility and effectively communicated in local language through display. Caution should also be taken to keep the language simple and easily understandable.

This standard also requires health facilities to define core value that should be part of all policies & procedures, and are always considered while realizing the services to the patients and community. Being public hospital, facility should have core values of Honesty, transparency, Non–discrimination, ethical practices, Competence, empathy and goodwill towards community. It is also of utmost importance that how hospital administration plan and promote that these values amongst its staff so it becomes part of their attitude and work culture.

Quality policy is overall intension and direction of an organization related to quality as formally expressed by hospital administration. Hospital should define what they intend to achieve in terms of quality, safety and patient satisfaction. Quality Policy is should be aligned with the mission statement to achieve overall aim of the facility. To achieve the mission and quality policy, the facility should define commensurate objectives. Objectives are more tangible and short-term goals, with each objective targeting one specific issue or aspiration of organization. Objectives should be Specific, Measurable, Attainable, Relevant/realistic and Time-bound (SMART). Though Mission and Quality Policy are framed at the organizational level, objectives can be at departmental or activity level. Quality Policy and objectives should also be disseminated effectively to staff and other relevant stakeholders. It is equally important that hospital administration prepares a time bound plan to achieve these objectives and provide adequate resources to achieve them.

Assessment of this standard and related measurable elements can be done by reviewing the records pertaining to mission, quality policy and objectives. Assessors may also interview some of the staff about their awareness of Mission, Values, Quality Policy and objectives.

STANDARD G8

THE FACILITY SEEKS
CONTINUALLY IMPROVEMENT
BY PRACTICING QUALITY
METHOD AND TOOLS

Standard G8 is concerned with the practice of using Quality tools and methods like control charts, 5-'S', etc. The Assessor should look for any specific methods and tools practiced for quality improvement.

STANDARD G9

FACILITY HAS DEFINED,
APPROVED AND
COMMUNICATED RISK
MANAGEMENT FRAMEWORK
FOR EXISTING AND POTENTIAL
RISKS

Healthcare facilities of all level are exposed to risks from Internal and External sources, which may put attainment of Quality objective at a risk. In Public hospitals these risks may be patients' safety issues, shortage of supplies, fall in allocation of resources, man-made or natural disaster, failure to comply with statuary & legal requirements, Violence towards service providers or even risk of getting outdated or becoming obsolete. Hospitals are complex organizations and just reacting on occurred threats may not alone be helpful.

This standard requires healthcare facilities to develop, implement and continuously improve a risk management framework considering both internal and external threats. Risk Management framework should not be isolated exercise. It should be integrated with facilitie's objectives and intended Quality Management System (QMS).

In this direction, the initial step is to define scope of rick management and objectives of the framework keeping in mind the context and environment. The hospital administration should prepare a comprehensive list of current and perceived risks. It is also important to define the responsibility and process of reporting and managing risks. Facility should also have provision for training of staff on risk management framework.

STANDARD G10

FACILITY HAS ESTABLISHED PROCEDURES FOR ASSESSING, REPORTING, EVALUATING AND MANAGING RISK AS PER RISK MANAGEMENT PLAN Assessors may verify documents that defines facilities risk management system. Assessors should verify that potential risks has been identified in framework keeping in accordance to context of. Assessors can also interview hospital administration and staff for their knowledge and practice of risk management framework.

To implement risk management framework facility should prepare a risk management plan. The Plan will delineate responsibilities and timelines for risk management activities such as assessment and risk treatment. All staff and external stakeholders should be made aware of the plan in general and their roles &responsibilities in particular. Facility should define the criteria for identifying the risk and finalise its assessment tools. These tools may be a simple checklist, reporting format or work instruction for identifying risks. It may be checklist for fire safety preparedness, infection control audit, electrical safety audit or even an open ended questionnaire for staff on what potential threats they feel on their security at workplace. Once risks are identified, they should be analysed and evaluated for their impact. Based on their impact the risk should be graded - severe, moderate and low. Accordingly actions are taken to mitigate prevent or eliminate the risks. Actions may need to be prioritized in term of potential impact a rick may have. Facility should also establish a risk register. This register will record the identified or reported risk, their severity and actions to be taken.

Assessors should review relevant records for verify availability of a valid plan for risk management and whether risk management activities have been conducted as per plan. Assessors should also review risk register to see how facility has graded their risks and prioritized them for action.

	Area of Concern - G : Measurable Elements Quality Management	
Standard G1	The facility has established organizational framework for quality improvement.	
ME G1.1	The facility has a quality team in place.	
ME G1.2	The facility reviews quality of its services at periodic intervals.	
Standard G2	The facility has established system for patient and employee satisfaction.	
ME G2.1	Patient satisfaction surveys are conducted at periodic intervals.	
ME G2.2	The facility analyses the patient feedback, and root-cause analysis.	
ME G2.3	The facility prepares the action plans for the areas, contributing to low satisfaction of patients.	
Standard G3	The facility has established internal and external quality assurance Programmes wherever it is critical to quality.	
ME G3.1	The facility has established internal quality assurance programme in key departments.	
ME G3.2	The facility has established external assurance programmes at relevant departments.	
ME G3.3	The facility has established system for use of check lists in different departments and services.	
Standard G4	The facility has established, documented implemented and maintained Standard Operating Procedures for all key processes and support services.	
ME G4.1	Departmental standard operating procedures are available.	
ME G4.2	Standard Operating Procedures adequately describes process and procedures.	
ME G4.3	Staff is trained and aware of the procedures written in SOPs.	
ME G4.4	Work instructions are displayed at Point of use.	
Standard G 5	The facility maps its key processes and seeks to make them more efficient by reducing non value adding activities and wastages.	
ME G5.1	The facility maps its critical processes.	
ME G5.2	The facility identifies non value adding activities/waste/redundant activities.	
ME G5.3	The facility takes corrective action to improve the processes.	
Standard G6	The facility has established system of periodic review as internal assessment , medical & death audit and prescription audit.	
ME G6.1	The facility conducts periodic internal assessment.	
ME G6.2	The facility conducts the periodic prescription/medical/death audits.	
ME G6.3	The facility ensures non compliances are enumerated and recorded adequately.	
ME G6.4	Action plan is made on the gaps found in the assessment/audit process.	
ME G6.5	Planned actions are implemenated through Quality improvement cycle (PDCA)	
Standard G7	G7 The facility has defined Mission, Values, Quality policy and Objectives, and prepares	
	strategic plan to achieve them.	
ME G7.1	The facility has defined mission statement.	
ME G7.2	The facility has defined core values of the organization.	
ME G7.3	The facility has defined Quality policy, which is in congruency with the mission of facility.	
ME G7.4	The facility has defined quality objectives to achieve mission and quality policy.	
ME G7.5	Mission, Values, Quality policy and objectives are effectively communicated to staff and users of services.	
ME G7.6	The facility prepares strategic plan to achieve mission, quality policy and objectives.	

ME G7.7	The facility periodically reviews the progress of strategic plan towards mission, policy and objectives.	
Standard G8	The facility seeks continually improvement by practicing Quality method and tools.	
ME G8.1	The facility uses method for quality improvement in services.	
ME G8.2	The facility uses tools for quality improvement in services.	
Standard G9	The facility has defined, approved and communicated Risk Management framework for existing and potential risks.	
ME G9.1	Risk Management framework has been defined including context, scope, objectives and criteria.	
ME G9.2	Risk Management framework defines the responsibilities for identifying and managing risk at each level of functions.	
ME G9.3	Risk Management Framework includes process of reporting incidents and potential risk to all stakeholders	
ME G9.4	A compressive list of current and potential risk including potential strategic, regulatory, operational, financial, environmental risks has been prepared.	
ME G9.5	Modality for staff training on risk management is defined	
ME G9.6	Risk Management Framework is reviewed periodically	
Standard G10	The facility has established procedures for assessing, reporting, evaluating and managing risk as per Risk Management Plan	
ME G10.1	Risk management plan has been prepared and approved by the designated authority and there is a system of its updation at least once in a year.	
ME G10.2	Risk Management Plan has been effectively communicated to all the staff, and as well as relevant external stakeholders.	
ME G10.3	Risk assessment criteria and checklist for assessment have been defined and communicated to relevant stakeholders	
ME G10.4	Periodic assessment for Physical and Electrical risks is done as per defined criteria	
ME G10.5	Periodic assessment for potential disasters including fire is done as per defined criteria	
ME G10.6	Periodic assessment for Medication and Patient care safety risks is done as per defined criteria.	
ME G10.7	Periodic assessment for potential risk regarding safety and security of staff including violence against service providers is done as per defined criteria	
ME G10.8	Risks identified are analyzed evaluated and rated for severity.	
ME G10.9	Identified risks are treated based on severity and resources available.	
ME G10.10	A risk register is maintained and updated regularly to risk records identified risks, there severity and action to be taken.	

AREA OF CONCERN - H: OUTCOME

Overview

Measurement of the quality is critical to improvement of processes and outcomes. This area of concern has four standard measures for quality- Productivity, Efficiency, Clinical Care and Service quality in terms of measurable indicators. Every standard under this area has two aspects – Firstly, there is a system of measurement of indicators at the health facility; and secondly, how the hospital meets the benchmark. It is realised that at the beginning many indictors given in these standards may not be getting measured across all facilities, and therefore it would be difficult to set benchmark beforehand. However, with the passage of time, the state can set their benchmarks, and evaluate performance of health facilities against the set benchmarks.

Following is the brief description of the Standards in this area of concern:

STANDARD H1 THE FACILITY MEASURES PRODUCTIVITY INDICATORS AND ENSURES COMPLIANCE WITH STATE/NATIONAL BENCHMARKS	Standard H1 is concerned with the measurement of Productivity indicators and meeting the benchmarks. This includes utilization indicators like bed occupancy rate and C-Section rate. Assessor should review these records to ensure that theses indictors are getting measured at the health facility.
STANDARD H2 THE FACILITY MEASURES EFFICIENCY INDICATORS AND ENSURE TO REACH STATE/ NATIONAL BENCHMARK	Standard H2 pertains to measurement of efficiency indicators and meeting benchmark. This standard contains indicators that measure efficiency of processes, such as turnaround time, and efficiency of human resource like surgery per surgeon. Review of records should be done to assess that these indicators have been measured correctly.
STANDARD H3 THE FACILITY MEASURES CLINICAL CARE & SAFETY INDICATORS AND TRIES TO REACH STATE/NATIONAL BENCHMARK	Standard H3 is concerned with the indicators of clinical quality, such as average length of stay and death rates. Record review should be done to see the measurement of these indicators.
STANDARD H4 THE FACILITY MEASURES SERVICE QUALITY INDICATORS AND ENDEAVOURS TO REACH STATE/ NATIONAL BENCHMARK	Standard H4 is concerned with indicators measuring service quality and patient satisfaction like Patient satisfaction score and waiting time and LAMA rate.

Area of Concern - H: Measurable Elements Outcomes		
Standard H1	The facility measures Productivity Indicators and ensures compliance with State/National Benchmarks.	
ME H1.1	The facility measures productivity Indicators on monthly basis	
ME H1.2	The facility endavours to improve its productivity indicators to meet benchmarks	
Standard H2	The facility measures Efficiency Indicators and ensure to reach State/National Benchmark.	
ME H2.1	The facility measures efficiency Indicators on monthly basis	
ME H2.2	The facility endavours to improve its efficiency indicators to meet benchmarks	
Standard H3	The facility measures Clinical Care & Safety Indicators and tries to reach State/National benchmark	
ME H3.1	The facility measures Clinical Care & Safety Indicators on monthly basis	
ME H3.2	The facility endavours to improve its clincal & safety indicators to meet benchmarks	
Standard H4	The facility measures Service Quality Indicators and endeavours to reach State/National benchmark	
ME H4.1	The facility measures Service Quality Indicators on monthly basis	
ME H4.2	The facility endavours to improve its service Quality indicators to meet benchmarks	



- 1. Standardization of Labour Room at Delivery Point by Maternal Health division Ministry of health & family Welfare, Government of India-2016
- 2. National Guidelines for Obstetric ICU/HDU
- 3. A Guide for advocating for respectful Maternity care by white ribbon alliance
- 4. Maa, Mother's Absolute affection, programme for promotion of Breastfeeding Ministry of health & family Welfare
- 5. National Guidelines on Lactation Management Center in Public Health Facilities
- 6. Guidelines for good Clinical Laboratory practices (GCLP) by Indian council of medical research
- 7 Infection control guidelines by Indian council of medical research
- 8 Pradhan Mantri Surakshit Matritva Abhiyan
- 9. An Introduction to Quality Assurance in Health Care, Avedis Donabedian.
- 10. Juran's Quality Handbook, Joseph. M. Juran, Fifth Edition, McGraw-Hill
- 11. District Health facility Guidelines for Development and Operations, WHO Regional Publication, Western Pacific Series 22, World Health Organization Regional Office for Western Pacific, 1998
- 12. Evaluation and Quality Improvement Program (EQuIP) standards, 4th Edition, Australian Council on Healthcare Standards
- 13. Facility based New born Care operational Guide, Guideline for Planning and implementation, Ministry of health and Family Welfare, Govt. of India
- 14. Guideline for enhancing optima Infant and Young Child feeding practices, Ministry of Health And Family welfare, Govt. of India
- 15. Guideline for implementing Sevottam, Dept. of Administration reform and Public Grievance, Ministry of Personal and Public Grievance and Pension, Govt of India
- 16. Guideline for Janani- Shishu Suraksha Karyakaram (JSSK), Maternal Health Division, Ministry of Health and Family welfare, Govt. of India
- 17. Implementation Guide on RCH-II, Adolescent and reproductive Sexual health Strategy, for State and District Program Manager, Ministry of Health and Family Welfare, Govt. of India
- 18. Indian Public Health Standards (IPHS), Guidelines for District Hospitals (101 to 500 Bedded), Revised 2011, Directorate General of Health Services, Ministry of Health & Family Welfare, Govt. of India.
- 19. International Covenant on Social, Economic and Cultural Rights (ICESCR), 1976
- 20. IS 10905, Part -2, Recommendations for basic requirements of general hospital buildings: Part 2 Medical services department buildings, 1984.
- 21. IS 10905, Part -3, Recommendations for Basic Requirements of General Hospital Buildings Part 3: Engineering Services Department Buildings, 1984

- 22. IS 10905, Part-1, Recommendations for basic requirements of general hospital buildings: Part 1 Administrative and hospital services department buildings, 1984
- 23. IS 12433, Part -1, Basic requirements for hospital planning: Part 1 up to 30 bedded hospitals,1988
- 24. IS 12433, Part -2, Basic Requirements for Hospital Planning Part 2: UP to 100 Bedded Hospital, 2001
- 25. IS 13808 : Part 1, Quality management for hospital services (Up to 30-bedded hospitals) Guidelines : Part 1 Outpatient department (OPD) and Emergency Services, 1993
- 26. IS 13808: Part 2, Quality Management Procedures for Diagnostic and Blood Transfusion Services Guidelines Part 2: Up to 30-Bedded Hospitals, 1993
- 27. IS 13808: Part 3, Quality management for hospital services (up to 30 bedded hospitals) Guidelines: Part 3 Wards, nursing services and operation theatre, 1993
- 28. IS 15195, Performance Guidelines for Quality Assurance in Hospital Services up to 30-Bedded Hospitals, 2002
- 29. IS 15461, Performance Guidelines for Quality Assurance in Hospital Services up to 100-Bedded Hospitals, 2004 22. IS 4347, Code of practice for Hospital lighting, 1967
- 30. ISO 15189, Medical Laboratories- Particular requirements for quality and competence, Second edition.
- 31. ISO 9001, Quality Management System requirement, Fourth Edition
- 32. Janani Suraksha Yojana, Govt of India, Ministry of Health and Family Welfare, Maternal Health Division
- 33. Joint Commission International Accreditation Standard for Hospital, 4th Edition
- 34. National Accreditation Board for Hospital and Healthcare Provider, 3rd Edition.
- 35. National Guideline for Improvement of Quality and Safety of Healthcare Institutions (For Line Ministry and Provincial Hospital, First Edition.
- 36. ICU Planning and Designing in India Guidelines 2010, Indian Society for Critical Care Medicine
- 37. Quality Indicators for ICU, 2009, Indian Society of Critical Care Medicine
- 38. National List of Essential List, 2011, Ministry of Health & Family Welfare, Government of India,
- 39. Guidelines and Space Standards for Building Barrier Free Built Environment for disabled and elderly persons,1998 CPWD, Ministry of Urban Affairs and Employment
- 40. Fundamental elements of Quality of Care, A simple framework, Judith Bruce, Studies in family planning 1990
- 41. Quality Management in Public Health Facilities An Implementation Handbook, National Health Systems Resource Centre, New Delhi
- 42. Quality Management in Public Health Facilities- Traversing Gaps, National Health Systems resource Centre
- 43. Essential Standards of Quality and Safety, Guidance about compliance, March 2010, Care Quality Commission, United Kingdom
- 44. Principles of Best Practices in Clinical Audit, National Institute of Clinical Excellence, United Kingdom,
- 45. Operational Guidelines for Integrated Counselling and testing Center, 2007, National AIDS Control organization
- 46. Operational Guidelines for ART Centers, National AIDS control organization, MoHFW, Government of India
- 47. Operational Guidelines for Facility Based Management of Children with Severe Acute Malnutrition, 2011, MoHFW, Government of India

- 48. Handbook for Vaccine and Cold Chain Handlers, 2010, MoHFW, Government of India
- 49. Twelfth Five Year Plan, Social Sectors, 2012-2017, Planning Commission, Government of India
- 50. Quality Management in Hospitals, S. K. Joshi, Jaypee Publishers, New delhi
- 51. Health Care Case Laws in India, entre for Enquiry into Health and Allied Themes (CEHAT)
- 52. Infection Management and Environment Plan, Guidelines for Healthcare workers for waste management and infection control in community health centres.
- 53. Practical Guidelines for Infection Control in Health Care Facilities, World Health Organization
- 54. IWA1, Quality Management Systems Guidelines for Processes improvements in health services organizations, 2005, International Organization for Standardization.
- 55. ISO 19011: 2011, Guidelines for auditing management systems , International Organization for Standardization
- 56. Navjaat Sishu Surakasha Karyakram, Training Manual, MoHFW, Government of India
- 57. Technical and Operational Guidelines for TB Control, Central TB Division, MoHFW, Government of India
- 58. Guidelines for Diagnosis and treatment of malaria in India, 2011, National Vector Born disease control program, Gol, MohFW
- 59. Guidelines for Eye ward & Operation theatre, National Program for control of Blindness, MoHFW, Gol
- 60. Operational Guidelines on National Programme For Prevention And Control Of Cancer, Diabetes, Cardiovascular Diseases & Stroke (NPCDCS), MoHFW, Government of India
- 61. Training Manual for Medical Officers for Hospital Based disease Surveillance, Integrated Disease Surveillance Project, National Centre for Disease control.
- 62. Disability prevention and medical rehabilitation, Guidelines for Primary, Secondary and Tertiary level care, National Leprosy Eradication Program, MoHFW, Government
- 63. A strategic approach for reproductive, maternal, new born, child and adolescent health (RMNCH+A) in India, MoHFW, Government of India
- 64. Rashtriya Bal Swasthya Karyakram (RBSK), Operational Guidelines, MoHFW, 2013, Government of India
- 65. Operational Guidelines for Rogi Kalyan Samitis, Health & Family Welfare Department, Government of West Bengal
- 66. Maternal & Newborn Health Kit, Maternal Health Division, Ministry of Health & Family welfare, Government of India
- 67. Infection Prevention Practices in Emergency Obstetric Care, EnganderHealth
- 68. Laboratory Safety Manual, Third Edition, 2004, World Health Organization
- 69. Crossing The Quality Chasm: A New Health System for the 21st Century, Institute on Medicine, USA
- 70. Accreditation of Public Health Facilities, Evaluating the impact of the initiatives taken on improving service delivery, documenting the challenges and successful practices, 2012, Deloitte India
- 71. Quality & Accreditation of Health Services A Global Review, ISQUA & WHO
- 72. Gender Analysis in Health –A review of selected tools, World Health Organization
- 73. Governing Public Hospitals, Reform strategies and the movement towards institutional autonomy, 2011, World Health Organization

- 74. Environmentally sound management of mercury waste in Health Care Facilities, Central Pollution Control Board
- 75. ICD 10 -International Statistical Classification of Diseases and Related Health problems, 2010 Edition, World Health organization
- 76. Infection Prevention, Guidelines for Healthcare facilities with limited resources, JHPIEGO
- 77. Manual for Medical officers, dealing with child victims of trafficking and commercial sexual exploitation, UNICEF
- 78. Medical records Manual, A Guide for Developing Country, World Health Organization
- 79. Evaluating the quality of care for severe pregnancy complications, The WHO near miss approach for maternal health, World Health Organization
- 80. Guidelines for Hospital Emergency Preparedness Planning, National Disaster Management Division, Ministry of Home affairs, Government of India.
- 81. Diagnostic Audit Guide 2002, Guide to Indicators, Operation Theatres, Audit Commission, National Health Services, UK
- 82. Determinants of patient satisfaction in public hospitals and their remediabilities, Nikhil Prakash, Parminder Gautam, JN Srivastava, BMC Proceedings 2012
- 83. Measuring efficiency of emergency processes using value stream maps at Sick Newborn Care unit, Nikhil Prakash, Deepika Sharma, JN Srivastava, EMS 2013
- 84. Safe blood & Blood Products, Indicators and Quality of Care, World Health Organization
- 85. Site assessment and strengthening for maternal health and new born health programs, JHPIEGO
- 86. Women- Friendly health services experience in maternal care, World Health organization
- 87. The Quality Improvement Tool book, National Health Systems Resource Center
- 88. Toyota Production system, Beyond Large Scale Production, 1988 Taiichi Ohno
- 89. Value Stream Mapping for Healthcare Made Easy, Cindy jimerson, CRC press, New York
- 90. Mistake proofing: the design of Health care AHRQ, USA
- 91. The Quality Tool Box, Nancy R Tague, ASQ Quality Press
- 92. To Err is Human: Building a safer health system, Institute of Medicine
- 93. Safety code for medical diagnostic x-ray equipment and installations, 2001, Atomic Energy Regulation Board
- 94. Guidelines for Good Clinical Laboratory Practices (GCLP), 2008, Indian Council of Medical Research
- 95. Hutchinson Clinical Methods, 23rd Edition, Saunders Ltd.2012
- 96. Surgical care at District Hospital, World Health Organization
- 97. District Quality Assurance Programme for Reproductive Health Services, An Operational Manual, 2006 Department of Health and Family Welfare Government of Gujarat.
- 98. Healthcare Quality Standards, Process Guide, National Institute of Clinical Excellence, United Kingdom
- 99. Bio Medical Waste (Management & handling) 1998
- 100. Medical Termination of Pregnancy Act 1971
- 101. Pre Conception & Pre Natal Diagnostic Test Act 1996
- 102. Person with Disability act 1995

List of Amendments done (2016)			
Added			
Standards (2016)	Measurable Elements (2016)		
B6	ME B6.1 – ME B6.11		
C7	ME C7.1 – ME C7.11		
G9	ME G9.1 – ME G9.6		
G10	ME G10.1 – ME G10.10		
C4	ME C4.6 & ME C4.7		
E9	ME E9.4		
E16	ME E16.3		
G7	ME G7.1 – ME G7.4 to ME G7.1 – ME G7.7		
List of Amendments done (2018)			
Standards (2018)	Measurable Elements (2018)		
A4	ME A4.12		
E18	ME E18.1, 18.2, 18.3, 18.5, 18.6, 18.7, 18.8, 18.9, 18.11		
E19	ME E19.3		
E20	ME E20.5, ME E20.6, ME E20.10		
E18	ME E18.1, ME E18.3		
H1	ME H1.3		
Rephrased			
G6	ME G6.5		
E18	ME E18.10		
E19	ME E19.1, ME E19.3		
E20	ME E20.4		
	Standards (2016) B6 C7 G9 G10 C4 E9 E16 G7 List of Am Standards (2018) A4 E18 E19 E20 E18 H1 G6 E18 E19		



	S. No Key word Reference in Quality Measurement System		
1	Abortion	ME E21.5 & ME21.6	
2	Action Plan	ME G 6.4	
3	Admission	ME E1.2	
4	Adolescent health	Standard E22	
5	Affordability	Standard B5	
6	Ambulances	ME 11.4	
7	Amenities	ME C1.2	
8	Anaesthetic Services	Standard 14	
9	Animals	ME D4.6	
10	Antenatal Care	Standard E 17	
11	Antibiotic Policy	ME F1.5	
12	Assessment	Standard E2	
13	Behaviour	ME B3.3 for Behaviour of staff towards patients	
14	Below Poverty Lime	ME B 5.3	
15	Bio Medical Waste Management	Standard F6	
16	Blood Bank Standard	E12	
17	C- Section ME	E 18.2	
18	Calibration ME	D1.2	
19	Central Oxygen and Vacuum Supply	ME 5.3	
20	Checklist	ME G 3.3	
21	Citizen Charter	ME B1.3	
22	Cleanliness	ME D4.2	
23	Clinical Indicators	Standard H3	
24	Cold Chain	ME D2.7	
25	Communication	ME C1.5	
26	Community	Participation Area of Standard A6 for Service provision Standard D8 for processes	
27	Confidentiality	ME B3.2	
28	Consent	ME B4.1	

	S. No Key word Refer	ence in Quality Measurement System
29	Continuity of care	Standard E3
30	Contract Management	Standard D12
31	Corrective & Preventive Action	ME G6.5
32	Culture Surveillance	ME F1.2
33	Death	Standard E 16
34	Death Audit	ME G6.2
35	Decontamination	ME F 4.1
36	Diagnostic Equipment	ME C6.3
37	Diagnostic Services	Standard A4 for Service Provision Standard E 12 for Technical Processes
38	Dietary services	Standard 6
39	Disable Friendly	ME B2.3
40	Disaster Management	ME 11.3
41	Discharge	Standard E9
42	Discrimination	ME B2.4
43	Disinfection	ME F4.2
44	Display of Clinical Protocols	ME G4.4
45	Dress Code	ME D11.3
46	Drug Safety	Standard E7
47	Drugs	Standard C5
48	Duty Roster	ME D11.2
49	Efficiency	Standard H2
50	Electrical Safety	ME 2.3
51	Emergency Drug Tray	ME C5.3
52	Emergency protocols	ME 11.2
53	Emergency services	Standard E11
54	End of life care	Standard E16
55	Environment control	Standard F5
56	Equipment & Instrument	Standard C6
57	Expiry Drugs	ME D2.4
58	External Quality Assurance Program	ME G3.2
59	Facility Management	Standard D4
60	Family Planning	Standard E21
61	Family Planning Surgeries	ME E21.2
62	Fee Drugs	ME B5.2
63	Financial Management	Standard D9

	S. No Key word Refere	nce in Quality Measurement System
64	Fire Safety	Standard C3
65	Form Formats	ME 8.5
66	Furniture	ME C6.7
67	Gender Sensitivity	Standard B2
68	Generic Drugs	ME E6.1
69	Grievance redressal	ME B4.5
70	Hand Hygiene	Standard F2
71	Handover	ME E4.3
72	Help Desk	ME B1.7
73	High alert drugs	ME E7.1
74	High Risk Patients	ME E5.2
75	HIV-AIDS	ME B3.4 for Confidentiality and Privacy of People living with HIV-AIDS ME 23.4 for processes related to testing and treatment of HIV- AIDS
76	Hospital Acquired infection	ME F1.3
77	House keeping	Standard D4
78	Human Resource	Standard C4
79	Hygiene	ME D4.2
80	Identification	ME E4.1 for identification of patients
81	IEC/BCC	ME B1.5
82	Illumination	ME D3.1
83	Immunization	ME E20.1
84	Indicators	Area of Concern H
85	Infection Control	Area of Concern F
86	Infection Control Committee	ME F1.1
87	Information	Standard B1 for information about services, ME 4.2 for information about patient rights
88	Initial assessment	ME E2.1
89	Inputs	Area of Concern C
90	Intensive Care	Standard E10
91	Internal Assessment	ME G6.1
92	Intranatal Care	Standard E18
93	Inventory Management	Standard D2
94	Job Description	ME D11.1
95	Junk Material	ME D4.5

96Key Performance IndicatorsArea of Concern H97LandscapingME D4.498LaundryStandard D799LayoutME C1.3100LicencesME 10.1101LinenME D7.1 &7.2102Low Birth weightME E20.3103MaintenanceStandard D1 for Equipments Maintenance104Medical AuditME G6.2105Medico Legal CasesME 11.5106National Health ProgramsStandard A4 for Service Provision Standard E 23 for Clinical Processes107New born resuscitationME E18.4108Newborn CareStandard E20109Non Value ActivitiesME G5.2110Nursing CareStandard E4111Nutritional AssessmentME 6.1112Obstetric EmergenciesME E 18.3113Operating InstructionsME D1.3114Operating InstructionsME D1.3115OutcomeArea of Concern H116OutsourcingStandard E8117Patient RecordsStandards E8118Patient RightsArea of Concern B119Patient Satisfaction SurveyStandard G2120Personal ProtectionStandard G2121Physical SafetyStandard C2122Post MortemME E 16.4		S. No Key word Refere	nce in Quality Measurement System
98 Laundry Standard D7 99 Layout ME C1.3 100 Licences ME 10.1 101 Linen ME D7.1 &7.2 102 Low Birth weight ME E20.3 103 Maintenance Standard D1 for Equipments Maintenance Standard D4 for Infrastructure Maintenance 104 Medical Audit ME G6.2 105 Medico Legal Cases ME 11.5 106 National Health Programs Standard A4 for Service Provision Standard E 23 for Clinical Processes 107 New born resuscitation ME E18.4 108 Newborn Care Standard E20 109 Non Value Activities ME G5.2 110 Nursing Care Standard E4 111 Nutritional Assessment ME 6.1 112 Obstetric Emergencies ME E 18.3 113 Operating Instructions ME D1.3 114 Operation Theatre ME Standard E 15 115 Outcome Area of Concern H 116 Outsourcing Standard B1 117 Patient Records Standard SE8 118 Patient Rights Area of Concern B 119 Patient Satisfaction Survey Standard G2 120 Personal Protection Standard C2	96	Key Performance Indicators	Area of Concern H
99 Layout ME C1.3 100 Licences ME 10.1 101 Linen ME D7.1 &7.2 102 Low Birth weight ME E20.3 103 Maintenance Standard D1 for Equipments Maintenance Standard D4 for Infrastructure Maintenance Standard D4 for Infrastructure Maintenance Standard D4 for Infrastructure Maintenance Medical Audit ME G6.2 105 Medico Legal Cases ME 11.5 106 National Health Programs Standard A4 for Service Provision Standard E 23 for Clinical Processes 107 New born resuscitation ME E18.4 108 Newborn Care Standard E20 109 Non Value Activities ME G5.2 110 Nursing Care Standard E4 111 Nutritional Assessment ME 6.1 112 Obstetric Emergencies ME E 18.3 113 Operating Instructions ME D1.3 114 Operation Theatre ME Standard E 15 115 Outcome Area of Concern H 116 Outsourcing Standard D12 117 Patient Records Standard SE8 118 Patient Rights Area of Concern B 119 Patient Satisfaction Survey Standard G2 120 Personal Protection Standard C2	97	Landscaping	ME D4.4
Licences ME 10.1 Linen ME D7.1 &7.2 Low Birth weight ME E20.3 Maintenance Standard D1 for Equipments Maintenance Standard D4 for Infrastructure Maintenance Medical Audit ME G6.2 Medico Legal Cases ME 11.5 National Health Programs Standard A4 for Service Provision Standard E 23 for Clinical Processes New born resuscitation ME E18.4 Newborn Care Standard E20 Non Value Activities ME G5.2 Nursing Care Standard E4 Nutritional Assessment ME 6.1 Departing Instructions ME E18.3 Operating Instructions ME D1.3 Operating Instructions ME D1.3 Operating Instructions ME Standard E15 Outcome Area of Concern H Outsourcing Standard E8 Patient Records Standard G2 Patient Staisfaction Survey Standard G2 Personal Protection Standard F3 Physical Safety Standard C2	98	Laundry	Standard D7
Linen ME D7.1 &7.2 Low Birth weight ME E20.3 Maintenance Standard D1 for Equipments Maintenance Standard D4 for Infrastructure Maintenance Medical Audit ME G6.2 Medico Legal Cases ME 11.5 National Health Programs Standard A4 for Service Provision Standard E 23 for Clinical Processes New born resuscitation ME E18.4 Newborn Care Standard E20 Non Value Activities ME G5.2 Nursing Care Standard E4 Nutritional Assessment ME 6.1 Destetric Emergencies ME E 18.3 Operating Instructions ME D1.3 Operation Theatre ME Standard E 15 Outcome Area of Concern H Outsourcing Standard D12 Patient Records Standard G2 Personal Protection Standard F3 120 Physical Safety Standard C2	99	Layout	ME C1.3
Low Birth weight ME E20.3 Maintenance Standard D1 for Equipments Maintenance Standard D4 for Infrastructure Maintenance Medical Audit ME G6.2 Medico Legal Cases ME 11.5 National Health Programs Standard A4 for Service Provision Standard E 23 for Clinical Processes New born resuscitation ME E18.4 Newborn Care Standard E20 Non Value Activities ME G5.2 Nursing Care Standard E4 Nutritional Assessment ME 6.1 Obstetric Emergencies ME E 18.3 Operating Instructions ME D1.3 Operation Theatre ME Standard E 15 Outcome Area of Concern H Outsourcing Standard BE Patient Records Standard G2 Personal Protection Standard F3 Standard C2	100	Licences	ME 10.1
Maintenance Standard D1 for Equipments Maintenance Standard D4 for Infrastructure Maintenance Standard D4 for Infrastructure Maintenance 104 Medical Audit ME G6.2 105 Medico Legal Cases ME 11.5 106 National Health Programs Standard A4 for Service Provision Standard E 23 for Clinical Processes 107 New born resuscitation ME E18.4 108 Newborn Care Standard E20 109 Non Value Activities ME G5.2 110 Nursing Care Standard E4 111 Nutritional Assessment ME 6.1 112 Obstetric Emergencies ME E 18.3 113 Operating Instructions ME D1.3 114 Operation Theatre ME Standard E 15 115 Outcome Area of Concern H 116 Outsourcing Standard D12 117 Patient Records Standard B8 118 Patient Rights Area of Concern B 119 Patient Satisfaction Survey Standard F3 120 Personal Protection Standard C2	101	Linen	ME D7.1 &7.2
Standard D4 for Infrastructure Maintenance 104 Medical Audit ME G6.2 105 Medico Legal Cases ME 11.5 106 National Health Programs Standard A4 for Service Provision Standard E 23 for Clinical Processes 107 New born resuscitation ME E18.4 108 Newborn Care Standard E20 109 Non Value Activities ME G5.2 110 Nursing Care Standard E4 111 Nutritional Assessment ME 6.1 112 Obstetric Emergencies ME E 18.3 113 Operating Instructions ME D1.3 114 Operation Theatre ME Standard E 15 115 Outcome Area of Concern H 116 Outsourcing Standard D12 117 Patient Records Standard SE8 118 Patient Rights Area of Concern B 119 Patient Satisfaction Survey Standard G2 120 Personal Protection Standard C2	102	Low Birth weight	ME E20.3
105 Medico Legal Cases ME 11.5 106 National Health Programs Standard A4 for Service Provision Standard E 23 for Clinical Processes 107 New born resuscitation ME E18.4 108 Newborn Care Standard E20 109 Non Value Activities ME G5.2 110 Nursing Care Standard E4 111 Nutritional Assessment ME 6.1 112 Obstetric Emergencies ME E 18.3 113 Operating Instructions ME D1.3 114 Operation Theatre ME Standard E 15 115 Outcome Area of Concern H 116 Outsourcing Standard D12 117 Patient Records Standards E8 118 Patient Rights Area of Concern B 119 Patient Satisfaction Survey Standard G2 120 Personal Protection Standard C2	103	Maintenance	
National Health Programs Standard A4 for Service Provision Standard E 23 for Clinical Processes 107 New born resuscitation ME E18.4 108 Newborn Care Standard E20 109 Non Value Activities ME G5.2 110 Nursing Care Standard E4 111 Nutritional Assessment ME 6.1 112 Obstetric Emergencies ME E 18.3 113 Operating Instructions ME D1.3 114 Operation Theatre ME Standard E 15 115 Outcome Area of Concern H 116 Outsourcing Standard D12 117 Patient Records Standards E8 118 Patient Rights Area of Concern B 119 Patient Satisfaction Survey Standard G2 120 Personal Protection Standard C2 Standard C2	104	Medical Audit	ME G6.2
Standard E 23 for Clinical Processes 107 New born resuscitation ME E18.4 108 Newborn Care Standard E20 109 Non Value Activities ME G5.2 110 Nursing Care Standard E4 111 Nutritional Assessment ME 6.1 112 Obstetric Emergencies ME E 18.3 113 Operating Instructions ME D1.3 114 Operation Theatre ME Standard E 15 115 Outcome Area of Concern H 116 Outsourcing Standard D12 117 Patient Records Standards E8 118 Patient Rights Area of Concern B 119 Patient Satisfaction Survey Standard G2 120 Personal Protection Standard C2	105	Medico Legal Cases	ME 11.5
108 Newborn Care 109 Non Value Activities ME G5.2 110 Nursing Care Standard E4 111 Nutritional Assessment ME 6.1 112 Obstetric Emergencies ME E 18.3 113 Operating Instructions ME D1.3 114 Operation Theatre ME Standard E 15 115 Outcome Area of Concern H 116 Outsourcing Standard D12 117 Patient Records Standards E8 118 Patient Rights Area of Concern B 119 Patient Satisfaction Survey Standard G2 120 Personal Protection Standard C2	106	National Health Programs	
109 Non Value Activities ME G5.2 110 Nursing Care Standard E4 111 Nutritional Assessment ME 6.1 112 Obstetric Emergencies ME E 18.3 113 Operating Instructions ME D1.3 114 Operation Theatre ME Standard E 15 115 Outcome Area of Concern H 116 Outsourcing Standard D12 117 Patient Records Standards E8 118 Patient Rights Area of Concern B 119 Patient Satisfaction Survey Standard G2 120 Personal Protection Standard C2 Standard C2	107	New born resuscitation	ME E18.4
110 Nursing Care 111 Nutritional Assessment 112 Obstetric Emergencies 113 Operating Instructions 114 Operation Theatre 115 Outcome 116 Outsourcing 117 Patient Records 118 Patient Rights 119 Patient Satisfaction Survey 110 Operation Standard E 15 111 Standard E 15 112 Outcome 113 Outcome 114 Oneration Standard D12 115 Outcome 116 Outsourcing 117 Patient Records 118 Patient Rights 119 Patient Satisfaction Survey 110 Standard G2 121 Physical Safety 121 Physical Safety 131 Standard C2	108	Newborn Care	Standard E20
111 Nutritional Assessment ME 6.1 112 Obstetric Emergencies ME E 18.3 113 Operating Instructions ME D1.3 114 Operation Theatre ME Standard E 15 115 Outcome Area of Concern H 116 Outsourcing Standard D12 117 Patient Records Standards E8 118 Patient Rights Area of Concern B 119 Patient Satisfaction Survey Standard G2 120 Personal Protection Standard F3 121 Physical Safety Standard C2	109	Non Value Activities	ME G5.2
112 Obstetric Emergencies ME E 18.3 113 Operating Instructions ME D1.3 114 Operation Theatre ME Standard E 15 115 Outcome Area of Concern H 116 Outsourcing Standard D12 117 Patient Records Standards E8 118 Patient Rights Area of Concern B 119 Patient Satisfaction Survey Standard G2 120 Personal Protection Standard F3 121 Physical Safety Standard C2	110	Nursing Care	Standard E4
113 Operating Instructions ME D1.3 114 Operation Theatre ME Standard E 15 115 Outcome Area of Concern H 116 Outsourcing Standard D12 117 Patient Records Standards E8 118 Patient Rights Area of Concern B 119 Patient Satisfaction Survey Standard G2 120 Personal Protection Standard F3 121 Physical Safety Standard C2	111	Nutritional Assessment	ME 6.1
114 Operation Theatre ME Standard E 15 115 Outcome Area of Concern H 116 Outsourcing Standard D12 117 Patient Records Standards E8 118 Patient Rights Area of Concern B 119 Patient Satisfaction Survey Standard G2 120 Personal Protection Standard F3 121 Physical Safety Standard C2	112	Obstetric Emergencies	ME E 18.3
115 Outcome Area of Concern H 116 Outsourcing Standard D12 117 Patient Records Standards E8 118 Patient Rights Area of Concern B 119 Patient Satisfaction Survey Standard G2 120 Personal Protection Standard F3 121 Physical Safety Standard C2	113	Operating Instructions	ME D1.3
116 Outsourcing Standard D12 117 Patient Records Standards E8 118 Patient Rights Area of Concern B 119 Patient Satisfaction Survey Standard G2 120 Personal Protection Standard F3 121 Physical Safety Standard C2	114	Operation Theatre	ME Standard E 15
117 Patient Records Standards E8 118 Patient Rights Area of Concern B 119 Patient Satisfaction Survey Standard G2 120 Personal Protection Standard F3 121 Physical Safety Standard C2	115	Outcome	Area of Concern H
118Patient RightsArea of Concern B119Patient Satisfaction SurveyStandard G2120Personal ProtectionStandard F3121Physical SafetyStandard C2	116	Outsourcing	Standard D12
119 Patient Satisfaction Survey Standard G2 120 Personal Protection Standard F3 121 Physical Safety Standard C2	117	Patient Records	Standards E8
120 Personal Protection Standard F3 121 Physical Safety Standard C2	118	Patient Rights	Area of Concern B
121 Physical Safety Standard C2	119	Patient Satisfaction Survey	Standard G2
	120	Personal Protection	Standard F3
122 Post Mortem ME E 16.4	121	Physical Safety	Standard C2
	122	Post Mortem	ME E 16.4
123 Post Partum Care ME E 19.1	123	Post Partum Care	ME E 19.1
124 Post Partum Counselling ME E 19.3	124	Post Partum Counselling	ME E 19.3
125 Power Backup ME 5.2	125	Power Backup	ME 5.2
126 Pre Anaesthetic Check up ME 14.1	126	Pre Anaesthetic Check up	ME 14.1
127 Prescription Audit ME G6.2	127	Prescription Audit	ME G6.2
128 Prescription Practices Standard E6	128	Prescription Practices	Standard E6

129 Privacy ME B3.1 130 Process Mapping Standard G5 131 Productivity Standard H1 132 Quality Assurance Standard G 3 133 Quality Improvement Standard G6 134 Quality Management System Area of Concern G 135 Quality Objectives ME G 7.2 136 Quality Policy ME G 7.1 137 Quality Tools Standard G 8 139 Rational Use of Drugs ME E6.2 140 Referral ME E 3.2 141 Registers ME 8.6 142 Registration ME E1.1 143 Resuscitation Equipments ME C6.4 144 RMNCHA Standard A2 for Service provision Standard E17 to E22 for Clinical Processes 145 Rogi Kalyan Samiti ME 8.1 146 Roles & Responsibilities Standard D11 147 RSBY ME B5.6 148 Security ME D3.4 & 3.5 149 Seismic Safety ME 2.1 150 Service Provision Area of Concern A 151 Service Quality Indicators Standards H4 152 Sever Acute Malnutrition ME E 20.6 153 Sharp Management ME F 6.2 154 Space ME C1.1 for adequacy of space 155 Space ME C1.1 for adequacy of space 156 Space ME C1.1 for adequacy of space 157 Spacing Method ME E7.2		S. No Key word Refere	nce in Quality Measurement System
131 Productivity Standard H1 132 Quality Assurance Standard G 3 133 Quality Improvement Standard G6 134 Quality Management System Area of Concern G 135 Quality Objectives ME G 7.2 136 Quality Policy ME G 7.1 137 Quality Team ME G1.1 138 Quality Tools Standard G 8 139 Rational Use of Drugs ME E6.2 140 Referral ME E 3.2 141 Registers ME 8.6 142 Registration ME E1.1 143 Resuscitation Equipments ME C6.4 144 RMNCHA Standard A2 for Service provision Standard E17 to E22 for Clinical Processes Standard E17 to E22 for Clinical Processes 145 Rogi Kalyan Samiti ME 8.1 146 Roles & Responsibilities Standard D11 147 RSBY ME B5.6 148 Security ME D3.4 & 3.5 149 Seismic Safety ME 2.1<	129	Privacy	ME B3.1
132 Quality Assurance Standard G 3 133 Quality Improvement Standard G6 134 Quality Management System Area of Concern G 135 Quality Objectives ME G 7.2 136 Quality Policy ME G 7.1 137 Quality Team ME G1.1 138 Quality Tools Standard G 8 139 Rational Use of Drugs ME E 6.2 140 Referral ME E 3.2 141 Registers ME 8.6 142 Registration ME E1.1 143 Resuscitation Equipments ME C6.4 144 RMNCHA Standard A2 for Service provision Standard E17 to E22 for Clinical Processes 145 Rogi Kalyan Samiti ME 8.1 146 Roles & Responsibilities Standard D11 147 RSBY ME B5.6 148 Security ME D3.4 & 3.5 149 Seismic Safety ME 2.1 150 Service Provision Area of Concern A 151 Service Quality Indicators Standards H4 152 Sever Acute Malnutrition ME E 20.6 153 Sharp Management ME C4.7 156 Space ME C1.1 for adequacy of space 157 Spacing Method ME E21.1 158 Standard Operating Procedures Standard G4 159 Standard Operating Procedures Standard G4 150 Standard Operating Procedures Standard G4 150 Standard Operating Procedures Standard G4 150 Standard Operating Procedures Standard Operating Proc	130	Process Mapping	Standard G5
133 Quality Improvement 134 Quality Management System 135 Quality Objectives 136 Quality Policy 137 Quality Folicy 138 Quality Tools 139 Rational Use of Drugs 139 Referral 140 Registers 141 Registers 142 Registers 143 Resuscitation Equipments 144 RMNCHA 145 Roles & Responsibilities 146 Roles & Responsibilities 147 RSBY 148 Security 149 Seismic Safety 140 Service Quality Indicators 151 Service Quality Indicators 152 Space 153 Space 154 Space 155 Skills 155 Skills 156 Standard Ge 167 Tables 175 ME G21 176 C11 for adequacy of space 177 Standard G4 176 Standard G4 176 Standard G4 176 Standard G4 177 Space 178 Space 178 Standard G4 179 Space 179 Spacing Method 170 ME E2.1 170 Space 170 ME C1.1 for adequacy of space 170 Spacing Method 170 ME E2.1 170 Standard G4 179 Standard Operating Procedures 170 Standard G4 179 Standard Operating Procedures 170 Standard G4 170 Standard Operating Procedures 171 Standard Operating Procedures 172 Standard Operating Procedures 173 Standard Operating Procedures 174 Standard Operating Procedures 175 Standard Operating Procedures 175 Standard Operating Procedures 177 Standard Operating Procedures 178 Standard Operating Procedures 179 Standard Operating Procedures 170 Standard Operating Procedures 179 Standard Operating Procedures 170 Standard Operating Procedures 170 Standard Operating Procedures 170 Standard Operating Procedures 170 Standard Operating Procedures 171 Standard Operating Procedures 172 Standard Operating Procedures 173 Standard Operating Procedures 174 Standard Operating Procedures 175 Standard Operating Procedures 177 Standard Operating	131	Productivity	Standard H1
134 Quality Management System Area of Concern G 135 Quality Objectives ME G 7.2 136 Quality Policy ME G 7.1 137 Quality Team ME G1.1 138 Quality Tools Standard G 8 139 Rational Use of Drugs ME E6.2 140 Referral ME E 3.2 141 Registers ME 8.6 142 Registers ME 8.6 143 Resuscitation Equipments ME C6.4 144 RMNCHA Standard A2 for Service provision Standard E17 to E22 for Clinical Processes 145 Rogi Kalyan Samiti ME 8.1 146 Roles & Responsibilities Standard D11 147 RSBY ME B5.6 148 Security ME D3.4 & 3.5 149 Seismic Safety ME 2.1 150 Service Provision Area of Concern A 151 Service Quality Indicators Standards H4 152 Sever Acute Malnutrition ME E 20.6 153 Sharp Management ME F 6.2 154 Signage's ME B1.1 155 Skills ME C4.7 156 Space ME C1.1 for adequacy of space 157 Spacing Method ME E21.1 158 Standard Operating Procedures Standard G4 159 Statutory Requirements	132	Quality Assurance	Standard G 3
135 Quality Objectives ME G 7.2 136 Quality Policy ME G 7.1 137 Quality Team ME G1.1 138 Quality Tools Standard G 8 139 Rational Use of Drugs ME E 6.2 140 Referral ME E 3.2 141 Registers ME 8.6 142 Registration ME E1.1 143 Resuscitation Equipments ME C6.4 144 RMNCHA Standard A2 for Service provision Standard A2 for Service Provision Standard D11 145 Rogis Kalyan Samiti ME 8.1 146 Roles & Responsibilities Standard D11 147 RSBY ME B5.6 148 Security ME D3.4 & 3.5 149 Seismic Safety ME 2.1 150 Service Provision Area of Concern A 151 Service Quality Indicators Standards H4 152 Sever Acute Malnutrition ME E 20.6 153 Sharp Management ME F 6.2 154 Signage's ME B1.1 155 Skills ME C4.7 156 Space ME C1.1 for adequacy of space 157 Spacing Method ME E21.1 158 Standard Operating Procedures Standard G4 159 Standard G4 150 Standard G4 150 Standard G4 150 Standard G4 150 Standard G4	133	Quality Improvement	Standard G6
136 Quality Policy ME G 7.1 137 Quality Team ME G1.1 138 Quality Tools Standard G 8 139 Rational Use of Drugs ME E 6.2 140 Referral ME E 3.2 141 Registers ME 8.6 142 Registration ME E1.1 143 Resuscitation Equipments ME C6.4 144 RMNCHA Standard A2 for Service provision Standard E17 to E22 for Clinical Processes 145 Rogi Kalyan Samiti ME 8.1 146 Roles & Responsibilities Standard D11 147 RSBY ME B5.6 148 Security ME D3.4 & 3.5 149 Seismic Safety ME 2.1 150 Service Provision Area of Concern A 151 Service Quality Indicators Standards H4 152 Sever Acute Malnutrition ME E 20.6 153 Sharp Management ME F 6.2 154 Signage's ME B1.1 155 Skills ME C4.7 156 Space ME C1.1 for adequacy of space 157 Spacing Method ME E21.1 158 Standard Operating Procedures Standard G4 159 Standard Operating Procedures 150 Standard G4 150 Standard G4 150 Standard G4	134	Quality Management System	Area of Concern G
137 Quality Team ME G1.1 138 Quality Tools Standard G 8 139 Rational Use of Drugs ME E6.2 140 Referral ME E 3.2 141 Registers ME 8.6 142 Registration ME E1.1 143 Resuscitation Equipments ME C6.4 144 RMNCHA Standard A2 for Service provision Standard E17 to E22 for Clinical Processes 145 Rogi Kalyan Samiti ME 8.1 146 Roles & Responsibilities Standard D11 147 RSBY ME B5.6 148 Security ME D3.4 & 3.5 149 Seismic Safety ME 2.1 150 Service Provision Area of Concern A 151 Service Quality Indicators Standards H4 152 Sever Acute Malnutrition ME E 20.6 153 Sharp Management ME F 6.2 154 Signage's ME B1.1 155 Skills ME C4.7 156 Space ME C1.1 for adequacy of space 157 Spacing Method ME E21.1 158 Standard Operating Procedures Standard G4 159 Statutory Requirements Standard 10	135	Quality Objectives	ME G 7.2
138 Quality Tools 139 Rational Use of Drugs ME E6.2 ME E3.2 ME 8.6 ME E3.2 ME 8.6 ME E3.2 ME 8.6 ME E5.1 ME C6.4 RAMNCHA Standard A2 for Service provision Standard E17 to E22 for Clinical Processes ME 8.1 ME Roles & Responsibilities Standard D11 ME B5.6 ME B5.6 Security ME D3.4 & 3.5 Seismic Safety ME D3.4 & 3.5 Service Provision Area of Concern A Service Quality Indicators Standards H4 Sever Acute Malnutrition ME E 20.6 Sharp Management ME C4.7 Space ME C1.1 for adequacy of space ME E2.1 Standard Operating Procedures Standard G4 Standard 10	136	Quality Policy	ME G 7.1
139Rational Use of DrugsME E6.2140ReferralME E 3.2141RegistersME 8.6142RegistrationME E1.1143Resuscitation EquipmentsME C6.4144RMNCHAStandard A2 for Service provision Standard E17 to E22 for Clinical Processes145Rogi Kalyan SamitiME 8.1146Roles & ResponsibilitiesStandard D11147RSBYME B5.6148SecurityME D3.4 & 3.5149Seismic SafetyME 2.1150Service ProvisionArea of Concern A151Service Quality IndicatorsStandards H4152Sever Acute MalnutritionME E 20.6153Sharp ManagementME F 6.2154Signage'sME B1.1155SkillsME C4.7156SpaceME C1.1 for adequacy of space157Spacing MethodME E21.1158Standard Operating ProceduresStandard G4159Statutory RequirementsStandard 10	137	Quality Team	ME G1.1
Referral ME E 3.2 141 Registers ME 8.6 142 Registration ME E1.1 143 Resuscitation Equipments ME C6.4 144 RMNCHA Standard A2 for Service provision Standard E17 to E22 for Clinical Processes 145 Rogi Kalyan Samiti ME 8.1 146 Roles & Responsibilities Standard D11 147 RSBY ME B5.6 148 Security ME D3.4 & 3.5 149 Seismic Safety ME 2.1 150 Service Provision Area of Concern A 151 Service Quality Indicators Standards H4 152 Sever Acute Malnutrition ME E 20.6 153 Sharp Management ME F 6.2 154 Signage's ME B1.1 155 Skills ME C4.7 156 Space ME C1.1 for adequacy of space 157 Spacing Method ME E21.1 158 Standard Operating Procedures Standard G4 159 Statutory Requirements Standard 10	138	Quality Tools	Standard G 8
141RegistersME 8.6142RegistrationME E1.1143Resuscitation EquipmentsME C6.4144RMNCHAStandard A2 for Service provision Standard E17 to E22 for Clinical Processes145Rogi Kalyan SamitiME 8.1146Roles & ResponsibilitiesStandard D11147RSBYME B5.6148SecurityME D3.4 & 3.5149Seismic SafetyME 2.1150Service ProvisionArea of Concern A151Service Quality IndicatorsStandards H4152Sever Acute MalnutritionME E 20.6153Sharp ManagementME F 6.2154Signage'sME B1.1155SkillsME C4.7156SpaceME C1.1 for adequacy of space157Spacing MethodME E21.1158Standard Operating ProceduresStandard G4159Statutory RequirementsStandard 10	139	Rational Use of Drugs	ME E6.2
142 Registration ME E1.1 143 Resuscitation Equipments ME C6.4 144 RMNCHA Standard A2 for Service provision Standard E17 to E22 for Clinical Processes 145 Rogi Kalyan Samiti ME 8.1 146 Roles & Responsibilities Standard D11 147 RSBY ME B5.6 148 Security ME D3.4 & 3.5 149 Seismic Safety ME 2.1 150 Service Provision Area of Concern A 151 Service Quality Indicators Standards H4 152 Sever Acute Malnutrition ME E 20.6 153 Sharp Management ME F 6.2 154 Signage's ME B1.1 155 Skills ME C4.7 156 Space ME C1.1 for adequacy of space 157 Spacing Method ME E21.1 158 Standard Operating Procedures Standard G4 159 Standard T0	140	Referral	ME E 3.2
Resuscitation Equipments ME C6.4 RMNCHA Standard A2 for Service provision Standard E17 to E22 for Clinical Processes ME 8.1 Rogi Kalyan Samiti ME 8.1 ME 8.1 Roles & Responsibilities Standard D11 ME B5.6 ME B5.6 Security ME D3.4 & 3.5 ME 2.1 Service Provision Area of Concern A Service Quality Indicators Standards H4 Sever Acute Malnutrition ME E 20.6 Sharp Management ME F 6.2 ME B1.1 Skills ME C4.7 Space ME C1.1 for adequacy of space Standard G4 Standard G4 Standard G4 Standard 10	141	Registers	ME 8.6
RMNCHA Standard A2 for Service provision Standard E17 to E22 for Clinical Processes ME 8.1 ME 8.1 Rogi Kalyan Samiti ME 8.1 ME 8.1 ME B5.6 ME D3.4 & 3.5 ME D3.4 & 3.5 Security ME D3.4 & 3.5 Service Provision Area of Concern A Service Quality Indicators Standards H4 Sever Acute Malnutrition ME E 20.6 Sharp Management ME F 6.2 Skills ME C4.7 Space ME C1.1 for adequacy of space Standard G4 Standard G4 Standard G4 Standard 10	142	Registration	ME E1.1
Standard E17 to E22 for Clinical Processes 145 Rogi Kalyan Samiti ME 8.1 146 Roles & Responsibilities Standard D11 147 RSBY ME B5.6 148 Security ME D3.4 & 3.5 149 Seismic Safety ME 2.1 150 Service Provision Area of Concern A 151 Service Quality Indicators Standards H4 152 Sever Acute Malnutrition ME E 20.6 153 Sharp Management ME F 6.2 154 Signage's ME B1.1 155 Skills ME C4.7 156 Space ME C1.1 for adequacy of space 157 Spacing Method ME E21.1 158 Standard Operating Procedures Standard G4 159 Statutory Requirements Standard 10	143	Resuscitation Equipments	ME C6.4
146 Roles & Responsibilities Standard D11 147 RSBY ME B5.6 148 Security ME D3.4 & 3.5 149 Seismic Safety ME 2.1 150 Service Provision Area of Concern A 151 Service Quality Indicators Standards H4 152 Sever Acute Malnutrition ME E 20.6 153 Sharp Management ME F 6.2 154 Signage's ME B1.1 155 Skills ME C4.7 156 Space ME C1.1 for adequacy of space 157 Spacing Method ME E21.1 158 Standard Operating Procedures Standard G4 159 Statutory Requirements Standard 10	144	RMNCHA	
147 RSBY ME B5.6 148 Security ME D3.4 & 3.5 149 Seismic Safety ME 2.1 150 Service Provision Area of Concern A 151 Service Quality Indicators Standards H4 152 Sever Acute Malnutrition ME E 20.6 153 Sharp Management ME F 6.2 154 Signage's ME B1.1 155 Skills ME C4.7 156 Space ME C1.1 for adequacy of space 157 Spacing Method ME E21.1 158 Standard Operating Procedures Standard G4 159 Statutory Requirements Standard 10	145	Rogi Kalyan Samiti	ME 8.1
148 Security ME D3.4 & 3.5 149 Seismic Safety ME 2.1 150 Service Provision Area of Concern A 151 Service Quality Indicators Standards H4 152 Sever Acute Malnutrition ME E 20.6 153 Sharp Management ME F 6.2 154 Signage's ME B1.1 155 Skills ME C4.7 156 Space ME C1.1 for adequacy of space 157 Spacing Method ME E21.1 158 Standard Operating Procedures Standard G4 159 Statutory Requirements Standard 10	146	Roles & Responsibilities	Standard D11
149 Seismic Safety 150 Service Provision 151 Service Quality Indicators 152 Sever Acute Malnutrition 153 Sharp Management 154 Signage's 155 Skills 156 Space 157 Spacing Method 158 Standard Operating Procedures 159 Statutory Requirements ME 2.1 Area of Concern A ME E 20.6 ME C 2.1 ME B 1.1 ME C 4.7 ME C 1.1 for adequacy of space Standard G 4 Standard G 4 Standard 10	147	RSBY	ME B5.6
150 Service Provision Area of Concern A 151 Service Quality Indicators Standards H4 152 Sever Acute Malnutrition ME E 20.6 153 Sharp Management ME F 6.2 154 Signage's ME B1.1 155 Skills ME C4.7 156 Space ME C1.1 for adequacy of space 157 Spacing Method ME E21.1 158 Standard Operating Procedures Standard G4 159 Statutory Requirements Standard 10	148	Security	ME D3.4 & 3.5
Standards H4 152 Sever Acute Malnutrition ME E 20.6 153 Sharp Management ME F 6.2 154 Signage's ME B1.1 155 Skills ME C4.7 156 Space ME C1.1 for adequacy of space 157 Spacing Method ME E21.1 158 Standard Operating Procedures Standard G4 159 Statutory Requirements Standard 10	149	Seismic Safety	ME 2.1
152 Sever Acute Malnutrition ME E 20.6 153 Sharp Management ME F 6.2 154 Signage's ME B1.1 155 Skills ME C4.7 156 Space ME C1.1 for adequacy of space 157 Spacing Method ME E21.1 158 Standard Operating Procedures Standard G4 159 Statutory Requirements Standard 10	150	Service Provision	Area of Concern A
153 Sharp Management ME F 6.2 154 Signage's ME B1.1 155 Skills ME C4.7 156 Space ME C1.1 for adequacy of space 157 Spacing Method ME E21.1 158 Standard Operating Procedures Standard G4 159 Statutory Requirements Standard 10	151	Service Quality Indicators	Standards H4
154 Signage's ME B1.1 155 Skills ME C4.7 156 Space ME C1.1 for adequacy of space 157 Spacing Method ME E21.1 158 Standard Operating Procedures Standard G4 159 Statutory Requirements Standard 10	152	Sever Acute Malnutrition	ME E 20.6
155 Skills ME C4.7 156 Space ME C1.1 for adequacy of space 157 Spacing Method ME E21.1 158 Standard Operating Procedures Standard G4 159 Statutory Requirements Standard 10	153	Sharp Management	ME F 6.2
156 Space ME C1.1 for adequacy of space 157 Spacing Method ME E21.1 158 Standard Operating Procedures Standard G4 159 Statutory Requirements Standard 10	154	Signage's	ME B1.1
157 Spacing Method ME E21.1 158 Standard Operating Procedures Standard G4 159 Statutory Requirements Standard 10	155	Skills	ME C4.7
158 Standard Operating Procedures Standard G4 159 Statutory Requirements Standard 10	156	Space	ME C1.1 for adequacy of space
159 Statutory Requirements Standard 10	157	Spacing Method	ME E21.1
	158	Standard Operating Procedures	Standard G4
160 Sterilization ME F4.2	159	Statutory Requirements	Standard 10
	160	Sterilization	ME F4.2

S. No Key word Reference in Quality Measurement System						
161	Storage	ME D 2.3 for Storage of drugs ME D2.7 for Storage of Narcotic & Psychotropic Drugs ME 8.7 for storage of medical records				
162	Support Services	Standard A5 for Service Provision Area of Concern C for Support Processes				
163	Surgical Services	Standard 14				
164	Training	ME C4.6				
165	Transfer	ME E3.1 for interdepartmental transfer				
166	Transfusion	ME E 13.9 & E13.10				
167	Transparency & Accountability	Standard D8				
168	Triage	ME 11.1				
169	Utilization	Standard H1				
170	Vulnerable	ME 2.5 for Affirmative action for Vulnerable sections ME E 5.1 for Care of Vulnerable Patients				
171	Waiting Time	ME H4.1				
172	Water Supply	ME 5.1				
173	Work Environment	Standard D3				
174	Work Instructions	ME G 4.4				



National Health Mission Ministry of Health and Family Welfare Government of India

